Country overall progress for implementing the Malabo Declaration for Agriculture transformation in Africa

be on track for imp	lementing the CAADP	which is the minimum s Malabo Declaration, cou ntries whose score appe	Intries whose score	Algeria <u>n.a</u>	Angola 4.77 ↑ 127 %	Benin 5.76 ↑ 34 %	Botswana 3.35 + -24 %
		ruary 2020 AU Assemb y the country between	-	Burkina Faso	Burundi	Cabo Verde	Cameroon
second (2019) bienni		y the country between		5.31 * 26 %	5.82 * 24 %	4.82 ★ 5 %	4.21 100 %
Central African Rep.	Chad	Comoros	Congo	Côte d'Ivoire	Djibouti	DR Congo	Egypt
4.41 * 84 %	3.89 * 77 %	<u>n.a</u>	3.46 1 24 %	4.79 * 37 %	2.82 +-12 %	3.33 ↑ 138 %	<u>n.a</u>
Equatorial Guinea	Eritrea	Eswatini	Ethiopia	Gabon	Gambia	Ghana	Guinea
2.46 * -32 %	3.89	4.19 ★ 5 %	5.31 ↑ 0 %	4.00 * 38 %	4.95 * 60 %	6.67 ↑ 71 %	4.43 • 34 %
Guinea-Bissau	Kenya	Lesotho	Liberia	Libya	Madagascar	Malawi	Mali
2.49	4.88 • 2 %	3.26 + -12 %	3.05 ↑ 239 %	<u>n.a</u>	4.92 ★ 59 %	4.81 → -2 %	6.82 • 22 %
Mauritania	Mauritius	Morocco	Mozambique	Namibia	Niger	Nigeria	Rep. A. Saharawi
5.37 1 2%	5.95 1 9 %	6.96 1 27 %	4.06 • -1 %	3.38 + -18 %	4.11 1 7 %	5.18 • 52 %	<u>n.a</u>
Rwanda	São Tome & Príncipe	Senegal	Seychelles	Sierra Leone	Somalia	South Africa	South Sudan
7.24 1 9 %	<u>n.a</u>	5.18 * 36 %	4.53 1 3 %	5.34 * 256 %	0.55	2.88 + -30 %	2.89
Sudan	Tanzania	Тодо	Tunisia	Uganda	Zambia	Zimbabwe	2019 Benchmark
3.33 ↑ 75 %	5.08 • 64 %	5.14 * 5 %	6.20 ★ 265 %	5.68 • 29 %	5.11 • 42 %	4.58 * 43 %	6.66

Algeria	scores	n.a	/10 and is	Not on track	in in	nple	menting the N	1alabo Declar	ation on Ag	ricult	ture transformation in Africa	1		
	scores				[201	9 Country Sco Malabo (2. Item Commitment to CAADP Process Investment Finance in Agriculture	precard for in	try Name (T) (T) g T-Progress	g Mala	abo Declaration Algeria Commitments	ategories (C) C-score out of 10		C-Progress
	TI forti					6	Resilience to Climate Variability Mutual Accountability for Actions and Results	verall Country Sc The 2019 Benchma			Overall Pro	L	Not on tra	ıck

Angola

scores 4.77

/10 and is Not on track

in implementing the Malabo Declaration on Agriculture transformation in Africa

2019 Country Scorecard for implementing Malabo Declaration



	Malaha	Commitmon	to Aroos (T)			Commitments Categories (C)					
Malabo Commitments Areas (T)											
Vo.	ltem	T-score out of 10	Minimum for 2019	T-Progress	No.	Item	C-score out of 10	Minimum for 2019	C-Progress		
					PC 1.1	Country CAADP Process	8.57	<u>10.00</u>	Not on track		
1	Commitment to CAADP Process	8.18	<u>10.00</u>	Not on track	PC 1.2	CAADP based Cooperation, Partnership & Alliance	9.75	<u>10.00</u>	Not on track		
	000011100000				PC 1.3	CAADP based Policy & Institutional Review/ Setting/ Support	6.22	<u>10.00</u>	Not on track		
					PC 2.1	Public Expenditures to Agriculture	6.08	<u>10.00</u>	Not on track		
2	Investment Finance	3.23	10.00	Not on track	PC 2.2	Domestic Private Sector Investment in Agriculture	-	2	0.0		
-	in Agriculture	5.25	<u>10.00</u>	Not on track	PC 2.3	Foreign Private Sector Investment in Agriculture	-	1	0.0		
					PC 2.4	Access to finance	0.38	<u>10.00</u>	Not on track		
					PC 3.1	Access to Agriculture inputs and technologies	5.17	<u>8.25</u>	Not on track		
					PC 3.2	Agricultural Productivity	0.57	<u>3.00</u>	Not on track		
3	Ending Hunger	3.13	<u>5.04</u>	Not on track	PC 3.3	Post-Harvest Loss	7.21	<u>3.00</u>	On track		
					PC 3.4	Social Protection	0.00	<u>10.00</u>	Not on track		
					PC 3.5	Food security and Nutrition	2.01	<u>3.00</u>	Not on track		
					PC 3.6	Food Safety	3.83	<u>3.00</u>	On track		
		0.75		Not on track	PC 4.1	Agricultural GDP and Poverty Reduction	2.50	<u>4.75</u>	Not on track		
4	Eradicating Poverty through Agriculture		<u>3.94</u>		Not on track	Not on track	Not on track	PC 4.2	Inclusive PPPs for commodity value chains	0.00	<u>3.00</u>
	through Agriculture				PC 4.3	Youth job in agriculture	0.00	<u>3.00</u>	Not on track		
					PC 4.4	Women participation in Agri-business	0.50	<u>5.00</u>	Not on track		
5	Intra-African Trade in Agriculture Commodities and	5.35	<u>3.00</u>	On track	PC 5.1	Intra-African Trade in agriculture commodities and services	2.87	<u>3.00</u>	Not on track		
	services				PC 5.2	Intra-African Trade Policies and institutional conditions	7.84	<u>3.00</u>	On track		
6	Resilience to Climate	6.72	<u>7.00</u>	Not on track	PC 6.1	Resilience to climate related risks	6.46	<u>4.00</u>	On track		
-	Variability	0.72			PC 6.2	Investment in resilience building	6.97	<u>10.00</u>	Not on track		
	Mutual				PC 7.1	Country capacity for evidence based planning, impl. and M&E	3.63	<u>3.00</u>	On track		
7	Accountability for Actions and Results	6.00	<u>7.67</u>	Not on track	PC 7.2	Peer Review and Mutual Accountability	5.00	<u>10.00</u>	Not on track		
					PC 7.3	Biennial Agriculture Review Process	9.39	<u>10.00</u>	Not on track		
	0	verall Cou	ntry Score	4.7	7	Overall Progress	Г	Not on tra	ack		

Benin

scores

5.76

/10 and is Not on track




Country Name						Benin						
	Malabo	Commitmen	ts Areas (T)			Commitments Categories (C)						
ю.	ltem	T-score out of 10	Minimum for 2019	T-Progress	No.	Item	C-score out of 10	Minimum for 2019	C-Progress			
					PC 1.1	Country CAADP Process	10.00	<u>10.00</u>	On track			
1	Commitment to CAADP Process	9.84	<u>10.00</u>	Not on track	PC 1.2	CAADP based Cooperation, Partnership & Alliance	10.00	<u>10.00</u>	On track			
	CAADF FIOLESS				PC 1.3	CAADP based Policy & Institutional Review/ Setting/ Support	9.52	<u>10.00</u>	Not on track			
					PC 2.1	Public Expenditures to Agriculture	7.38	<u>10.00</u>	Not on track			
2	Investment Finance	7.29	<u>10.00</u>	Not on track	PC 2.2	Domestic Private Sector Investment in Agriculture	-	-	0.0			
	in Agriculture	1.25	10.00	NOT ON TRACK	PC 2.3	Foreign Private Sector Investment in Agriculture	-	1	0.0			
					PC 2.4	Access to finance	7.20	<u>10.00</u>	Not on track			
					PC 3.1	Access to Agriculture inputs and technologies	3.37	<u>8.25</u>	Not on track			
				Not on track	PC 3.2	Agricultural Productivity	0.58	<u>3.00</u>	Not on track			
	Ending Hunger	2.51	<u>5.04</u>		PC 3.3	Post-Harvest Loss	5.51	<u>3.00</u>	On track			
3 Ending Hunger				PC 3.4	Social Protection	0.64	<u>10.00</u>	Not on track				
					PC 3.5	Food security and Nutrition	2.05	<u>3.00</u>	Not on track			
					PC 3.6	Food Safety	2.92	<u>3.00</u>	Not on track			
					PC 4.1	Agricultural GDP and Poverty Reduction	4.69	<u>4.75</u>	Not on track			
	Eradicating Poverty	4.14	<u>3.94</u>	On track	PC 4.2	Inclusive PPPs for commodity value chains	0.00	<u>3.00</u>	Not on track			
	through Agriculture			on track	PC 4.3	Youth job in agriculture	6.63	<u>3.00</u>	On track			
					PC 4.4	Women participation in Agri-business	5.23	<u>5.00</u>	On track			
	Intra-African Trade in Agriculture Commodities and	5.23	<u>3.00</u>	On track	PC 5.1	Intra-African Trade in agriculture commodities and services	3.60	<u>3.00</u>	On track			
	services				PC 5.2	Intra-African Trade Policies and institutional conditions	6.87	<u>3.00</u>	On track			
	Resilience to Climate	4.68	<u>7.00</u>	Not on track	PC 6.1	Resilience to climate related risks	2.65	<u>4.00</u>	Not on track			
	Variability				PC 6.2	Investment in resilience building	6.71	<u>10.00</u>	Not on track			
	Mutual				PC 7.1	Country capacity for evidence based planning, impl. and M&E	0.00	<u>3.00</u>	Not on track			
	Accountability for Actions and Results	6.62	<u>7.67</u>	Not on track	PC 7.2	Peer Review and Mutual Accountability	10.00	<u>10.00</u>	On track			
					PC 7.3	Biennial Agriculture Review Process	9.87	<u>10.00</u>	Not on track			
-	0	verall Cou	ntry Score			Overall Progress	Ľ	Not on tro	ack			
		The 2019 Benchmark is 6.66 which is the minimum overall SCORE for a country to be on track in 2019.										

Botswana

3.35 /10 and is

scores

Not on track

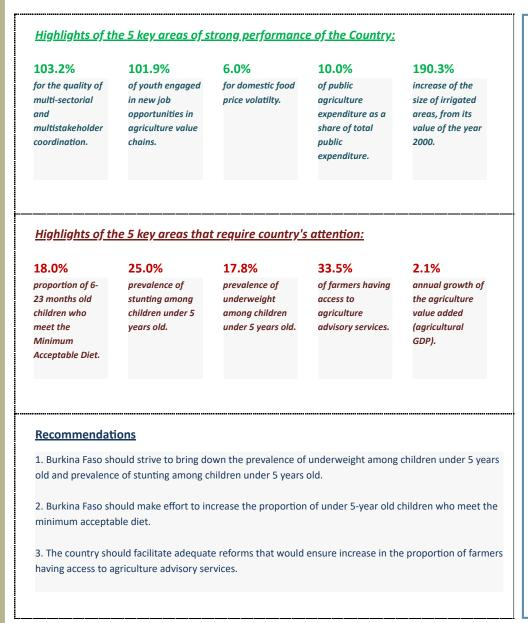


_			Country N	ame		Botswana							
	Malabo	Commitmer	its Areas (T)			Commitments Categories (C)							
Vo.	ltem	T-score out of 10	Minimum for 2019	T-Progress	No.	Item	C-score out of 10	Minimum for 2019	C-Progress				
					PC 1.1	Country CAADP Process	2.86	<u>10.00</u>	Not on track				
1	Commitment to	5.92	<u>10.00</u>	Not on track	PC 1.2	CAADP based Cooperation, Partnership & Alliance	9.13	<u>10.00</u>	Not on track				
	CAADP Process				PC 1.3	CAADP based Policy & Institutional Review/ Setting/ Support	5.79	<u>10.00</u>	Not on track				
					PC 2.1	Public Expenditures to Agriculture	7.53	<u>10.00</u>	Not on track				
2	Investment Finance	2.70	10.00		PC 2.2	Domestic Private Sector Investment in Agriculture	-	2	0.0				
2	in Agriculture	3.76	<u>10.00</u>	Not on track	PC 2.3	Foreign Private Sector Investment in Agriculture	-	1	0.0				
					PC 2.4	Access to finance	0.00	<u>10.00</u>	Not on track				
					PC 3.1	Access to Agriculture inputs and technologies	4.51	<u>8.25</u>	Not on track				
					PC 3.2	Agricultural Productivity	3.23	<u>3.00</u>	On track				
3	Ending Hunger	3.40	5.04	Not on track	PC 3.3	Post-Harvest Loss	0.00	<u>3.00</u>	Not on track				
,		3.40	3.04	NOT ON TRACK	PC 3.4	Social Protection	10.00	<u>10.00</u>	On track				
					PC 3.5	Food security and Nutrition	0.00	<u>3.00</u>	Not on track				
					PC 3.6	Food Safety	2.63	<u>3.00</u>	Not on track				
					PC 4.1	Agricultural GDP and Poverty Reduction	0.83	<u>4.75</u>	Not on track				
4	Eradicating Poverty	0.21	<u>3.94</u>	Not on track	PC 4.2	Inclusive PPPs for commodity value chains	0.00	<u>3.00</u>	Not on track				
•	through Agriculture	0.21	212.1	not on theth	PC 4.3	Youth job in agriculture	0.00	<u>3.00</u>	Not on track				
					PC 4.4	Women participation in Agri-business	0.00	<u>5.00</u>	Not on track				
5	Intra-African Trade in Agriculture Commodities and	0.65	<u>3.00</u>	Not on track	PC 5.1	Intra-African Trade in agriculture commodities and services	0.00	<u>3.00</u>	Not on track				
	services				PC 5.2	Intra-African Trade Policies and institutional conditions	1.29	<u>3.00</u>	Not on track				
6	Resilience to Climate	3.33	7.00	Not on track	PC 6.1	Resilience to climate related risks	0.00	<u>4.00</u>	Not on track				
	Variability	0.00			PC 6.2	Investment in resilience building	6.67	<u>10.00</u>	Not on track				
	Mutual				PC 7.1	Country capacity for evidence based planning, impl. and M&E	0.00	<u>3.00</u>	Not on track				
7	Accountability for Actions and Results	6.16	<u>7.67</u>	Not on track	PC 7.2	Peer Review and Mutual Accountability	9.17	<u>10.00</u>	Not on track				
					PC 7.3	Biennial Agriculture Review Process	9.32	<u>10.00</u>	Not on track				
	0	verall Cou The 2019 E	ntry Score			Overall Progress Not on track							

Burkina Faso

scores 5.31

/10 and is Not on track




	2019 Country	Scorecard for	implementing	Malabo Declaration
--	--------------	---------------	--------------	--------------------

		C	ountry Nai	ne		Burkina Faso						
	Malabo	Commitmen	nts Areas (T)			Commitments Categories (C)						
Io.	Item	T-score out of 10	Minimum for 2019	T-Progress	No.	Item	C-score out of 10	Minimum for 2019	C-Progress			
					PC 1.1	Country CAADP Process	8.57	<u>10.00</u>	Not on track			
1	Commitment to CAADP Process	9.19	<u>10.00</u>	Not on track	PC 1.2	CAADP based Cooperation, Partnership & Alliance	10.00	<u>10.00</u>	On track			
	CAADF FIOLESS				PC 1.3	CAADP based Policy & Institutional Review/ Setting/ Support	9.01	<u>10.00</u>	Not on track			
					PC 2.1	Public Expenditures to Agriculture	7.75	<u>10.00</u>	Not on track			
2	Investment Finance	4.21	10.00	Not on track	PC 2.2	Domestic Private Sector Investment in Agriculture	-	-	0.0			
2	in Agriculture	4.21	<u>10.00</u>	Not on track	PC 2.3	Foreign Private Sector Investment in Agriculture	-	1	0.0			
					PC 2.4	Access to finance	0.67	<u>10.00</u>	Not on track			
					PC 3.1	Access to Agriculture inputs and technologies	3.57	<u>8.25</u>	Not on track			
					PC 3.2	Agricultural Productivity	0.00	<u>3.00</u>	Not on track			
3	Ending Hunger	1.78	<u>5.04</u>	Not on track	PC 3.3	Post-Harvest Loss	0.00	<u>3.00</u>	Not on track			
		2.70			PC 3.4	Social Protection	4.24	<u>10.00</u>	Not on track			
					PC 3.5	Food security and Nutrition	1.46	<u>3.00</u>	Not on track			
					PC 3.6	Food Safety	1.42	<u>3.00</u>	Not on track			
				Not on track	PC 4.1	Agricultural GDP and Poverty Reduction	3.22	<u>4.75</u>	Not on track			
4	Eradicating Poverty	3.32	<u>3.94</u>		PC 4.2	Inclusive PPPs for commodity value chains	0.00	<u>3.00</u>	Not on track			
	through Agriculture				PC 4.3	Youth job in agriculture	10.00	<u>3.00</u>	On track			
					PC 4.4	Women participation in Agri-business	0.05	<u>5.00</u>	Not on track			
5	Intra-African Trade in Agriculture Commodities and	4.26	<u>3.00</u>	On track	PC 5.1	Intra-African Trade in agriculture commodities and services	0.76	<u>3.00</u>	Not on track			
	services				PC 5.2	Intra-African Trade Policies and institutional conditions	7.76	<u>3.00</u>	On track			
6	Resilience to Climate	6.54	<u>7.00</u>	Not on track	PC 6.1	Resilience to climate related risks	6.19	<u>4.00</u>	On track			
	Variability				PC 6.2	Investment in resilience building	6.89	<u>10.00</u>	Not on track			
	Mutual				PC 7.1	Country capacity for evidence based planning, impl. and M&E	5.79	<u>3.00</u>	On track			
7	Accountability for Actions and Results	7.88	<u>7.67</u>	On track	PC 7.2	Peer Review and Mutual Accountability	8.06	<u>10.00</u>	Not on track			
					PC 7.3	Biennial Agriculture Review Process	9.80	<u>10.00</u>	Not on track			
	0	verall Cou The 2019 E	intry Score			Overall Progress Not on track which is the minimum overall SCORE for a country to be on track in 2019.						

5.82 /10 and is

Not on track

in implementing the Malabo Declaration on Agriculture transformation in Africa



scores

3. Burundi should increase investment towards nutrition-sensitive agriculture and food systems to improve food availability and accessibility, as well as the quality and safety of diets.

2019 Country Scorecard for implementing Malabo Declaration

			Country	Name		Burundi							
	Malabo	Commitmer	its Areas (T)			Commitments Categories (C)							
Io.	Item	T-score out of 10	Minimum for 2019	T-Progress	No.	Item	C-score out of 10	Minimum for 2019	C-Progress				
					PC 1.1	Country CAADP Process	10.00	<u>10.00</u>	On track				
1	Commitment to CAADP Process	8.86	<u>10.00</u>	Not on track	PC 1.2	CAADP based Cooperation, Partnership & Alliance	8.37	<u>10.00</u>	Not on track				
	CAADP Process				PC 1.3	CAADP based Policy & Institutional Review/ Setting/ Support	8.21	<u>10.00</u>	Not on track				
					PC 2.1	Public Expenditures to Agriculture	8.00	<u>10.00</u>	Not on track				
2	Investment Finance	4.27	<u>10.00</u>	Not on track	PC 2.2	Domestic Private Sector Investment in Agriculture		2	0.0				
	in Agriculture	4.27		Not on track	PC 2.3	Foreign Private Sector Investment in Agriculture		1	0.0				
					PC 2.4	Access to finance	0.53	<u>10.00</u>	Not on track				
					PC 3.1	Access to Agriculture inputs and technologies	4.17	<u>8.25</u>	Not on track				
					PC 3.2	Agricultural Productivity	1.89	<u>3.00</u>	Not on track				
3	Ending Hunger	3.45	5.04	Not on track	PC 3.3	Post-Harvest Loss	0.00	<u>3.00</u>	Not on track				
					PC 3.4	Social Protection	8.33	<u>10.00</u>	Not on track				
					PC 3.5	Food security and Nutrition	1.79	<u>3.00</u>	Not on track				
					PC 3.6	Food Safety	4.52	<u>3.00</u>	On track				
					PC 4.1	Agricultural GDP and Poverty Reduction	1.74	<u>4.75</u>	Not on track				
4	Eradicating Poverty	4.72	<u>3.94</u>	On track	PC 4.2	Inclusive PPPs for commodity value chains	10.00	<u>3.00</u>	On track				
	through Agriculture				PC 4.3	Youth job in agriculture	6.28	<u>3.00</u>	On track				
					PC 4.4	Women participation in Agri-business	0.85	<u>5.00</u>	Not on track				
5	Intra-African Trade in Agriculture Commodities and	3.70	<u>3.00</u>	On track	PC 5.1	Intra-African Trade in agriculture commodities and services	0.42	<u>3.00</u>	Not on track				
	services				PC 5.2	Intra-African Trade Policies and institutional conditions	6.98	<u>3.00</u>	On track				
5	Resilience to Climate	8.88	<u>7.00</u>	On track	PC 6.1	Resilience to climate related risks	10.00	<u>4.00</u>	On track				
	Variability				PC 6.2	Investment in resilience building	7.76	<u>10.00</u>	Not on track				
	Mutual				PC 7.1	Country capacity for evidence based planning, impl. and M&E	4.81	<u>3.00</u>	On track				
7	Accountability for Actions and Results	6.84	<u>7.67</u>	Not on track	PC 7.2	Peer Review and Mutual Accountability	5.83	<u>10.00</u>	Not on track				
					PC 7.3	Biennial Agriculture Review Process	9.88	<u>10.00</u>	Not on track				
	0		n try Score Benchmark is			Overall Progress which is the minimum overall SCORE for a country		Not on tro	ack				



scores

Not on track

in implementing the Malabo Declaration on Agriculture transformation in Africa



3. The country should increase its budgetary allocation each year to social protection measures, in combination with targeted pro-poor investments to fast-track ending hunger and extreme poverty.

2019 Country	Scorecard fo	or implementing	g Malabo	Declaration
--------------	--------------	-----------------	----------	-------------

		C	Country Na	ime		Cabo Verde						
	Malabo	Commitmer	its Areas (T)			Commitments Categories (C)						
Vo.	Item	T-score out of 10	Minimum for 2019	T-Progress	No.	Item	C-score out of 10	Minimum for 2019	C-Progress			
					PC 1.1	Country CAADP Process	10.00	<u>10.00</u>	On track			
1	Commitment to CAADP Process	9.32	<u>10.00</u>	Not on track	PC 1.2	CAADP based Cooperation, Partnership & Alliance	10.00	<u>10.00</u>	On track			
	CAADI FIOLESS				PC 1.3	CAADP based Policy & Institutional Review/ Setting/ Support	7.97	<u>10.00</u>	Not on track			
					PC 2.1	Public Expenditures to Agriculture	7.53	<u>10.00</u>	Not on track			
2	Investment Finance	4.34	<u>10.00</u>	Not on track	PC 2.2	Domestic Private Sector Investment in Agriculture	-	4	0.0			
	in Agriculture	4.54	10.00	Not on track	PC 2.3	Foreign Private Sector Investment in Agriculture	-	4	0.0			
					PC 2.4	Access to finance	1.14	<u>10.00</u>	Not on track			
					PC 3.1	Access to Agriculture inputs and technologies	3.70	<u>8.25</u>	Not on track			
					PC 3.2	Agricultural Productivity	0.00	<u>3.00</u>	Not on track			
3 Ending Hunger 2.54 5.04	5.04	Not on track	PC 3.3	Post-Harvest Loss	0.00	<u>3.00</u>	Not on track					
	0 0				PC 3.4	Social Protection	2.04	<u>10.00</u>	Not on track			
					PC 3.5	Food security and Nutrition	3.49	<u>3.00</u>	On track			
					PC 3.6	Food Safety	6.03	<u>3.00</u>	On track			
					PC 4.1	Agricultural GDP and Poverty Reduction	0.00	<u>4.75</u>	Not on track			
4	Eradicating Poverty	0.00	<u>3.94</u>	Not on track	PC 4.2	Inclusive PPPs for commodity value chains	0.00	<u>3.00</u>	Not on track			
	through Agriculture	0.00			PC 4.3	Youth job in agriculture	0.00	<u>3.00</u>	Not on track			
					PC 4.4	Women participation in Agri-business	0.00	<u>5.00</u>	Not on track			
5	Intra-African Trade in Agriculture Commodities and	3.64	<u>3.00</u>	On track	PC 5.1	Intra-African Trade in agriculture commodities and services	0.00	<u>3.00</u>	Not on track			
	services				PC 5.2	Intra-African Trade Policies and institutional conditions	7.29	<u>3.00</u>	On track			
6	Resilience to Climate	8.98	<u>7.00</u>	On track	PC 6.1	Resilience to climate related risks	10.00	<u>4.00</u>	On track			
	Variability				PC 6.2	Investment in resilience building	7.97	<u>10.00</u>	Not on track			
	Mutual				PC 7.1	Country capacity for evidence based planning, impl. and M&E	0.00	<u>3.00</u>	Not on track			
7	Accountability for Actions and Results	4.93	<u>7.67</u>	Not on track	PC 7.2	Peer Review and Mutual Accountability	5.28	<u>10.00</u>	Not on track			
					PC 7.3	Biennial Agriculture Review Process	9.51	<u>10.00</u>	Not on track			
	0		n try Score Benchmark is			Overall Progress which is the minimum overall SCORE for a country i		Not on tro	ack			

Cameroon

scores

4.21

/10 and is Not on track

in implementing the Malabo Declaration on Agriculture transformation in Africa



resilience of farm households to climate and weather related shocks.

2. Put in place and effectively implement measures to enhance farmers' ownership or access to secured land as well as financial services to sustain agriculture transformation and rural development.

3. The country should increase public expenditure in agriculture and provide enabling environment for strategic foreign investment that will boost productivity and economic transformation.

2019 Country	Scorecard for	implementing	Malabo I	Declaration
--------------	---------------	--------------	----------	-------------

			Country Na	ame	Cameroon							
	Malabo	Commitmer	its Areas (T)			Commitments Categor	ies (C)					
No.	ltem	T-score out of 10	Minimum for 2019	T-Progress	No.	Item	C-score out of 10	Minimum for 2019	C-Progress			
					PC 1.1	Country CAADP Process	8.57	<u>10.00</u>	Not on track			
1	Commitment to CAADP Process	9.11	<u>10.00</u>	Not on track	PC 1.2	CAADP based Cooperation, Partnership & Alliance	10.00	<u>10.00</u>	On track			
	CAADP FIOLESS				PC 1.3	CAADP based Policy & Institutional Review/ Setting/ Support	8.75	<u>10.00</u>	Not on track			
					PC 2.1	Public Expenditures to Agriculture	5.45	<u>10.00</u>	Not on track			
2	Investment Finance	5.17	<u>10.00</u>	Not on track	PC 2.2	Domestic Private Sector Investment in Agriculture	-	-	0.0			
-	in Agriculture	5.17			PC 2.3	Foreign Private Sector Investment in Agriculture		4	0.0			
					PC 2.4	Access to finance	4.90	<u>10.00</u>	Not on track			
					PC 3.1	Access to Agriculture inputs and technologies	3.72	<u>8.25</u>	Not on track			
					PC 3.2	Agricultural Productivity	2.09	<u>3.00</u>	Not on track			
3	Ending Hunger	1.73	<u>5.04</u>	Not on track	PC 3.3	Post-Harvest Loss	0.00	<u>3.00</u>	Not on track			
					PC 3.4	Social Protection	0.00	<u>10.00</u>	Not on track			
					PC 3.5	Food security and Nutrition	1.30	<u>3.00</u>	Not on track			
					PC 3.6	Food Safety	3.27	<u>3.00</u>	On track			
		1.61	<u>3.94</u>	Not on track	PC 4.1	Agricultural GDP and Poverty Reduction	0.00	<u>4.75</u>	Not on track			
4	Eradicating Poverty				PC 4.2	Inclusive PPPs for commodity value chains	0.00	<u>3.00</u>	Not on track			
	through Agriculture				PC 4.3	Youth job in agriculture	5.69	<u>3.00</u>	On track			
					PC 4.4	Women participation in Agri-business	0.74	<u>5.00</u>	Not on track			
5	Intra-African Trade in Agriculture Commodities and	1.26	<u>3.00</u>	Not on track	PC 5.1	Intra-African Trade in agriculture commodities and services	0.00	<u>3.00</u>	Not on track			
	services				PC 5.2	Intra-African Trade Policies and institutional conditions	2.52	<u>3.00</u>	Not on track			
6	Resilience to Climate	4.14	<u>7.00</u>	Not on track	PC 6.1	Resilience to climate related risks	0.92	<u>4.00</u>	Not on track			
	Variability				PC 6.2	Investment in resilience building	7.36	<u>10.00</u>	Not on track			
	Mutual				PC 7.1	Country capacity for evidence based planning, impl. and M&E	0.00	<u>3.00</u>	Not on track			
7	Accountability for Actions and Results	6.48	<u>7.67</u>	Not on track	PC 7.2	Peer Review and Mutual Accountability	10.00	<u>10.00</u>	On track			
					PC 7.3	Biennial Agriculture Review Process	9.43	<u>10.00</u>	Not on track			
	0		i ntry Score Benchmark is			Overall Progress which is the minimum overall SCORE for a country t	o be on track	Not on tro	ack			

Central African Rep.

4.41 /10 and is

scores

Not on track

in implementing the Malabo Declaration on Agriculture transformation in Africa



2019 Country Scorecard for implementing Malabo Declaration

	Malabo	Commitmen	its Areas (T)			Commitments Categor	ries (C)		
lo.	Item	T-score out of 10	Minimum for 2019	T-Progress	No.	Item	C-score out of 10	Minimum for 2019	C-Progress
					PC 1.1	Country CAADP Process	8.57	<u>10.00</u>	Not on track
1	Commitment to CAADP Process	8.69	<u>10.00</u>	Not on track	PC 1.2	CAADP based Cooperation, Partnership & Alliance	10.00	<u>10.00</u>	On track
	CAADP Process				PC 1.3	CAADP based Policy & Institutional Review/ Setting/ Support	7.50	<u>10.00</u>	Not on track
					PC 2.1	Public Expenditures to Agriculture	2.08	<u>10.00</u>	Not on track
2	Investment Finance	1.04	<u>10.00</u>	Not on track	PC 2.2	Domestic Private Sector Investment in Agriculture	4	4	0.0
-	in Agriculture	1.04	10.00	Not on truck	PC 2.3	Foreign Private Sector Investment in Agriculture	-		0.0
					PC 2.4	Access to finance	0.00	<u>10.00</u>	Not on track
					PC 3.1	Access to Agriculture inputs and technologies	0.40	<u>8.25</u>	Not on track
					PC 3.2	Agricultural Productivity	1.03	<u>3.00</u>	Not on track
3	Ending Hunger	1.08	5.04	Not on track	PC 3.3	Post-Harvest Loss	0.00	<u>3.00</u>	Not on track
					PC 3.4	Social Protection	0.41	<u>10.00</u>	Not on track
					PC 3.5	Food security and Nutrition	1.57	<u>3.00</u>	Not on track
					PC 3.6	Food Safety	3.08	<u>3.00</u>	On track
		3.17			PC 4.1	Agricultural GDP and Poverty Reduction	0.66	<u>4.75</u>	Not on track
4	Eradicating Poverty through Agriculture		<u>3.94</u>	Not on track	PC 4.2	Inclusive PPPs for commodity value chains	2.00	<u>3.00</u>	Not on track
	through Agriculture				PC 4.3	Youth job in agriculture	10.00	<u>3.00</u>	On track
					PC 4.4	Women participation in Agri-business	0.00	<u>5.00</u>	Not on track
5	Intra-African Trade in Agriculture Commodities and	7.07	<u>3.00</u>	On track	PC 5.1	Intra-African Trade in agriculture commodities and services	5.59	<u>3.00</u>	On track
	services				PC 5.2	Intra-African Trade Policies and institutional conditions	8.56	<u>3.00</u>	On track
6	Resilience to Climate Variability	3.33	<u>7.00</u>	Not on track	PC 6.1	Resilience to climate related risks	0.00	<u>4.00</u>	Not on track
	vanabiirty				PC 6.2	Investment in resilience building	6.67	<u>10.00</u>	Not on track
	Mutual				PC 7.1	Country capacity for evidence based planning, impl. and M&E	0.00	<u>3.00</u>	Not on track
7	Accountability for Actions and Results	6.49	<u>7.67</u>	Not on track	PC 7.2	Peer Review and Mutual Accountability	10.00	<u>10.00</u>	On track
					PC 7.3	Biennial Agriculture Review Process	9.48	<u>10.00</u>	Not on track
	0	verall Cou	ntry Score	4.4	1	Overall Progress		Not on tre	ack

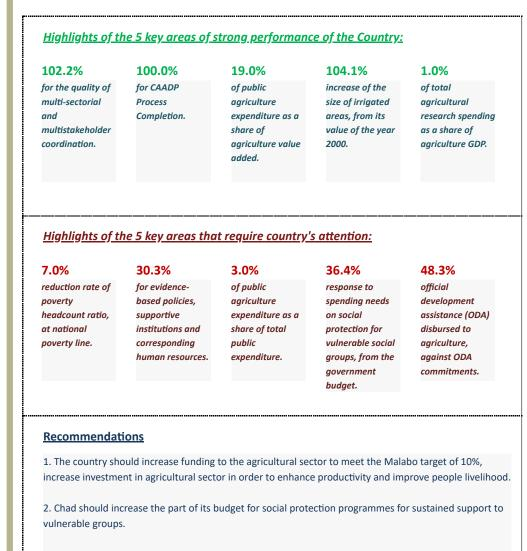
Chad

scores

3.89

/10 and is Not on track

in implementing the Malabo Declaration on Agriculture transformation in Africa



3. Chad should put in place strategies for evidence-base policies, supportive institutions and corresponding human resources to spur agricultural transformation.

			Countr	y Name		Chad				
	Malabo	Commitmer	nts Areas (T)			Commitments Categor	ries (C)			
No.	Item	T-score out of 10	Minimum for 2019	T-Progress	No.	Item		Minimum for 2019	C-Progress	
					PC 1.1	Country CAADP Process	10.00	<u>10.00</u>	On track	
1	Commitment to CAADP Process	7.68	<u>10.00</u>	Not on track	PC 1.2	CAADP based Cooperation, Partnership & Alliance	10.00	<u>10.00</u>	On track	
	CAADP Process				PC 1.3	CAADP based Policy & Institutional Review/ Setting/ Support	3.03	<u>10.00</u>	Not on track	
					PC 2.1	Public Expenditures to Agriculture	5.95	<u>10.00</u>	Not on track	
2	Investment Finance	3.04	<u>10.00</u>	Not on track	PC 2.2	Domestic Private Sector Investment in Agriculture	-	-	0.0	
2	in Agriculture	3.04	10.00	NOT ON TRACK	PC 2.3	Foreign Private Sector Investment in Agriculture	-	1	0.0	
					PC 2.4	Access to finance	0.12	<u>10.00</u>	Not on track	
					PC 3.1	Access to Agriculture inputs and technologies	3.44	<u>8.25</u>	Not on track	
					PC 3.2	Agricultural Productivity	1.10	<u>3.00</u>	Not on track	
3	Ending Hunger	2.25	<u>5.04</u>	Not on track	PC 3.3	Post-Harvest Loss	0.00	<u>3.00</u>	Not on track	
2	chung nunger	2.25	3.04	NOT ON TRUCK	PC 3.4	Social Protection	3.64	<u>10.00</u>	Not on track	
					PC 3.5	Food security and Nutrition	3.27	<u>3.00</u>	On track	
					PC 3.6	Food Safety	2.02	<u>3.00</u>	Not on track	
		2.32		Not on track	PC 4.1	Agricultural GDP and Poverty Reduction	0.35	<u>4.75</u>	Not on track	
4	Eradicating Poverty		<u>3.94</u>		PC 4.2	Inclusive PPPs for commodity value chains	0.00	<u>3.00</u>	Not on track	
•	through Agriculture	2.52	212.1		PC 4.3	Youth job in agriculture	8.73	<u>3.00</u>	On track	
					PC 4.4	Women participation in Agri-business	0.21	<u>5.00</u>	Not on track	
5	Intra-African Trade in Agriculture Commodities and	1.06	<u>3.00</u>	Not on track	PC 5.1	Intra-African Trade in agriculture commodities and services	0.00	<u>3.00</u>	Not on track	
	services				PC 5.2	Intra-African Trade Policies and institutional conditions	2.12	<u>3.00</u>	Not on track	
6	Resilience to Climate	4.76	<u>7.00</u>	Not on track	PC 6.1	Resilience to climate related risks	2.85	<u>4.00</u>	Not on track	
	Variability	4.70			PC 6.2	Investment in resilience building	6.67	<u>10.00</u>	Not on track	
	Mutual				PC 7.1	Country capacity for evidence based planning, impl. and M&E	0.00	<u>3.00</u>	Not on track	
7	Accountability for Actions and Results	6.15	<u>7.67</u>	Not on track	PC 7.2	Peer Review and Mutual Accountability	8.61	<u>10.00</u>	Not on track	
					PC 7.3	Biennial Agriculture Review Process	9.85	<u>10.00</u>	Not on track	
	0	verall Cou	intry Score			Overall Progress Not on track				
		The 2019 E	Benchmark is	6.6		which is the minimum overall SCORE for a country t	to be on track	in 2019.		

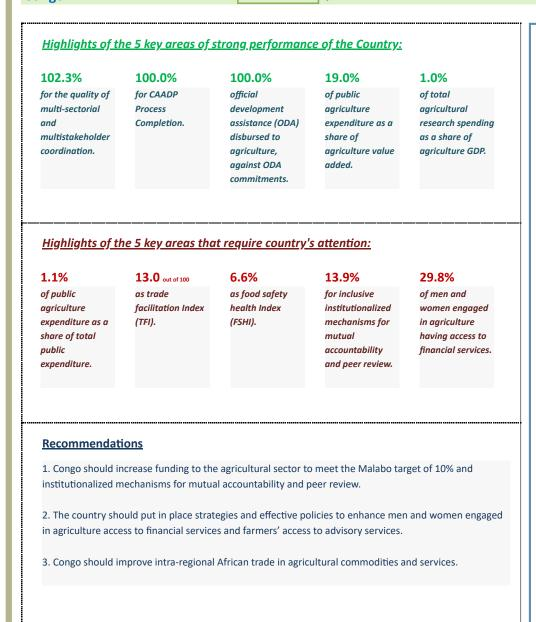
Comoros	scores	n.a	/10 and is	Not on track	in in	nple	ementing the l	Malabo Decla	ration on Ag	gricult	ure trans	formation in Africa			
	scores					201	19 Country Sc	orecard for in	mplementin try Name (T)	g Mala	ttem		C-score out of 10	Minimum for 2019	C-Progress
	τ. _ξ ος .						6 Resilience to Climate Variability 7 Mutual 7 Accountability for Actions and Results	Overall Country S		.a	which is th	Overall Progres		Not on tro	ıck

scores

/10 and is

Not on track

in implementing the Malabo Declaration on Agriculture transformation in Africa



3.46

			Country	Name		Congo				
	Malabo	Commitmen	nts Areas (T)			Commitments Categor	ies (C)			
Io.	Item	T-score out of 10	Minimum for 2019	T-Progress	No.	ltem	C-score out of 10	Minimum for 2019	C-Progress	
					PC 1.1	Country CAADP Process	10.00	<u>10.00</u>	On track	
1	Commitment to CAADP Process	8.58	<u>10.00</u>	Not on track	PC 1.2	CAADP based Cooperation, Partnership & Alliance	10.00	<u>10.00</u>	On track	
					PC 1.3	CAADP based Policy & Institutional Review/ Setting/ Support	5.73	<u>10.00</u>	Not on track	
					PC 2.1	Public Expenditures to Agriculture	7.03	<u>10.00</u>	Not on track	
2	Investment Finance	5.00	<u>10.00</u>	Not on track	PC 2.2	Domestic Private Sector Investment in Agriculture	-	4	0.0	
-	in Agriculture	5.00	20100	not on track	PC 2.3	Foreign Private Sector Investment in Agriculture	-		0.0	
					PC 2.4	Access to finance	2.98	<u>10.00</u>	Not on track	
					PC 3.1	Access to Agriculture inputs and technologies	4.17	<u>8.25</u>	Not on track	
			<u>5.04</u>	Not on track	PC 3.2	Agricultural Productivity	0.00	<u>3.00</u>	Not on track	
3	Ending Hunger	1.41			PC 3.3	Post-Harvest Loss	0.00	<u>3.00</u>	Not on track	
					PC 3.4	Social Protection	0.00	<u>10.00</u>	Not on track	
					PC 3.5	Food security and Nutrition	1.43	<u>3.00</u>	Not on track	
					PC 3.6	Food Safety	2.87	<u>3.00</u>	Not on track	
					PC 4.1	Agricultural GDP and Poverty Reduction	0.00	<u>4.75</u>	Not on track	
4	Eradicating Poverty	0.00	<u>3.94</u>	Not on track	PC 4.2	Inclusive PPPs for commodity value chains	0.00	<u>3.00</u>	Not on track	
	through Agriculture				PC 4.3	Youth job in agriculture	0.00	<u>3.00</u>	Not on track	
					PC 4.4	Women participation in Agri-business	0.00	<u>5.00</u>	Not on track	
5	Intra-African Trade in Agriculture Commodities and	2.36	<u>3.00</u>	Not on track	PC 5.1	Intra-African Trade in agriculture commodities and services	4.06	<u>3.00</u>	On track	
	services				PC 5.2	Intra-African Trade Policies and institutional conditions	0.65	<u>3.00</u>	Not on track	
6	Resilience to Climate	3.33	<u>7.00</u>	Not on track	PC 6.1	Resilience to climate related risks	0.00	<u>4.00</u>	Not on track	
	Variability				PC 6.2	Investment in resilience building	6.67	<u>10.00</u>	Not on track	
	Mutual				PC 7.1	Country capacity for evidence based planning, impl. and M&E	0.00	<u>3.00</u>	Not on track	
7	Accountability for Actions and Results	3.53	<u>7.67</u>	Not on track	PC 7.2	Peer Review and Mutual Accountability	1.39	<u>10.00</u>	Not on track	
					PC 7.3	Biennial Agriculture Review Process	9.19	<u>10.00</u>	Not on track	
	0	verall Cou	intry Score	3.4	-	Overall Progress Not on track				

Côte d'Ivoire

4.79 /10 and is

scores

Not on track

in implementing the Malabo Declaration on Agriculture transformation in Africa

Highlights of the 5 key areas of strong performance of the Country: 1.5% 166.8% 100.0% 100.0% 5.0 out of 5 for CAADP for inclusive for domestic food agricultural increase of Process institutionalized price volatilty. commodity value agricultural value mechanisms for chains for which a added per arable Completion. PPP is established land. mutual accountability with strong and peer review. linkage to smallholder agriculture. *Highlights of the 5 key areas that require country's attention:* 7.3kg/ha 11.7% 20.0% 4.3% 3.6% prevalence of of fertilizer increase of yield of public of public underweight consumption per for the country's agriculture agriculture among children hectare of arable expenditure as a expenditure as a priority land lower than agricultural share of share of total under 5 years old. the recommended commodities. public agriculture value 50 kg/ha. added. expenditure. **Recommendations**

1. Côte d'Ivoire should increase funding to the agricultural sector to meet the Malabo target of 10%, increase investment in agricultural sector in order to enhance productivity and improve agricultural worker revenue and livelihood.

2. The country should put in place strategies and target policies to enhance fertilizers consumption to meet the recommended dose in order to increase productivity.

3. Cote d'Ivoire should put in place targeted policies and invest in nutrition to improve nutritional status of children under 5 years old.

2019 Country	Scorecard for	implementing	Malabo Dec	laration
--------------	---------------	--------------	------------	----------

		C	ountry Nai	ne	Côte d'Ivoire							
	Malabo	Commitmer	nts Areas (T)			Commitments Categor	ies (C)					
lo.	ltem	T-score out of 10	Minimum for 2019	T-Progress	No.	Item	C-score out of 10	Minimum for 2019	C-Progress			
					PC 1.1	Country CAADP Process	10.00	<u>10.00</u>	On track			
1	Commitment to CAADP Process	8.97	<u>10.00</u>	Not on track	PC 1.2	CAADP based Cooperation, Partnership & Alliance	8.87	<u>10.00</u>	Not on track			
	CAADF FIOLESS				PC 1.3	CAADP based Policy & Institutional Review/ Setting/ Support	8.04	<u>10.00</u>	Not on track			
					PC 2.1	Public Expenditures to Agriculture	4.48	<u>10.00</u>	Not on track			
2	Investment Finance	2.49	10.00	Not on track	PC 2.2	Domestic Private Sector Investment in Agriculture	-	4	0.0			
2	in Agriculture	2.45	10.00	NOT ON TRUCK	PC 2.3	Foreign Private Sector Investment in Agriculture	-	1	0.0			
					PC 2.4	Access to finance	0.50	<u>10.00</u>	Not on track			
					PC 3.1	Access to Agriculture inputs and technologies	4.37	<u>8.25</u>	Not on track			
				Not on track	PC 3.2	Agricultural Productivity	7.33	<u>3.00</u>	On track			
3	Ending Hunger	3.87	<u>5.04</u>		PC 3.3	Post-Harvest Loss	6.39	<u>3.00</u>	On track			
		5.67			PC 3.4	Social Protection	0.00	<u>10.00</u>	Not on track			
					PC 3.5	Food security and Nutrition	2.18	<u>3.00</u>	Not on track			
					PC 3.6	Food Safety	2.97	<u>3.00</u>	Not on track			
			<u>3.94</u>	On track	PC 4.1	Agricultural GDP and Poverty Reduction	2.20	<u>4.75</u>	Not on track			
4	Eradicating Poverty	4.36			PC 4.2	Inclusive PPPs for commodity value chains	10.00	<u>3.00</u>	On track			
	through Agriculture				PC 4.3	Youth job in agriculture	5.26	<u>3.00</u>	On track			
					PC 4.4	Women participation in Agri-business	0.00	<u>5.00</u>	Not on track			
5	Intra-African Trade in Agriculture Commodities and	3.93	<u>3.00</u>	On track	PC 5.1	Intra-African Trade in agriculture commodities and services	0.00	<u>3.00</u>	Not on track			
	services				PC 5.2	Intra-African Trade Policies and institutional conditions	7.86	<u>3.00</u>	On track			
6	Resilience to Climate	3.33	<u>7.00</u>	Not on track	PC 6.1	Resilience to climate related risks	0.00	<u>4.00</u>	Not on track			
	Variability				PC 6.2	Investment in resilience building	6.67	<u>10.00</u>	Not on track			
	Mutual				PC 7.1	Country capacity for evidence based planning, impl. and M&E	0.00	<u>3.00</u>	Not on track			
7	Accountability for Actions and Results	6.59	<u>7.67</u>	Not on track	PC 7.2	Peer Review and Mutual Accountability	10.00	<u>10.00</u>	On track			
					PC 7.3	Biennial Agriculture Review Process	9.77	<u>10.00</u>	Not on track			
	0		intry Score Benchmark is			Overall Progress which is the minimum overall SCORE for a country t		Not on tro	ack			

Djibouti

/10 and is

2.82

scores

Not on track

			Country	Name		Djibouti				
	Malabo	Commitmer	nts Areas (T)			Commitments Categor	ies (C)			
ю.	Item	T-score out of 10	Minimum for 2019	T-Progress	No.	Item	C-score out of 10	Minimum for 2019	C-Progress	
					PC 1.1	Country CAADP Process	10.00	<u>10.00</u>	On track	
1	Commitment to CAADP Process	7.79	<u>10.00</u>	Not on track	PC 1.2	CAADP based Cooperation, Partnership & Alliance	9.10	<u>10.00</u>	Not on track	
	CAADF FIOLESS				PC 1.3	CAADP based Policy & Institutional Review/ Setting/ Support	4.26	<u>10.00</u>	Not on track	
					PC 2.1	Public Expenditures to Agriculture	1.02	<u>10.00</u>	Not on track	
2	Investment Finance	2.23	<u>10.00</u>	Not on track	PC 2.2	Domestic Private Sector Investment in Agriculture	-	-	0.0	
-	in Agriculture	2.25	20100	Hot on truck	PC 2.3	Foreign Private Sector Investment in Agriculture		4	0.0	
					PC 2.4	Access to finance	3.45	<u>10.00</u>	Not on track	
			<u>5.04</u>		PC 3.1	Access to Agriculture inputs and technologies	1.81	<u>8.25</u>	Not on track	
				Not on track	PC 3.2	Agricultural Productivity	0.00	<u>3.00</u>	Not on track	
3	Ending Hunger	0.65			PC 3.3	Post-Harvest Loss	0.00	<u>3.00</u>	Not on track	
					PC 3.4	Social Protection	0.00	<u>10.00</u>	Not on track	
					PC 3.5			<u>3.00</u>	Not on track	
					PC 3.6	Food Safety	1.76	<u>3.00</u>	Not on track	
					PC 4.1	Agricultural GDP and Poverty Reduction	0.00	<u>4.75</u>	Not on track	
4	Eradicating Poverty through Agriculture	0.00	<u>3.94</u>	Not on track	PC 4.2	Inclusive PPPs for commodity value chains	0.00	<u>3.00</u>	Not on track	
					PC 4.3	Youth job in agriculture	0.00	<u>3.00</u>	Not on track	
	Intra-African Trade				PC 4.4	Women participation in Agri-business	0.00	<u>5.00</u>	Not on track	
5	in Agriculture Commodities and	2.99	<u>3.00</u>	Not on track	PC 5.1	Intra-African Trade in agriculture commodities and services	0.00	<u>3.00</u>	Not on track	
	services				PC 5.2	Intra-African Trade Policies and institutional conditions	5.98	<u>3.00</u>	On track	
6	Resilience to Climate	0.41	<u>7.00</u>	Not on track	PC 6.1	Resilience to climate related risks	0.81	<u>4.00</u>	Not on track	
	Variability				PC 6.2	Investment in resilience building	0.00	<u>10.00</u>	Not on track	
	Mutual				PC 7.1	Country capacity for evidence based planning, impl. and M&E	2.70	<u>3.00</u>	Not on track	
7	Accountability for Actions and Results	5.66	<u>7.67</u>	Not on track	PC 7.2	Peer Review and Mutual Accountability	5.83	<u>10.00</u>	Not on track	
					PC 7.3	Biennial Agriculture Review Process	8.46	<u>10.00</u>	Not on track	
	0	verall Cou	intry Score	2.8		Overall Progress Not on track				

DR Congo

/10 and is Not on track

in implementing the Malabo Declaration on Agriculture transformation in Africa

Highlights of the 5 key areas of strong performance of the Country: 100.0% 2.2% 100.0% 59.0 out of 100 for evidenceofficial prevalence of as trade based policies, development wasting among facilitation Index assistance (ODA) children under 5 supportive (TFI). institutions and disbursed to years old. corresponding agriculture, against ODA human resources. commitments. Highlights of the 5 key areas that require country's attention: 12.7% 55.4 5.9% 66.7% 72.8% of farm as Index of of public response to for Country households capacity to agriculture spending needs **Biennial Report** generate and use expenditure as a on resilience submission. having ownership share of total building or access to agriculture public initiatives, from secured land. statistical data and information. expenditure. the government budget. **Recommendations** 1. The Democratic Republic of Congo should increase the share of public agriculture expenditure which is still very low (5.9%) compared to the Malabo target of at least 10%. 2. The Democratic Republic of Congo should increase the spending needs on resilient building initiatives from the government budget.

3. The Democratic Republic of Congo should put in policies to improve farmers' ownership and access to secure land.

			Country N	ame		DR Congo	DR Congo						
	Malabo	Commitmer	nts Areas (T)			Commitments Categor	ies (C)						
о.	ltem	T-score out of 10	Minimum for 2019	T-Progress	No.	Item	C-score out of 10	Minimum for 2019	C-Progress				
					PC 1.1	Country CAADP Process	8.57	<u>10.00</u>	Not on track				
1	Commitment to CAADP Process	9.07	<u>10.00</u>	Not on track	PC 1.2	CAADP based Cooperation, Partnership & Alliance	8.63	<u>10.00</u>	Not on track				
	CAADF FIOLESS				PC 1.3	CAADP based Policy & Institutional Review/ Setting/ Support	10.00	<u>10.00</u>	On track				
					PC 2.1	Public Expenditures to Agriculture	5.32	<u>10.00</u>	Not on track				
2	Investment Finance	3.06	<u>10.00</u>	Not on track	PC 2.2	Domestic Private Sector Investment in Agriculture	-	-	0.0				
2	in Agriculture	5.00	10.00		PC 2.3	Foreign Private Sector Investment in Agriculture	-	1	0.0				
					PC 2.4	Access to finance	0.80	<u>10.00</u>	Not on track				
					PC 3.1	Access to Agriculture inputs and technologies	0.21	<u>8.25</u>	Not on track				
			<u>5.04</u>	Not on track	PC 3.2	Agricultural Productivity	0.00	<u>3.00</u>	Not on track				
3	Ending Hunger	0.27			PC 3.3	Post-Harvest Loss	0.00	<u>3.00</u>	Not on track				
5	Linuing Hunger	0.27			PC 3.4	Social Protection	0.00	<u>10.00</u>	Not on track				
					PC 3.5	Food security and Nutrition	1.43	<u>3.00</u>	Not on track				
					PC 3.6	Food Safety	0.00	<u>3.00</u>	Not on track				
					PC 4.1	Agricultural GDP and Poverty Reduction	0.00	<u>4.75</u>	Not on track				
4	Eradicating Poverty	0.00	<u>3.94</u>	Not on track	PC 4.2	Inclusive PPPs for commodity value chains	0.00	<u>3.00</u>	Not on track				
	through Agriculture	0.00	212.1	Not on track	PC 4.3	Youth job in agriculture	0.00	<u>3.00</u>	Not on track				
					PC 4.4	Women participation in Agri-business	0.00	<u>5.00</u>	Not on track				
5	Intra-African Trade in Agriculture Commodities and	1.48	<u>3.00</u>	Not on track	PC 5.1	Intra-African Trade in agriculture commodities and services	0.00	<u>3.00</u>	Not on track				
	services				PC 5.2	Intra-African Trade Policies and institutional conditions	2.95	<u>3.00</u>	Not on track				
6	Resilience to Climate	3.33	7.00	Not on track	PC 6.1	Resilience to climate related risks	0.00	<u>4.00</u>	Not on track				
-	Variability	5.55			PC 6.2	Investment in resilience building	6.67	<u>10.00</u>	Not on track				
	Mutual				PC 7.1	Country capacity for evidence based planning, impl. and M&E	2.65	<u>3.00</u>	Not on track				
7	Accountability for Actions and Results	6.09	<u>7.67</u>	Not on track	PC 7.2	Peer Review and Mutual Accountability	8.33	<u>10.00</u>	Not on track				
					PC 7.3	Biennial Agriculture Review Process	7.28	<u>10.00</u>	Not on track				
	Overall Country Score 3				3 Overall Progress			Not on track					

Egypt	scores	n.a	/10 and is	Not on track	in im	pler	nenting the N	lalabo Decla	ration on Ag	ricult	ture transformation in A	Africa		
						2019			untry Name	g Mali	labo Declaration Egypt Commit	nents Categories (C)		
						No.		T-score out Minin of 10 for 2	num	No.		C-scol out of		C-Progress
						1	Commitment to CAADP Process							
			nextround	\$		2	Investment Finance in Agriculture							
		cipat	einthe.			3	Ending Hunger							
	request	ed to partic collection	hely of the			4	Eradicating Poverty through Agriculture				Data not availed	4.		
	The country is request	18ry 20.				5	Intra-African Trade in Agriculture Commodities and services				Do by the			
						6	Resilience to Climate Variability							
						7	Mutual Accountability for Actions and Results							
							01	verall Country S	icore n.	a	Over	all Progress	Not on tr	rack
								The 2019 Benchm	ark is 6.6	56	which is the minimum overall SCOF	E for a country to be on t	rack in 2019.	

_	lua			•	
	112	tor			00
EU	ua	LUI	a		 ea

2.46 /10 and is

scores

Not on track

Attems Index SSSI).facilitation Index (TFI).dighlights of the 5 key areas that require country's attention:Atighlights of the 5 key areas that require country's attention:.7%29.0as Index of griculture spenditure as a hare of total ublicfor CAADP Process.7%29.0as Index of generate and use agriculture statistical datafor CAADP Process.7%29.0as Index of capacity to generate and use agriculture statistical datafor Cance of the process.7%20.0as and the statistical datafor Cance of the completion7%29.0as and the statistical data.7%29.0.7%29.0.7%29.0.7%29.0.7%29.0.7%29.0.7%29.0.7%29.0.7%29.0.7%29.0.7%29.0.7%29.0.7%29.0.7%29.0.7%29.0.7%29.0.7%29.0.7%29.0.7%29.0.7%29.0.7%29.0.7%29.0.7%29.0.7%29.0.7%20.0.7%20.0.7%20.0.7%20.0.7%20.0.7%20.0.7%20.0.7%20.0.7%20.0 <th>systems index facilitation index fighlights of the 5 key areas that require country's attention: Attention Assertion as index of problec as index of generate and use agriculture spenditure as a generate and use adrinomination. as index of interest of total ublic as information. Completion. as information. Secommendations Assertion addition and information. Assertion Astistical data</th> <th>5.0%</th> <th>40.5 out of 100</th> <th></th> <th></th> <th></th>	systems index facilitation index fighlights of the 5 key areas that require country's attention: Attention Assertion as index of problec as index of generate and use agriculture spenditure as a generate and use adrinomination. as index of interest of total ublic as information. Completion. as information. Secommendations Assertion addition and information. Assertion Astistical data	5.0%	40.5 out of 100			
f publicas Index offor CAADPincrease of thefor inclusiveogriculturecapacity toProcesssize of irrigatedinstitutionalizedxpenditure as agenerate and useCompletion.areas, from itsmechanisms forhare of totalagriculturevalue of the yearmutualublicstatistical data2000.accountability	1.7%29.042.9%47.3%58.3%if public rigriculture xpenditure as a hare of total ublic xpenditure.as Index of capacity to generate and use agriculture statistical data and information.for CAADP Process Completion.increase of the size of irrigated areas, from its value of the year 2000.for inclusive institutionalized mechanisms for mutual accountability and peer review.RecommendationsEfforts to speed up the CAADP process completion.still very low1. Equatorial Guinea should increase the share of public agriculture expenditure which is still very low 1.7%) compared to the Malabo target of at least 10%.47.3%58.3%	s food safety ystems Index FSSI).	facilitation Index			
hare of total agriculture value of the year mutual ublic statistical data 2000. accountability	Anare of total ublic statistical data and information. Recommendations L. Equatorial Guinea should make efforts to speed up the CAADP process completion. 2. Equatorial Guinea should increase the share of public agriculture expenditure which is still very low 1.7%) compared to the Malabo target of at least 10%.	. .7% f public griculture	29.0 as Index of capacity to	42.9% for CAADP Process	47.3% increase of the size of irrigated	for inclusive institutionalized
	 Equatorial Guinea should increase the share of public agriculture expenditure which is still very low (1.7%) compared to the Malabo target of at least 10%. 	share of total public expenditure.	agriculture statistical data	compretient	value of the year	mutual accountability
		1. Equatorial Gui	nea should make effort	s to speed up the (CAADP process completi	on.
1. Equatorial Guinea should make efforts to speed up the CAADP process completion.	3. Equatorial Guinea should increase the size of irrigated area.				riculture expenditure w	hich is still very low
 Equatorial Guinea should make efforts to speed up the CAADP process completion. Equatorial Guinea should increase the share of public agriculture expenditure which is still very low (1.7%) compared to the Malabo target of at least 10%. 		3 Equatorial Gui	nea should increase the	e size of irrigated a	rea.	

		Coun	try Name			Equatorial Guinea			
	Malabo	Commitmen	ts Areas (T)			Commitments Categor	ies (C)		
Vo.	Item	T-score out of 10	Minimum for 2019	T-Progress	No.	Item	C-score out of 10	Minimum for 2019	C-Progress
					PC 1.1	Country CAADP Process	4.29	<u>10.00</u>	Not on track
1	Commitment to	6.55	<u>10.00</u>	Not on track	PC 1.2	CAADP based Cooperation, Partnership & Alliance	6.02	<u>10.00</u>	Not on track
	CAADP Process				PC 1.3	CAADP based Policy & Institutional Review/ Setting/ Support	9.33	<u>10.00</u>	Not on track
					PC 2.1	Public Expenditures to Agriculture	0.56	<u>10.00</u>	Not on track
	Investment Finance	0.20	10.00	Not on track	PC 2.2	Domestic Private Sector Investment in Agriculture	-	=	0.0
2	in Agriculture	0.28	<u>10.00</u>	NOT ON TIGER	PC 2.3	Foreign Private Sector Investment in Agriculture	-	2	0.0
					PC 2.4	Access to finance	0.00	<u>10.00</u>	Not on track
					PC 3.1	Access to Agriculture inputs and technologies	2.11	<u>8.25</u>	Not on track
					PC 3.2	Agricultural Productivity	0.00	<u>3.00</u>	Not on track
3	Ending Hunger	0.71	<u>5.04</u>	Not on track	PC 3.3	Post-Harvest Loss	0.00	<u>3.00</u>	Not on track
-		0.71			PC 3.4	Social Protection	0.00	<u>10.00</u>	Not on track
					PC 3.5	Food security and Nutrition	0.00	<u>3.00</u>	Not on track
					PC 3.6	Food Safety	2.17	<u>3.00</u>	Not on track
					PC 4.1	Agricultural GDP and Poverty Reduction	0.00	<u>4.75</u>	Not on track
4	Eradicating Poverty	0.00	<u>3.94</u>	Not on track	PC 4.2	Inclusive PPPs for commodity value chains	0.00	<u>3.00</u>	Not on track
	through Agriculture	0.00			PC 4.3	Youth job in agriculture	0.00	<u>3.00</u>	Not on track
					PC 4.4	Women participation in Agri-business	0.00	<u>5.00</u>	Not on track
5	Intra-African Trade in Agriculture Commodities and	1.01	<u>3.00</u>	Not on track	PC 5.1	Intra-African Trade in agriculture commodities and services	0.00	<u>3.00</u>	Not on track
	services				PC 5.2	Intra-African Trade Policies and institutional conditions	2.02	<u>3.00</u>	Not on track
6	Resilience to Climate	3.33	<u>7.00</u>	Not on track	PC 6.1	Resilience to climate related risks	0.00	<u>4.00</u>	Not on track
·	Variability	0.00			PC 6.2	Investment in resilience building	6.67	<u>10.00</u>	Not on track
_	Mutual				PC 7.1	Country capacity for evidence based planning, impl. and M&E	2.05	<u>3.00</u>	Not on track
7	Accountability for Actions and Results	5.34	<u>7.67</u>	Not on track	PC 7.2	Peer Review and Mutual Accountability	5.83	<u>10.00</u>	Not on track
					PC 7.3	Biennial Agriculture Review Process	8.13	<u>10.00</u>	Not on track
	0	verall Cou	ntry Score	2.4		Overall Progress		Not on tro	nck
		The 2019 B	enchmark is	6.6	6	which is the minimum overall SCORE for a country t	o be on track	in 2019.	

Eritrea

scores 3.89

/10 and is Not on track

100.0%	31.2%	176.1%	279.0%	35.6%
for evidence- based policies, supportive institutions and corresponding human resources.	of agriculture land under sustainable land management practices.	increase of the size of irrigated areas, from its value of the year 2000.	increase of supplied quality agriculture inputs to the total inputs requirements for agriculture commodities.	as food safety health Index (FSHI).
		t require country!		
10.1% increase of	2.3% of public	28.6% for CAADP	51.9% official	66.7% response to
agricultural value	agriculture	Process	development	spending needs
added per arable	expenditure as a	Completion.	assistance (ODA)	on resilience
land.	share of		disbursed to	building
	agriculture value added.		agriculture, aqainst ODA	initiatives, from the government
	uuueu.		commitments.	budget.
Recommendat	ions			
1. Eritrea should n	nake efforts to speed	up the CAADP proces	s completion.	
2. Eritrea should ir budget.	ncrease the spending	needs on resilient bui	ilding initiatives from t	he government
3. Eritrea should ir	ncrease public expend	diture to the agricultu	re sector as share of a	griculture value ad

			Country	Name		Eritrea			
	Malabo	Commitmen	ts Areas (T)			Commitments Categor	ies (C)		
Vo.	ltem	T-score out of 10	Minimum for 2019	T-Progress	No.	Item	C-score out of 10	Minimum for 2019	C-Progress
					PC 1.1	Country CAADP Process	2.86	<u>10.00</u>	Not on track
1	Commitment to CAADP Process	7.38	<u>10.00</u>	Not on track	PC 1.2	CAADP based Cooperation, Partnership & Alliance	9.27	<u>10.00</u>	Not on track
	CAADP Process				PC 1.3	CAADP based Policy & Institutional Review/ Setting/ Support	10.00	<u>10.00</u>	On track
					PC 2.1	Public Expenditures to Agriculture	4.52	<u>10.00</u>	Not on track
2	Investment Finance	2.20	10.00	Not on track	PC 2.2	Domestic Private Sector Investment in Agriculture	-	-	0.0
2	in Agriculture	2.26	<u>10.00</u>	NOT ON TRACK	PC 2.3	Foreign Private Sector Investment in Agriculture	-	1	0.0
					PC 2.4	Access to finance	0.00	<u>10.00</u>	Not on track
					PC 3.1	Access to Agriculture inputs and technologies	3.48	<u>8.25</u>	Not on track
					PC 3.2	Agricultural Productivity	0.34	<u>3.00</u>	Not on track
3	Ending Hunger	1.31	<u>5.04</u>	Not on track	PC 3.3	Post-Harvest Loss	0.00	<u>3.00</u>	Not on track
2	Enuing Hunger	1.51	3.04	NOT ON TIGER	PC 3.4	Social Protection	0.00	<u>10.00</u>	Not on track
					PC 3.5	Food security and Nutrition	0.48	<u>3.00</u>	Not on track
					PC 3.6	Food Safety	3.55	<u>3.00</u>	On track
					PC 4.1	Agricultural GDP and Poverty Reduction	0.00	<u>4.75</u>	Not on track
	Eradicating Poverty	0.00	<u>3.94</u>	Not on track	PC 4.2	Inclusive PPPs for commodity value chains	0.00	<u>3.00</u>	Not on track
4	through Agriculture	0.00	3.24	Not on truck	PC 4.3	Youth job in agriculture	0.00	<u>3.00</u>	Not on track
					PC 4.4	Women participation in Agri-business	0.00	<u>5.00</u>	Not on track
5	Intra-African Trade in Agriculture Commodities and	5.03	<u>3.00</u>	On track	PC 5.1	Intra-African Trade in agriculture commodities and services	10.00	<u>3.00</u>	On track
	services				PC 5.2	Intra-African Trade Policies and institutional conditions	0.06	<u>3.00</u>	Not on track
6	Resilience to Climate	5.83	<u>7.00</u>	Not on track	PC 6.1	Resilience to climate related risks	5.00	<u>4.00</u>	On track
5	Variability	5.65	7.00		PC 6.2	Investment in resilience building	6.67	<u>10.00</u>	Not on track
	Mutual				PC 7.1	Country capacity for evidence based planning, impl. and M&E	0.00	<u>3.00</u>	Not on track
7	Accountability for Actions and Results	5.44	<u>7.67</u>	Not on track	PC 7.2	Peer Review and Mutual Accountability	8.61	<u>10.00</u>	Not on track
					PC 7.3	Biennial Agriculture Review Process	7.72	<u>10.00</u>	Not on track
	0	verall Cou	ntry Score	3.8		Overall Progress		Not on tro	ack

scores

4.19 /10 and is

Not on track

commodity value spen chains for which a on s PPP is established prot with strong vuln linkage to grou smallholder gov	nding needs social tection for nerable social ups, from the ernment lget.	reduction rate of the gap between the wholesale price and farmgate price. equire country's c	of farmers having access to agriculture advisory services.	prevalence of wasting among children under 5 years old.
		equire country's c	attention:	
supplied quality agri agriculture inputs rese	otal icultural earch spending	3.7% of youth engaged in new job opportunities in agriculture value	6.5% reduction rate of poverty headcount ratio, at national	33.3% response to spending needs on resilience building
requirements for agri agriculture commodities.	iculture GDP.	chains.	poverty line.	initiatives, from the government budget.

			Country I	Name		Eswatini			
	Malabo	Commitmer	nts Areas (T)			Commitments Categor	ies (C)		
Io.	Item	T-score out of 10	Minimum for 2019	T-Progress	No.	Item	C-score out of 10	Minimum for 2019	C-Progress
					PC 1.1	Country CAADP Process	4.29	<u>10.00</u>	Not on track
1	Commitment to CAADP Process	6.89	<u>10.00</u>	Not on track	PC 1.2	CAADP based Cooperation, Partnership & Alliance	9.05	<u>10.00</u>	Not on track
	CAADF FIOLESS				PC 1.3	CAADP based Policy & Institutional Review/ Setting/ Support	7.33	<u>10.00</u>	Not on track
					PC 2.1	Public Expenditures to Agriculture	6.41	<u>10.00</u>	Not on track
2	Investment Finance	3.27	10.00	Not on track	PC 2.2	Domestic Private Sector Investment in Agriculture	-	-	0.0
-	in Agriculture	3.27	10.00	Not on truck	PC 2.3	Foreign Private Sector Investment in Agriculture	-	4	0.0
					PC 2.4	Access to finance	0.13	<u>10.00</u>	Not on track
					PC 3.1	Access to Agriculture inputs and technologies	2.75	<u>8.25</u>	Not on track
					PC 3.2	Agricultural Productivity	0.00	<u>3.00</u>	Not on track
3	Ending Hunger	3.34	5.04	Not on track	PC 3.3	Post-Harvest Loss	0.00	<u>3.00</u>	Not on track
					PC 3.4	Social Protection	10.00	<u>10.00</u>	On track
					PC 3.5	Food security and Nutrition	3.43	<u>3.00</u>	On track
					PC 3.6	Food Safety	3.85	<u>3.00</u>	On track
					PC 4.1	Agricultural GDP and Poverty Reduction	2.83	<u>4.75</u>	Not on track
4	Eradicating Poverty through Agriculture	3.51	<u>3.94</u>	Not on track	PC 4.2 PC 4.3	Inclusive PPPs for commodity value chains	10.00	<u>3.00</u> 3.00	On track Not on track
	through Agriculture				PC 4.3	Youth job in agriculture Women participation in Agri-business	0.00	5.00	Not on track
	Intra-African Trade in Agriculture				PC 5.1	Intra-African Trade in agriculture commodities and services	0.59	<u>3.00</u>	Not on track
5	Commodities and services	1.39	<u>3.00</u>	Not on track	PC 5.2	Intra-African Trade Policies and institutional conditions	2.20	<u>3.00</u>	Not on track
	Resilience to Climate				PC 6.1	Resilience to climate related risks	4.30	<u>4.00</u>	On track
6	Variability	3.82	<u>7.00</u>	Not on track	PC 6.2	Investment in resilience building	3.33	<u>10.00</u>	Not on track
	Mutual				PC 7.1	Country capacity for evidence based planning, impl. and M&E	5.28	<u>3.00</u>	On track
7	Accountability for Actions and Results	7.12	<u>7.67</u>	Not on track	PC 7.2	Peer Review and Mutual Accountability	6.39	<u>10.00</u>	Not on track
					PC 7.3	Biennial Agriculture Review Process	9.68	<u>10.00</u>	Not on track
	0	verall Cou	intry Score	4.1		Overall Progress		Not on tro	ack

5.31 /10 and is

Not on track

in implementing the Malabo Declaration on Agriculture transformation in Africa



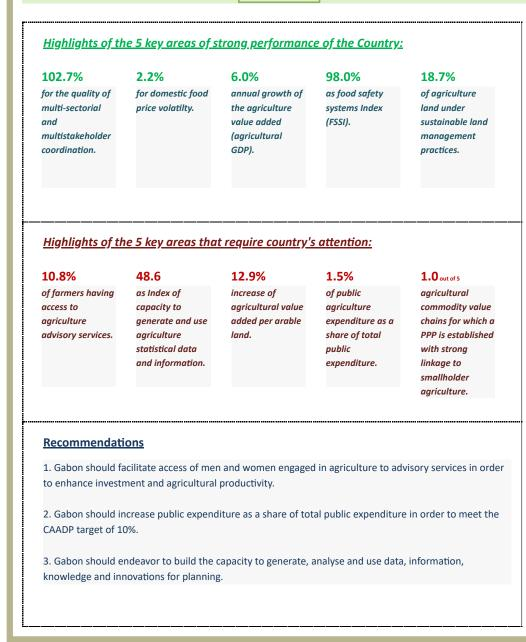
scores

			Country I	Name		Ethiopia			
	Malabo	Commitmer	its Areas (T)			Commitments Categor	ies (C)		
lo.	Item	T-score out of 10	Minimum for 2019	T-Progress	No.	Item	C-score out of 10	Minimum for 2019	C-Progress
					PC 1.1	Country CAADP Process	10.00	<u>10.00</u>	On track
1	Commitment to CAADP Process	9.16	<u>10.00</u>	Not on track	PC 1.2	CAADP based Cooperation, Partnership & Alliance	9.03	<u>10.00</u>	Not on track
	CAADF FIOLESS				PC 1.3	CAADP based Policy & Institutional Review/ Setting/ Support	8.46	<u>10.00</u>	Not on track
					PC 2.1	Public Expenditures to Agriculture	7.01	<u>10.00</u>	Not on track
2	Investment Finance	5.56	10.00	Not on track	PC 2.2	Domestic Private Sector Investment in Agriculture	-	-	0.0
2	in Agriculture	5.50	10.00	NOT ON TRACK	PC 2.3	Foreign Private Sector Investment in Agriculture		1	0.0
					PC 2.4	Access to finance	4.11	<u>10.00</u>	Not on track
					PC 3.1	Access to Agriculture inputs and technologies	6.74	<u>8.25</u>	Not on track
					PC 3.2	Agricultural Productivity	2.38	<u>3.00</u>	Not on track
3	Ending Hunger	3.79	5.04	Not on track	PC 3.3	Post-Harvest Loss	0.00	<u>3.00</u>	Not on track
		3.75			PC 3.4	Social Protection	10.00	<u>10.00</u>	On track
					PC 3.5	Food security and Nutrition	0.27	<u>3.00</u>	Not on track
					PC 3.6	Food Safety	3.33	<u>3.00</u>	On track
					PC 4.1	Agricultural GDP and Poverty Reduction	1.84	<u>4.75</u>	Not on track
4	Eradicating Poverty	3.34	<u>3.94</u>	Not on track	PC 4.2	Inclusive PPPs for commodity value chains	0.00	<u>3.00</u>	Not on track
	through Agriculture				PC 4.3	Youth job in agriculture	1.53	<u>3.00</u>	Not on track
					PC 4.4	Women participation in Agri-business	10.00	<u>5.00</u>	On track
5	Intra-African Trade in Agriculture Commodities and	1.69	<u>3.00</u>	Not on track	PC 5.1	Intra-African Trade in agriculture commodities and services	0.80	<u>3.00</u>	Not on track
	services				PC 5.2	Intra-African Trade Policies and institutional conditions	2.58	<u>3.00</u>	Not on track
6	Resilience to Climate	7.53	7.00	On track	PC 6.1	Resilience to climate related risks	8.39	<u>4.00</u>	On track
	Variability				PC 6.2	Investment in resilience building	6.67	<u>10.00</u>	Not on track
	Mutual				PC 7.1	Country capacity for evidence based planning, impl. and M&E	0.00	<u>3.00</u>	Not on track
7	Accountability for Actions and Results	6.10	<u>7.67</u>	Not on track	PC 7.2	Peer Review and Mutual Accountability	8.61	<u>10.00</u>	Not on track
					PC 7.3	Biennial Agriculture Review Process	9.69	<u>10.00</u>	Not on track
	0	verall Cou	ntry Score	5.3		Overall Progress		Not on tro	ack

Gabon

scores 4.00

/10 and is Not on track



			Country	Name		Gabon			
	Malabo	Commitmer	nts Areas (T)			Commitments Categor	ies (C)		
Vo.	Item	T-score out of 10	Minimum for 2019	T-Progress	No.	ltem	C-score out of 10	Minimum for 2019	C-Progress
					PC 1.1	Country CAADP Process	8.57	<u>10.00</u>	Not on track
1	Commitment to CAADP Process	8.63	<u>10.00</u>	Not on track	PC 1.2	CAADP based Cooperation, Partnership & Alliance	10.00	<u>10.00</u>	On track
	CAADF FIOLESS				PC 1.3	CAADP based Policy & Institutional Review/ Setting/ Support	7.33	<u>10.00</u>	Not on track
					PC 2.1	Public Expenditures to Agriculture	3.31	<u>10.00</u>	Not on track
2	Investment Finance	1.72	<u>10.00</u>	Not on track	PC 2.2	Domestic Private Sector Investment in Agriculture	-	-	0.0
2	in Agriculture	1.72	10.00	NOT ON TRUCK	PC 2.3	Foreign Private Sector Investment in Agriculture	-	1	0.0
					PC 2.4	Access to finance	0.14	<u>10.00</u>	Not on track
					PC 3.1	Access to Agriculture inputs and technologies	0.65	<u>8.25</u>	Not on track
					PC 3.2	Agricultural Productivity	0.43	<u>3.00</u>	Not on track
3	Ending Hunger	0.72	<u>5.04</u>	Not on track	PC 3.3	Post-Harvest Loss	0.00	<u>3.00</u>	Not on track
5	Linanig Hangel	0.72	5104	not on theth	PC 3.4	Social Protection	0.00	<u>10.00</u>	Not on track
					PC 3.5	Food security and Nutrition	0.00	<u>3.00</u>	Not on track
					PC 3.6	Food Safety	3.27	<u>3.00</u>	On track
					PC 4.1	Agricultural GDP and Poverty Reduction	2.50	<u>4.75</u>	Not on track
4	Eradicating Poverty	3.63	<u>3.94</u>	Not on track	PC 4.2	Inclusive PPPs for commodity value chains	2.00	<u>3.00</u>	Not on track
	through Agriculture	5.05			PC 4.3	Youth job in agriculture	0.00	<u>3.00</u>	Not on track
					PC 4.4	Women participation in Agri-business	10.00	<u>5.00</u>	On track
5	Intra-African Trade in Agriculture Commodities and	3.30	<u>3.00</u>	On track	PC 5.1	Intra-African Trade in agriculture commodities and services	0.00	<u>3.00</u>	Not on track
	services				PC 5.2	Intra-African Trade Policies and institutional conditions	6.60	<u>3.00</u>	On track
6	Resilience to Climate	4.89	7.00	Not on track	PC 6.1	Resilience to climate related risks	3.12	<u>4.00</u>	Not on track
	Variability	1.05			PC 6.2	Investment in resilience building	6.67	<u>10.00</u>	Not on track
	Mutual				PC 7.1	Country capacity for evidence based planning, impl. and M&E	1.09	<u>3.00</u>	Not on track
7	Accountability for Actions and Results	5.07	<u>7.67</u>	Not on track	PC 7.2	Peer Review and Mutual Accountability	4.72	<u>10.00</u>	Not on track
					PC 7.3	Biennial Agriculture Review Process	9.41	<u>10.00</u>	Not on track
	0	verall Cou	intry Score	4.0		Overall Progress		Not on tro	ack

а

4.95 /10 and is

Not on track

in implementing the Malabo Declaration on Agriculture transformation in Africa

Highlights of the 5 key areas of strong performance of the Country: 70.0% 1.8% 100.0% 133.3% 300.0% of farm, pastoral, for domestic food response to increase of increase of the and fisher price volatilty. spending needs supplied quality size of irrigated areas, from its households are on social agriculture inputs resilient to protection for to the total inputs value of the year climate and vulnerable social requirements for 2000. weather related groups, from the agriculture shocks. government commodities. budget. *Highlights of the 5 key areas that require country's attention:* 4.6% 0.2% 11.5% 27.8% 1.0 out of 5 of youth engaged of total agricultural growth rate of official in new job agricultural commodity value the proportion of development opportunities in research spending chains for which a **Minimum Dietary** assistance (ODA) agriculture value as a share of PPP is established Diversity-Women. disbursed to agriculture GDP. agriculture, chains. with strong linkage to against ODA smallholder commitments. agriculture. **Recommendations** 1. Gambia needs to increase agricultural research funding as a percentage of GDP to boost generation of better technologies in the agricultural sector. 2. Gambia should expand value chains in the economy to create job opportunities to take care of the youth and implement policies and strategies that can promote PPP that link small holder farmers to value chains of priority agricultural commodities.

scores

3. Gambia should promote initiatives to improve nutritional status to improve dietary diversity for women and children.

2019 Country	Scorecard f	for implementing	j Malabo E	Declaration
--------------	-------------	------------------	------------	-------------

Co CA	Malabo C ttem Commitment to CAADP Process Investment Finance In Agriculture	Commitment T-score out of 10 8.61 3.76	tts Areas (T) Minimum for 2019 <u>10.00</u> <u>10.00</u>	T-Progress Not on track	No. PC1.1 PC1.2 PC1.3	Commitments Categor Item Country CAADP Process CAADP based Cooperation, Partnership & Alliance CAADP based Policy & Institutional Review/ Setting/	ies (C) C-score out of 10 8.57 9.37	Minimum for 2019 <u>10.00</u> <u>10.00</u>	C-Progress Not on track Not on track
Co CA	Commitment to CAADP Process	of 10 8.61	for 2019 <u>10.00</u>		PC 1.1 PC 1.2 PC 1.3	Country CAADP Process CAADP based Cooperation, Partnership & Alliance	out of 10 8.57	for 2019 <u>10.00</u>	Not on track
CA	AADP Process			Not on track	PC 1.2 PC 1.3	CAADP based Cooperation, Partnership & Alliance			
CA	AADP Process			Not on track	PC 1.3		9.37	<u>10.00</u>	Not on track
Inv	nvestment Finance	3.76	<u>10.00</u>			CAADP based Policy & Institutional Review/ Setting/			
		3.76	<u>10.00</u>			Support	7.89	<u>10.00</u>	Not on track
		3.76	<u>10.00</u>		PC 2.1	Public Expenditures to Agriculture	3.88	<u>10.00</u>	Not on track
in	n Agriculture	5.70	10.00	Not on track	PC 2.2	Domestic Private Sector Investment in Agriculture	-	-	0.0
				NOT ON TRACK	PC 2.3	Foreign Private Sector Investment in Agriculture		1	0.0
					PC 2.4	Access to finance	3.65	<u>10.00</u>	Not on track
					PC 3.1	Access to Agriculture inputs and technologies	5.93	<u>8.25</u>	Not on track
					PC 3.2	Agricultural Productivity	0.00	<u>3.00</u>	Not on track
En	nding Hunger	4.24	<u>5.04</u>	Not on track	PC 3.3	Post-Harvest Loss	0.00	<u>3.00</u>	Not on track
					PC 3.4	Social Protection	10.00	<u>10.00</u>	On track
					PC 3.5	Food security and Nutrition	5.71	<u>3.00</u>	On track
					PC 3.6	Food Safety	3.81	<u>3.00</u>	On track
					PC 4.1	Agricultural GDP and Poverty Reduction	0.00	<u>4.75</u>	Not on track
	radicating Poverty	0.88	<u>3.94</u>	Not on track	PC 4.2	Inclusive PPPs for commodity value chains	2.00	<u>3.00</u>	Not on track
th	hrough Agriculture				PC 4.3	Youth job in agriculture	1.53	<u>3.00</u>	Not on track
					PC 4.4	Women participation in Agri-business	0.00	<u>5.00</u>	Not on track
in	ntra-African Trade n Agriculture Commodities and	3.67	<u>3.00</u>	On track	PC 5.1	Intra-African Trade in agriculture commodities and services	0.89	<u>3.00</u>	Not on track
se	ervices				PC 5.2	Intra-African Trade Policies and institutional conditions	6.45	<u>3.00</u>	On track
	tesilience to Climate	6.73	<u>7.00</u>	Not on track	PC 6.1	Resilience to climate related risks	6.79	<u>4.00</u>	On track
va	/ariability				PC 6.2	Investment in resilience building	6.67	<u>10.00</u>	Not on track
	/lutual				PC 7.1	Country capacity for evidence based planning, impl. and M&E	3.74	<u>3.00</u>	On track
	Accountability for Actions and Results	6.75	<u>7.67</u>	Not on track	PC 7.2	Peer Review and Mutual Accountability	6.94	<u>10.00</u>	Not on track
					PC 7.3	Biennial Agriculture Review Process	9.57	<u>10.00</u>	Not on track
	01	verall Cou	ntry Score	4.9		Overall Progress		Not on tro	ick

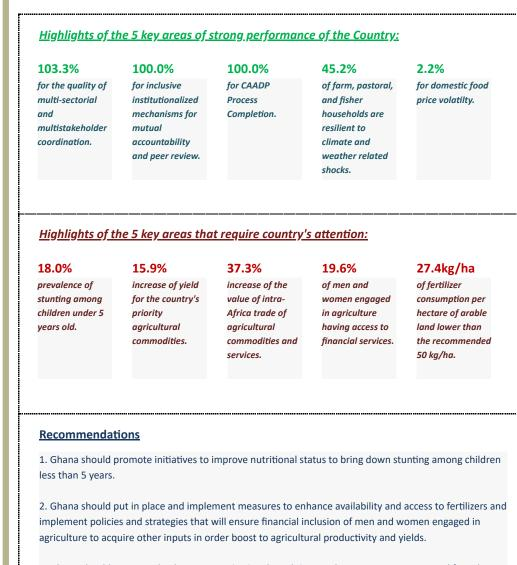
Ghana

6.67 /10 and is

On track

scores

in implementing the Malabo Declaration on Agriculture transformation in Africa



3. Ghana should create and enhance its institutional conditions and support systems to simplify and formalize the current trade practices to increase the value of intra-African trade in goods and services.

2019 Country	Scorecard f	for implement	ing Malabo	Declaration
--------------	-------------	---------------	------------	-------------

			Country	Name		Ghana			
	Malabo	Commitmen	its Areas (T)			Commitments Categor	ies (C)		
Io.	ltem	T-score out of 10	Minimum for 2019	T-Progress	No.	Item	C-score out of 10	Minimum for 2019	C-Progress
					PC 1.1	Country CAADP Process	10.00	<u>10.00</u>	On track
1	Commitment to CAADP Process	9.64	<u>10.00</u>	Not on track	PC 1.2	CAADP based Cooperation, Partnership & Alliance	10.00	<u>10.00</u>	On track
	CAADP Process				PC 1.3	CAADP based Policy & Institutional Review/ Setting/ Support	8.91	<u>10.00</u>	Not on track
					PC 2.1	Public Expenditures to Agriculture	8.07	<u>10.00</u>	Not on track
2	Investment Finance	5.01	<u>10.00</u>	Not on track	PC 2.2	Domestic Private Sector Investment in Agriculture	-	-	0.0
-	in Agriculture	5.01	10.00	Not on track	PC 2.3	Foreign Private Sector Investment in Agriculture	-	1	0.0
					PC 2.4	Access to finance	1.96	<u>10.00</u>	Not on track
					PC 3.1	Access to Agriculture inputs and technologies	6.25	<u>8.25</u>	Not on track
					PC 3.2	Agricultural Productivity	2.29	<u>3.00</u>	Not on track
3	Ending Hunger	3.05	5.04	Not on track	PC 3.3	Post-Harvest Loss	0.00	<u>3.00</u>	Not on track
		0.00			PC 3.4	Social Protection	5.77	<u>10.00</u>	Not on track
					PC 3.5	Food security and Nutrition	0.60	<u>3.00</u>	Not on track
					PC 3.6	Food Safety	3.40	<u>3.00</u>	On track
					PC 4.1	Agricultural GDP and Poverty Reduction	1.93	<u>4.75</u>	Not on track
4	Eradicating Poverty through Agriculture	6.02	<u>3.94</u>	On track	PC 4.2	Inclusive PPPs for commodity value chains	10.00	<u>3.00</u>	On track
	through Agriculture				PC 4.3	Youth job in agriculture	3.16	<u>3.00</u>	On track
					PC 4.4	Women participation in Agri-business	9.00	<u>5.00</u>	On track
5	Intra-African Trade in Agriculture Commodities and	4.43	<u>3.00</u>	On track	PC 5.1	Intra-African Trade in agriculture commodities and services	1.86	<u>3.00</u>	Not on track
	services				PC 5.2	Intra-African Trade Policies and institutional conditions	6.99	<u>3.00</u>	On track
6	Resilience to Climate Variability	9.44	<u>7.00</u>	On track	PC 6.1	Resilience to climate related risks	10.00	<u>4.00</u>	On track
	vanabiirty				PC 6.2	Investment in resilience building	8.87	<u>10.00</u>	Not on track
	Mutual				PC 7.1	Country capacity for evidence based planning, impl. and M&E	7.33	<u>3.00</u>	On track
7	Accountability for Actions and Results	9.07	<u>7.67</u>	On track	PC 7.2	Peer Review and Mutual Accountability	10.00	<u>10.00</u>	On track
					PC 7.3	Biennial Agriculture Review Process	9.90	<u>10.00</u>	Not on track
	0		n try Score Benchmark is			Overall Progress which is the minimum overall SCORE for a country		On trac	k

4.43

/10 and is Not on track

in implementing the Malabo Declaration on Agriculture transformation in Africa

2019 Country Scorecard for implementing Malabo Declaration

Highlights of the 5 key areas of strong performance of the Country: 211.5% 100.0% 310.8% 53.1% 98.8% for CAADP as food safety increase of the increase of proportion of value of intra-Process supplied quality moderate and systems Index Africa trade of Completion. agriculture inputs severe food (FSSI). agricultural to the total inputs insecurity in the commodities and requirements for population, based agriculture on the Food services. commodities. Insecurity Experience Scale. Highlights of the 5 key areas that require country's attention: 2.7% 20.2% 24.2% 53.2 3.8% of agriculture of public increase of yield response to as Index of land under for the country's agriculture spending needs capacity to sustainable land expenditure as a priority on social generate and use management share of agricultural protection for agriculture agriculture value commodities. vulnerable social statistical data practices. added. groups, from the and information. government budget. **Recommendations** 1. Guinea should increase the country's public expenditure as a share of agriculture value-added in order to meet the CAADP target of 19%. 2. Guinea should increase the budget lines on social protection as percentage of the total resource requirements for coverage of the vulnerable social groups. 3. Guinea should promote initiatives to ensure that at least 30% of agricultural land is placed under sustainable land and water management, and increase in yields and productivity.

Guinea **Country Name** Malabo Commitments Areas (T) Commitments Categories (C) T-score o C-score No. ltem T-Progress Item C-Progress No of 10 out of 10 for 201 for 2019 PC 1.1 ountry CAADP Process 10.00 10.00 On track ment to PC 1.2 CAADP based Cooperation, Partnership & Alliance 8.23 10.00 ot on trac 8.37 10.00 Not on track AADP Process CAADP based Policy & Institutional Review/ Setting/ PC 1.3 6 90 10.00 lot on track innor PC 2.1 Public Expenditures to Agriculture 4 74 10.00 Not on track PC 2.2 omestic Private Sector Investment in Agriculture 0.0 estment Fina 2.12 10.00 Not on track n Agriculture PC 2.3 oreign Private Sector Investment in Agriculture 0.0 PC 2.4 ccess to finance 0.00 10.00 Not on track 3.50 PC 3.1 ccess to Agriculture inputs and technologies 8.25 Not on track PC 3.2 Agricultural Productivity 0.67 <u>3.00</u> Not on track 0.00 PC 3.3 ost-Harvest Loss <u>3.00</u> Not on track Ending Hunger 1.89 5.04 Not on track 3 PC 3.4 2.42 ocial Protection 10.00 Not on track PC 3.5 ood security and Nutrition 1.43 3.00 Not on track PC 3.6 ood Safety 3.29 <u>3.00</u> On track PC 4.1 Agricultural GDP and Poverty Reduction 0.98 4.75 Not on track PC 4.2 clusive PPPs for commodity value chain 0.00 Not on track 3.00 Eradicating Pover Not on track 0.24 <u>3.94</u> rough Agricultu 0.00 PC 4.3 outh iob in agriculture 3.00 Not on track PC 4.4 omen participation in Agri-business 0.00 <u>5.00</u> Not on track Intra-African Trade ntra-African Trade in agriculture commodities and 10.00 PC 5.1 On track <u>3.00</u> in Agriculture rvices 6.08 <u>3.00</u> On track ommodities and ervices PC 5.2 tra-African Trade Policies and institutional conditions 2.15 <u>3.00</u> Not on track 4.49 PC 6.1 esilience to climate related risks 4.00 On track esilience to Cli 5.58 7.00 Not on track ariability/ 6.67 PC 6.2 estment in resilience building 10.00 Not on track Country capacity for evidence based planning, impl. an PC 7.1 2.48 3.00 Not on track 6.72 Accountability for 7.67 Not on track PC 7.2 9.44 eer Review and Mutual Accountability lot on track 10.00 ctions and Result PC 7.3 8.24 iennial Agriculture Review Process 10.00 Not on track **Overall Country Score** 4.43 **Overall Progress** Not on track The 2019 Benchmark is 6.66 which is the minimum overall SCORE for a country to be on track in 2019.


Guinea-Bissau

2.49 /10 and is

scores

Not on track

in implementing the Malabo Declaration on Agriculture transformation in Africa



1. Guinea Bissau should drastically increase and sustain its public expenditure in the agriculture sector in order to meet the CAADP target of 10% of the national budget and ensure that ODA committed is fully disbursed.

2. Guinea Bissau should promote initiatives of building resilience and ensure adequate budget lines to enhance and respond to climate resilience building strategies to climate related risks

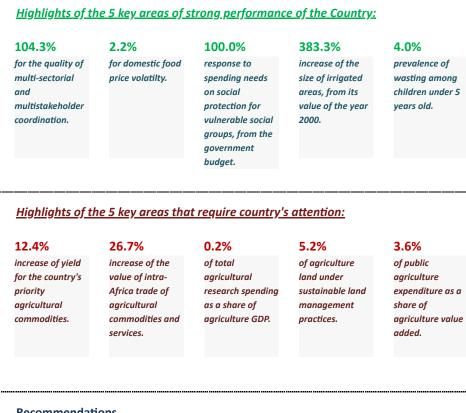
3. Guinea Bissau should implement policies and strategies to sustain annual agricultural GDP growth of at least 6%.

		Со	untry Nam	ne		Guinea-Bissau			
	Malabo	Commitmer	nts Areas (T)			Commitments Categor	ies (C)		
Io.	Item	T-score out of 10	Minimum for 2019	T-Progress	No.	Item	C-score out of 10	Minimum for 2019	C-Progress
					PC 1.1	Country CAADP Process	7.14	<u>10.00</u>	Not on track
1	Commitment to CAADP Process	4.79	<u>10.00</u>	Not on track	PC 1.2	CAADP based Cooperation, Partnership & Alliance	0.00	<u>10.00</u>	Not on track
	CAADF FIOLESS				PC 1.3	CAADP based Policy & Institutional Review/ Setting/ Support	7.22	<u>10.00</u>	Not on track
					PC 2.1	Public Expenditures to Agriculture	2.38	<u>10.00</u>	Not on track
2	Investment Finance	1.19	<u>10.00</u>	Not on track	PC 2.2	Domestic Private Sector Investment in Agriculture	-	4	0.0
2	in Agriculture	1.19	10.00	NOT ON TRUCK	PC 2.3	Foreign Private Sector Investment in Agriculture	-	4	0.0
					PC 2.4	Access to finance	0.00	<u>10.00</u>	Not on track
					PC 3.1	Access to Agriculture inputs and technologies	0.05	<u>8.25</u>	Not on track
					PC 3.2	Agricultural Productivity	0.28	<u>3.00</u>	Not on track
3	Ending Hunger	0.38	5.04	Not on track	PC 3.3	Post-Harvest Loss	0.00	<u>3.00</u>	Not on track
					PC 3.4	Social Protection	0.00	<u>10.00</u>	Not on track
					PC 3.5	Food security and Nutrition	0.00	<u>3.00</u>	Not on track
					PC 3.6	Food Safety	1.97	<u>3.00</u>	Not on track
					PC 4.1	Agricultural GDP and Poverty Reduction	0.79	<u>4.75</u>	Not on track
4	Eradicating Poverty through Agriculture	0.20	<u>3.94</u>	Not on track	PC 4.2	Inclusive PPPs for commodity value chains	0.00	<u>3.00</u>	Not on track
	through Agriculture				PC 4.3	Youth job in agriculture	0.00	<u>3.00</u>	Not on track
					PC 4.4	Women participation in Agri-business	0.00	<u>5.00</u>	Not on track
5	Intra-African Trade in Agriculture Commodities and	3.52	<u>3.00</u>	On track	PC 5.1	Intra-African Trade in agriculture commodities and services	0.00	<u>3.00</u>	Not on track
	services				PC 5.2	Intra-African Trade Policies and institutional conditions	7.05	<u>3.00</u>	On track
6	Resilience to Climate	3.33	<u>7.00</u>	Not on track	PC 6.1	Resilience to climate related risks	0.00	<u>4.00</u>	Not on track
	Variability				PC 6.2	Investment in resilience building	6.67	<u>10.00</u>	Not on track
	Mutual				PC 7.1	Country capacity for evidence based planning, impl. and M&E	3.03	<u>3.00</u>	On track
7	Accountability for Actions and Results	3.99	<u>7.67</u>	Not on track	PC 7.2	Peer Review and Mutual Accountability	0.00	<u>10.00</u>	Not on track
					PC 7.3	Biennial Agriculture Review Process	8.96	<u>10.00</u>	Not on track
	0	verall Cou	intry Score	2.4	-	Overall Progress		Not on tro	ack

4.88 scores

/10 and is Not on track in implementing the Malabo Declaration on Agriculture transformation in Africa

2019 Country Scorecard for implementing Malabo Declaration



Recommendations

1. Kenya was able to improve its overall country score since the last BR round, however, the country should increase its public agricutural expenditure as a share agriculture of agriculture value-added in order to meet the CAADP target of 19% and allocate sufficient funds to support agriculture research in line with the Malabo Declaration target of at least 1% of AgGDP.

2. The country should implement policies and programmes that would ensure increase in the share of agricultural land under sustainable land management practices.

3. The government should implement policies that would help to expand Intra Africa Trade of agricultural commodities and services to meet the target of 200% in 2025.

			Country	Name		Kenya			
	Malabo (Commitmer	nts Areas (T)			Commitments Categor	ries (C)		
No.	ltem	T-score out of 10	Minimum for 2019	T-Progress	No.	Item	C-score out of 10	Minimum for 2019	C-Progress
					PC 1.1	Country CAADP Process	8.57	<u>10.00</u>	Not on track
1	Commitment to CAADP Process	9.15	<u>10.00</u>	Not on track	PC 1.2	CAADP based Cooperation, Partnership & Alliance	10.00	<u>10.00</u>	On track
	CARDI FIOLESS				PC 1.3	CAADP based Policy & Institutional Review/ Setting/ Support	8.89	<u>10.00</u>	Not on track
					PC 2.1	Public Expenditures to Agriculture	4.98	<u>10.00</u>	Not on track
2	Investment Finance	6.95	<u>10.00</u>	Not on track	PC 2.2	Domestic Private Sector Investment in Agriculture	4	-	0.0
-	in Agriculture	0.55	10100	not on that	PC 2.3	Foreign Private Sector Investment in Agriculture	-	1	0.0
					PC 2.4	Access to finance	8.93	<u>10.00</u>	Not on track
					PC 3.1	Access to Agriculture inputs and technologies	4.93	<u>8.25</u>	Not on track
					PC 3.2	Agricultural Productivity	3.75	<u>3.00</u>	On track
3	Ending Hunger	4.04	<u>5.04</u>	Not on track	PC 3.3	Post-Harvest Loss	0.02	<u>3.00</u>	Not on track
					PC 3.4	Social Protection	10.00	<u>10.00</u>	On track
					PC 3.5	Food security and Nutrition	2.63	<u>3.00</u>	Not on track
					PC 3.6	Food Safety	2.92	<u>3.00</u>	Not on track
					PC 4.1	Agricultural GDP and Poverty Reduction	1.50	<u>4.75</u>	Not on track
4	Eradicating Poverty through Agriculture	0.38	<u>3.94</u>	Not on track	PC 4.2	Inclusive PPPs for commodity value chains	0.00	<u>3.00</u>	Not on track
					PC 4.3	Youth job in agriculture Women participation in Agri-business	0.00	<u>3.00</u>	Not on track
	Intra-African Trade in Agriculture				PC 5.1	Intra-African Trade in agriculture commodities and services	1.34	<u>5.00</u> <u>3.00</u>	Not on track
5	Commodities and services	4.77	<u>3.00</u>	On track	PC 5.2	Intra-African Trade Policies and institutional conditions	8.20	<u>3.00</u>	On track
	Resilience to Climate				PC 6.1	Resilience to climate related risks	0.87	<u>4.00</u>	Not on track
6	Variability	4.23	<u>7.00</u>	Not on track	PC 6.2	Investment in resilience building	7.60	<u>10.00</u>	Not on track
	Mutual				PC 7.1	Country capacity for evidence based planning, impl. and M&E	0.00	<u>3.00</u>	Not on track
7	Accountability for Actions and Results	4.65	<u>7.67</u>	Not on track	PC 7.2	Peer Review and Mutual Accountability	4.17	<u>10.00</u>	Not on track
					PC 7.3	Biennial Agriculture Review Process	9.79	<u>10.00</u>	Not on track
	0	verall Cou	intry Score	4.8	8	Overall Progress	Ľ	Not on tro	ack
		The 2019 E	Benchmark is			which is the minimum overall SCORE for a country t	to be on track	a in 2019.	

Lesotho

scores

/10 and is Not on track

in implementing the Malabo Declaration on Agriculture transformation in Africa

100.0%	3.5%	49.4%		
official development assistance (ODA) disbursed to agriculture, against ODA commitments.	prevalence of wasting among children under 5 years old.	as food safety systems Index (FSSI).		
<u>Highlights of th</u> 9.7%	<u>he 5 key areas than</u> 6.5%	t require country'	<u>s attention:</u> 28.1 _{out of 100}	58.9
prevalence of	of youth engaged	of public	as trade	as Index of
underweight	in new job	agriculture	facilitation Index	capacity to
among children under 5 years old.	opportunities in agriculture value chains.	expenditure as a share of total public expenditure.	(TFI).	generate and use agriculture statistical data and information.
<u>Recommendat</u>	ions			
•	enced a decrease in its penditure in the agrice			•
	put in place and imple odities to meet the C/		-	intra Africa trade i
agricultural comm	Ilso advised to implem	ent policies that wou	Ild help to reduce the	prevalence of

3.26

Numberof dialof dialfor 2019of dialof dialout of dialout of dialout of dialout of dial1Commitmen to CADP Process6.5710.00And the track $P(1.1)$ Country CAAPP Process4.2910.00Net on track2Investment Finance in Agriculture6.5710.00Net on track $P(1.1)$ CAAPP based Cooperation, Partnership & Alliance9.8010.00Net on track2Investment Finance in Agriculture3.5710.00Net on track $P(2.1)$ Vulic Expenditures to Agriculture7.1410.00Net on track710.00Net on track $P(2.1)$ Vulic Expenditures to Agriculture7.1410.00Net on track710.00Net on track $P(2.1)$ Foreige Private Sector Investment in Agriculture7.1410.00Net on track710.00Net on track $P(2.2)$ Foreige Private Sector Investment in Agriculture7.1410.00Net on track710.00Net on track $P(2.2)$ Foreige Private Sector Investment in Agriculture7.1410.00Net on track710.00Net on track $P(2.2)$ Foreige Private Sector Investment in Agriculture7.1410.00Net on track710.00Net on track $P(2.2)$ Foreige Private Sector Investment in Agriculture1.848.25Net on track710.00Net on track $P(2.2)$ Foreidal Private Sector Investment in Agriculture1.80Not on track <th></th> <th></th> <th></th> <th>Country I</th> <th>Name</th> <th></th> <th>Lesotho</th> <th></th> <th></th> <th></th>				Country I	Name		Lesotho			
i.e. i.e. <th< th=""><th></th><th>Malabo</th><th>Commitmen</th><th>ts Areas (T)</th><th></th><th></th><th>Commitments Categor</th><th>ies (C)</th><th></th><th></th></th<>		Malabo	Commitmen	ts Areas (T)			Commitments Categor	ies (C)		
I Commitment to CAADP Process 6.57 10.00 Not on track FL12 CAADP Exact Cooperation, Partnership & Alliance 9.80 10.00 Not on track 2 Investment Finance in Agriculture 3.57 10.00 Not on track FC12 CAADP Exact Cooperation, Partnership & Alliance 9.80 10.00 Not on track 2 Investment Finance in Agriculture 3.57 10.00 Not on track FC22 Denesit Private Sector Investment in Agriculture - 1 0.00 Not on track 3 Ending Hunger 0.79 2.00 Not on track FC22 Denesit Private Sector Investment in Agriculture - 1 0.00 1.000 Not on track 4 Ending Hunger 0.79 2.00 Not on track FC33 Agricultural Productivity 0.00 2.00 Not on track 7 Additional Agriculture FC34 Agricultural Productivity 0.00 2.00 Not on track 7 Additional Agriculture FC34 Agriculture Route Private Sector Investment in Agriculture 1.59 2.00	No.	Item			T-Progress	No.	Item			C-Progress
1 CAAD P Process 6.5 / 2000 Not on track r CAAD P Process 6.5 / 2000 Not on track PC.13 CAAD P based Policy & institutional Review/ Setting/ 5.63 1.000 Not on track r Investment Finance 3.57 10.00 Not on track PC.23 Pablic Expenditures to Apriculture 7.14 20.00 Not on track r Investment Finance 3.57 10.00 Not on track PC.23 Foreign Private Sector Investment in Agriculture - 1 0.0 RC23 Foreign Private Sector Investment in Agriculture - 1 0.0 Not on track RC24 Access to finance 0.00 10.00 Not on track PC.13 Access to Agriculture Inputs and technologies 1.48 8.225 Not on track RC31 Access to Agriculture Inputs and technologies 1.48 8.225 Not on track PC.13 Foreid security and Nutrition 1.59 3.00 Not on track PC.14 Foreid security and Nutrition 1.59 3.00 Not on track PC.14						PC 1.1	Country CAADP Process	4.29	<u>10.00</u>	Not on track
Induction Induction <thinduction< th=""> Induction <th< td=""><td>1</td><td></td><td>6.57</td><td><u>10.00</u></td><td>Not on track</td><td>PC 1.2</td><td>CAADP based Cooperation, Partnership & Alliance</td><td>9.80</td><td><u>10.00</u></td><td>Not on track</td></th<></thinduction<>	1		6.57	<u>10.00</u>	Not on track	PC 1.2	CAADP based Cooperation, Partnership & Alliance	9.80	<u>10.00</u>	Not on track
2 Investment Finance Agriculture 3.57 10.00 Not on track PC 22 Domestic Private Sector Investment in Agriculture 1 0.0 3 Index Private Sector Investment in Agriculture . . 0.0 0.00 0.00 0.00 0.00 0.00 0.00 0.00 0.00 0.00 0.00 0.00 0.00 0.00 0.00 0.00 0.00 0.00 0.00 0.00 0.00 0.00 0.00 0.00 0.00 0.00 0.00 0.00 0.00 0.00 0.00 0.00 0.00 0.00 0.00 0.00 0.00 0.00 0.00 0.00 0.00 0.00 0.00 0.00 0.00 0.00 0.00 0.00 0.00 0.00 0.00 0.00 0.00 0.00 0.00 0.00 0.00 0.00 0.00 0.00 0.00 0.00 0.00 0.00 0.00 0.00 0.00 0.00 0.00 0.00 0.00 0.00 0.00 0.00 </td <td></td> <td>CARDI FIOLESS</td> <td></td> <td></td> <td></td> <td>PC 1.3</td> <td></td> <td>5.63</td> <td><u>10.00</u></td> <td>Not on track</td>		CARDI FIOLESS				PC 1.3		5.63	<u>10.00</u>	Not on track
1 1 1 0 0 0 0 0 0 0 0 0 0 0 0 0 0 0 0 0 0 0 0 0 0 0 0 0 0 0 0 0 0 0 0 0 0 0 0 0 0 0 0 0 0 0 0 0 0 0 0 0 0 0 0 0 0 0 0 0 0 0 0 0 0 0 0 0 0 0 0 0 0 0 0 0 0 0 0 0 0 0 0 0 0 0 0 0 0 0 0 0 0 0 0 0 0 0 0 0 0 0 0 0 0 0 0						PC 2.1	Public Expenditures to Agriculture	7.14	<u>10.00</u>	Not on track
in Agriculture in Agriculture - 1: 0.0 in Agriculture - 1: 0.0 PC2.3 foreign Private Sector Investment in Agriculture 0.00 10.00 Not on track PC2.4 Access to finance 0.00 10.00 10.00 Not on track PC3.4 Access to Agriculture Inputs and technologies 1.48 6.25 Not on track PC3.4 Agriculture Inputs and technologies 1.48 6.20 Not on track PC3.4 Agriculture Inputs and technologies 1.48 6.25 Not on track PC3.4 Agriculture Inputs and technologies 1.48 6.20 Not on track PC3.4 Agriculture Inputs and technologies 1.48 6.20 Not on track PC3.4 Agriculture Inputs and technologies 1.48 6.20 Not on track PC3.4 Agriculture Inputs and technologies 1.59 3.00 Not on track PC3.4 Social Protection 0.00 3.00 Not on track PC4.4 Agriculture Inputs and Nutrition 0.00 4.25 Not on track PC4.4 No	,	Investment Finance	3 57	10.00	Not on track	PC 2.2	Domestic Private Sector Investment in Agriculture	-	4	0.0
3 Intra-African Trade in Agriculture frican finder 0.70 3.00 3.00 4.21 Not on track 4 Ending Hunger 0.79 5.04 Not on track PC 3.1 Access to Agriculture Inputs and technologies 1.48 4.22 Not on track 9.3 Ending Hunger 0.79 5.04 PC 3.1 Access to Agriculture Inputs and technologies 1.48 4.22 Not on track 9.4 Ending Hunger 0.79 5.04 Not on track PC 3.2 Agricultural Productivity 0.00 3.00 Not on track 9.4 Endicating Powerty through Agriculture 0.54 3.04 Not on track PC 3.6 Food Safety 1.65 3.00 Not on track 9 Endicating Powerty through Agriculture 0.54 3.04 Not on track PC 4.1 Agricultural GDP and Powerty Reduction 0.00 4.20 Not on track 5 Intra-African Trade in Agriculture 0.70 3.00 Not on track PC 4.1 Agriculture Commodities and services 0.00 3.00 Not on track 6 Resilience to Climate in Agriculture Variability 4.31 Z.00 Not	-	in Agriculture	5.57			PC 2.3	Foreign Private Sector Investment in Agriculture	-	2	0.0
3 Ending Hunger 0.79 5.04 Not on track PC3.2 Agricultural Productivity 0.00 3.00 Not on track 9.3 Ending Hunger 0.79 5.04 Not on track PC3.3 Post-Harvest Loss 0.00 3.00 Not on track PC3.4 Social Protection 0.00 1.59 3.00 Not on track PC3.4 Social Protection 0.00 1.59 3.00 Not on track PC3.5 Food Safety 1.65 3.00 Not on track PC3.6 Food Safety 1.65 3.00 Not on track PC3.6 Food Safety 1.65 3.00 Not on track PC3.6 Food Safety 1.65 3.00 Not on track PC4.1 Agricultural GDP and Poverty Reduction 0.00 4.27 Not on track PC4.3 Not on track PC4.4 Norte on track PC4.4 Norte on track PC4.3 industry Poly for commodities and instruction in Agri-business 0.00 3.00 Not on track						PC 2.4	Access to finance	0.00	<u>10.00</u>	Not on track
3 Ending Hunger 0.79 5.04 Not on track PC33 Post-Harvest Loss 0.00 3.00 Not on track PC33 Post-Harvest Loss 0.00 3.00 Not on track PC34 Social Protection 0.00 3.00 Not on track PC34 Social Protection 0.00 10.00 Not on track PC34 Social Protection 0.00 10.00 Not on track PC34 Social Protection 0.00 4.00 Not on track PC34 Food security and Nutrition 1.59 3.00 Not on track PC34 Agricultural GDP and Poverty Reduction 0.00 4.25 Not on track PC42 Inclusive PPPs for commodity value chains 0.00 3.00 Not on track PC44 Women participation in Agri-business 0.00 3.00 Not on track PC44 Women participation in Agri-business 0.00 3.00 Not on track PC44 Women participation in Agri-business 0.00 3.00 Not on track PC44 Women participation in Agri-business 0.00 3.00						PC 3.1	Access to Agriculture inputs and technologies	1.48	<u>8.25</u>	Not on track
3 Ending Hunger 0.79 5.04 Not on track PC 34 Social Protection 0.00 10.00 Not on track PC 34 Social Protection 0.00 10.00 Not on track PC 35 Food security and Nutrition 1.59 3.00 Not on track PC 35 Food security and Nutrition 1.59 3.00 Not on track PC 35 Food security and Nutrition 1.59 3.00 Not on track PC 36 Food Safety 1.65 3.00 Not on track PC 36 Food Safety 1.65 3.00 Not on track PC 41 Agricultural GDP and Poverty Reduction 0.00 4.25 Not on track PC 42 Inclusive PPPs for commodity value chains 0.00 3.00 Not on track PC 42 Inclusive PPPs for commodity value chains 0.00 3.00 Not on track PC 42 Not on track PC 42 inclusive PPPs for commodity value chains 0.00 3.00 Not on track PC 42 Inclusive PPPs for commodity value chains 0.00 3.00 Not on track PC 43 You thy job in agriculture 2.15 3.00 Not on track PC 51 Intra-African Trade Policies and institutional conditions						PC 3.2	Agricultural Productivity	0.00	<u>3.00</u>	Not on track
4 Fradicating Poverty through Agriculture 0.70 3.00 Auton track 5 Fradicating Poverty through Agriculture 0.54 3.00 Auton track 6 Resilience to Climate Variability for Accountability f	3	Ending Hunger	0.79	<u>5.04</u>	Not on track	PC 3.3	Post-Harvest Loss	0.00	<u>3.00</u>	Not on track
4 Eradicating Poverty through Agriculture 0.54 3.94 Not on track PC4.1 PC4.1 Agriculture 0.00 4.25 Not on track PC4.2 5 Eradicating Poverty through Agriculture 0.54 3.94 Not on track PC4.1 PC4.1 Agriculture 0.00 4.25 Not on track PC4.2 5 Intra-African Trade in Agriculture 0.70 3.00 Not on track PC4.4 Women participation in Agri-business 0.00 3.00 Not on track 6 Resilience to Climate Variability for Actions and Results 4.31 7.00 Not on track PC4.1 PC4.1 Resilience to climate PC4.2 1.65 3.00 Not on track 7 Mutual Accountability for Actions and Results 6.30 Z.67 Not on track PC3.1 PC3.1 Country capacity for evidence based planning, impl. and RE 2.84 3.00 Not on track 7 Mutual Accountability for Actions and Results 2.67 Not on track PC3.1 PC3.1 Guarty capacity for evidence based planning, impl. and RE 2.84 3.00 Not on track 7 Mutual Accountability for Actions and Results 6.30 Z.67						PC 3.4	Social Protection	0.00	<u>10.00</u>	Not on track
4 Eradicating Poverty through Agriculture 0.54 3.94 PC 4.1 Agricultural GDP and Poverty Reduction 0.00 4.75 Not on track PC 4.2 inclusive PPPs for commodity value chains 0.00 3.00 Not on track PC 4.2 inclusive PPPs for commodity value chains 0.00 3.00 Not on track PC 4.3 Youth job in agriculture 2.15 3.00 Not on track PC 4.4 Women participation in Agri-business 0.00 5.00 Not on track pc 5.1 intra-African Trade in agriculture commodities and services 0.00 3.00 Not on track pc 5.2 intra-African Trade Policies and institutional conditions 1.41 3.00 Not on track pc 6.1 Resilience to Climate variability 4.31 2.00 Not on track PC 6.1 Resilience to indice track risks 1.96 4.00 Not on track r Mutual Accountability for Actions and Results 6.630 Z.62 Not on track PC 7.1 Country capacity for evidence based planning, impl. and 2.84 3.00 Not on track r Mutual Accountability for Actions and Results 6.6						PC 3.5	Food security and Nutrition	1.59	<u>3.00</u>	Not on track
4 Eradicating Poverty through Agriculture 0.54 3.94 Not on track PC 4.2 inclusive PPPs for commodity value chains 0.00 3.00 Not on track 7 Intra-African Trade in Agriculture 0.70 3.00 Not on track PC 5.1 intra-African Trade in agriculture commodities and services 0.00 3.00 Not on track 5 Intra-African Trade in Agriculture services 0.70 3.00 Not on track PC 5.1 intra-African Trade in agriculture commodities and services 0.00 3.00 Not on track 6 Resilience to Climate variability 4.31 Z.00 Not on track PC 6.1 Resilience to climate related risks 1.96 4.00 Not on track 7 Mutual Accountability for Actions and Results 6.30 Z.62 Not on track PC 7.1 Country capacity for evidence based planning, impl. and Resilience building 2.84 3.00 Not on track 7 Mutual Accountability for Actions and Results 6.30 Z.62 Not on track PC 7.1 Country capacity for evidence based planning, impl. and Resilience building 2.84 3.00 Not on track 7 Mutual<						PC 3.6	Food Safety	1.65	<u>3.00</u>	Not on track
4 Eradicating Poverty through Agriculture 0.54 3.94 Not on track PC4.3 PC4.3 Youth job in agriculture 2.15 3.00 Not on track 5 Intra-African Trade in Agriculture services 0.70 3.00 Not on track PC5.1 Intra-African Trade in agriculture commodities and services 0.00 5.00 Not on track 5 Commodities and services 0.70 3.00 Not on track PC5.1 Intra-African Trade in agriculture commodities and services 0.00 3.00 Not on track 6 Resilience to Climate Variability 4.31 7.00 Not on track PC 6.1 Resilience to climate related risks 1.96 4.00 Not on track 7 Mutual Accountability for Actions and Results 6.30 Z.67 Not on track PC 7.1 Country capacity for evidence based planning, impl. and M&E 2.84 3.00 Not on track 7 Mutual Accountability for Actions and Results 6.630 Z.67 Not on track PC 7.2 Pcer Review and Mutual Accountability 6.94 10.00 Not on track PC 7.3 Biennial Agriculture Review Process 9.13 10.00 </td <td></td> <td></td> <td></td> <td></td> <td></td> <td>PC 4.1</td> <td>Agricultural GDP and Poverty Reduction</td> <td>0.00</td> <td><u>4.75</u></td> <td>Not on track</td>						PC 4.1	Agricultural GDP and Poverty Reduction	0.00	<u>4.75</u>	Not on track
r r r r r r r r r r r r r r r r r r r r r r r r r r r r r r r r r r r r r r r r r r r r r r r r r r r r r r r r r r r r r r r r r r r r r r r r r r r r r r r r r r r r r r r r r r r r r r r r r r r r r r r r r r r r r r r r r r r r r r r r r r r r r r r r r r r r r r r r <td>4</td> <td></td> <td>0.54</td> <td><u>3.94</u></td> <td>Not on track</td> <td>PC 4.2</td> <td>Inclusive PPPs for commodity value chains</td> <td>0.00</td> <td><u>3.00</u></td> <td>Not on track</td>	4		0.54	<u>3.94</u>	Not on track	PC 4.2	Inclusive PPPs for commodity value chains	0.00	<u>3.00</u>	Not on track
s Intra-African Trade in Agriculture commodities and services 0.70 3.00 Not on track PC 5.1 Intra-African Trade in agriculture commodities and services 0.00 3.00 Not on track 6 Resilience to Climate Variability 4.31 7.00 Not on track PC 6.1 Resilience to climate related risks 1.96 4.00 Not on track 7 Mutual Accountability for Actions and Results 6.30 Z.62 Not on track PC 7.1 Country capacity for evidence based planning, impl. and Ma&E 2.84 3.00 Not on track 7 Mutual Accountability for Actions and Results 2.63 Z.62 Not on track PC 7.1 Country capacity for evidence based planning, impl. and Ma&E 2.84 3.00 Not on track		tinougii Agriculture				PC 4.3	Youth job in agriculture	2.15	<u>3.00</u>	Not on track
5 in Agriculture commodifies and services 0.70 3.00 Not on track PC 5.1 services 0.00 3.00 Not on track 6 Resilience to Climate Variability 4.31 Z.00 Not on track PC 6.1 Resilience to climate related risks 1.96 4.00 Not on track 7 Mutual Accountability for Actions and Results 6.30 Z.62 Not on track PC 7.1 Country capacity for evidence based planning, impl. and Mate 2.84 3.00 Not on track PC 7.3 Biennial Agriculture Review Process 9.13 10.00 Not on track						PC 4.4	Women participation in Agri-business	0.00	<u>5.00</u>	Not on track
6 Resilience to Climate Variability 4.31 Z.00 Not on track 7 Mutual Accountability for Actions and Results 6.30 Z.62 Not on track PC 1.1 Country capacity for evidence based planning, impl. and M&E 2.84 3.00 Not on track PC 7.1 Country capacity for evidence based planning, impl. and Accountability for Actions and Results 6.30 Z.62 Not on track PC 7.2 Peer Review and Mutual Accountability 6.94 10.00 Not on track PC 7.3 Biennial Agriculture Review Process 9.13 10.00 Not on track	5	in Agriculture	0.70	<u>3.00</u>	Not on track	PC 5.1		0.00	<u>3.00</u>	Not on track
6 Resilience to Climate Variability 4.31 7.00 Not on track 7 Mutual Accountability for Actions and Results 6.30 7.62 Not on track PC 7.1 Country capacity for evidence based planning, impl. and M&E 2.84 3.00 Not on track PC 7.2 Per Review and Mutual Accountability 6.94 10.00 Not on track PC 7.3 Biennial Agriculture Review Process 9.13 10.00 Not on track		services				PC 5.2	Intra-African Trade Policies and institutional conditions	1.41	<u>3.00</u>	Not on track
Mutual Accountability for Actions and Results 6.30 Z.67 Mot on track PC 7.1 PC 7.1 Country capacity for evidence based planning, impl. and M&E 2.84 3.00 Not on track PC 7.2 PC 7.2 PC 7.2 PC 7.2 PC 7.2 PC 7.3 Biennial Agriculture Review Process 9.13 10.00 Not on track	6		4.31	<u>7.00</u>	Not on track	PC 6.1	Resilience to climate related risks	1.96	<u>4.00</u>	Not on track
7 Mutual Accountability for Actions and Results 6.30 Z.62 Not on track PC 7.2 Peer Review and Mutual Accountability 6.94 10.00 Not on track PC 7.3 Biennial Agriculture Review Process 9.13 10.00 Not on track		vandunity				PC 6.2	Investment in resilience building	6.67	<u>10.00</u>	Not on track
Actions and Results PC 7.2 Peer Review and Mutual Accountability 6.94 10.00 Not on track PC 7.3 Biennial Agriculture Review Process 9.13 10.00 Not on track						PC 7.1		2.84	<u>3.00</u>	Not on track
	7		6.30	<u>7.67</u>	Not on track	PC 7.2	Peer Review and Mutual Accountability	6.94	<u>10.00</u>	Not on track
Overall Country Score 3.26 Overall Progress Not on track						PC 7.3	Biennial Agriculture Review Process	9.13	<u>10.00</u>	Not on track
		0	verall Cou	ntry Score			Overall Progress		Not on tro	ack

Liberia

scores

3.05

/10 and is Not on track

in implementing the Malabo Declaration on Agriculture transformation in Africa

102.0%	136.8%	6.0%	4.8%	47.0%
for the quality of multi-sectorial and multistakeholder coordination.	increase of agricultural value added per arable land.	annual growth of the agriculture value added (agricultural GDP).	prevalence of wasting among children under 5 years old.	as food safety systems Index (FSSI).
	<u>he 5 key areas tha</u> 1.2%	<u>t require country's</u> 11.0%	<u>attention:</u> 33.3%	47.6%
Highlights of the 2.2% of public agriculture expenditure as a share of agriculture value added.				47.6% official development assistance (OD disbursed to agriculture, against ODA

2. Liberia government should increase spending on resilience building initiatives to protect rural and vulnerable populations to meet the CAADP/Malabo target of 100% by 2025.

3. The country should put in place strategies and measure to improve on the proportion of children who meet the minimum acceptable diet to achieve the target of 50% by 2025.

			Country	Name		Liberia			
	Malabo (Commitmer	its Areas (T)			Commitments Categor	ies (C)		
lo.	Item	T-score out of 10	Minimum for 2019	T-Progress	No.	Item	C-score out of 10	Minimum for 2019	C-Progress
					PC 1.1	Country CAADP Process	8.57	<u>10.00</u>	Not on track
1	Commitment to CAADP Process	8.42	<u>10.00</u>	Not on track	PC 1.2	CAADP based Cooperation, Partnership & Alliance	10.00	<u>10.00</u>	On track
	CAADF FIOLESS				PC 1.3	CAADP based Policy & Institutional Review/ Setting/ Support	6.69	<u>10.00</u>	Not on track
					PC 2.1	Public Expenditures to Agriculture	2.38	<u>10.00</u>	Not on track
,	Investment Finance	1.48	<u>10.00</u>	Not on track	PC 2.2	Domestic Private Sector Investment in Agriculture	-	-	0.0
•	in Agriculture	1.40	10.00	Not on thatk	PC 2.3	Foreign Private Sector Investment in Agriculture	-	1	0.0
					PC 2.4	Access to finance	0.58	<u>10.00</u>	Not on track
					PC 3.1	Access to Agriculture inputs and technologies	1.30	<u>8.25</u>	Not on track
					PC 3.2	Agricultural Productivity	4.70	<u>3.00</u>	On track
3	Ending Hunger	1.54	5.04	Not on track	PC 3.3	Post-Harvest Loss	0.00	<u>3.00</u>	Not on track
					PC 3.4	Social Protection	0.00	<u>10.00</u>	Not on track
					PC 3.5	Food security and Nutrition	1.69	<u>3.00</u>	Not on track
					PC 3.6	Food Safety	1.57	<u>3.00</u>	Not on track
					PC 4.1	Agricultural GDP and Poverty Reduction	2.50	<u>4.75</u>	Not on track
4	Eradicating Poverty through Agriculture	0.95	<u>3.94</u>	Not on track	PC 4.2	Inclusive PPPs for commodity value chains	0.00	<u>3.00</u>	Not on track
	through Agriculture				PC 4.3	Youth job in agriculture	0.00	<u>3.00</u>	Not on track
					PC 4.4	Women participation in Agri-business	1.30	<u>5.00</u>	Not on track
5	Intra-African Trade in Agriculture Commodities and	1.05	<u>3.00</u>	Not on track	PC 5.1	Intra-African Trade in agriculture commodities and services	0.00	<u>3.00</u>	Not on track
	services				PC 5.2	Intra-African Trade Policies and institutional conditions	2.10	<u>3.00</u>	Not on track
6	Resilience to Climate	1.68	<u>7.00</u>	Not on track	PC 6.1	Resilience to climate related risks	0.02	<u>4.00</u>	Not on track
	Variability				PC 6.2	Investment in resilience building	3.33	<u>10.00</u>	Not on track
	Mutual				PC 7.1	Country capacity for evidence based planning, impl. and M&E	0.00	<u>3.00</u>	Not on track
7	Accountability for Actions and Results	6.26	<u>7.67</u>	Not on track	PC 7.2	Peer Review and Mutual Accountability	9.44	<u>10.00</u>	Not on track
					PC 7.3	Biennial Agriculture Review Process	9.32	<u>10.00</u>	Not on track
	0	verall Cou	ntry Score	3.0	5	Overall Progress	E	Not on tro	ack
		The 2019 E	Benchmark is	6.6		which is the minimum overall SCORE for a country t	o be on track	in 2019.	

Libya	scores	n.a	/10 and is	Not on track	in in	nple	menting the l	Malabo Decl	aration on Ag	gricult	ture transformation i	n Africa			
	scores				[-	201	B Country Sc Malabo Image: M	Corecard for	implementin ountry Name eas (T)	No.	labo Declaration Libya Comr	nitments Categories	C-score uut of 10	Minimum for 2019	C-Progress
							7 Accountability for Actions and Results	Dverall Country The 2019 Benchi		1.a .66	Ov which is the minimum overall S	r <mark>erall Progress</mark> CORE for a country to b		Not on trac	ck

4.92

scores

/10 and is Not on track

in implementing the Malabo Declaration on Agriculture transformation in Africa



3. Madagascar should endeavour to increase its public expenditure into agriculture in order to meet the CAADP target and implement policies and programmes that would ensure increase in the share of agricultural land under sustainable land management practices.

2019 Country	Scorecard fo	or implementing	Malabo Declaration
--------------	--------------	-----------------	--------------------

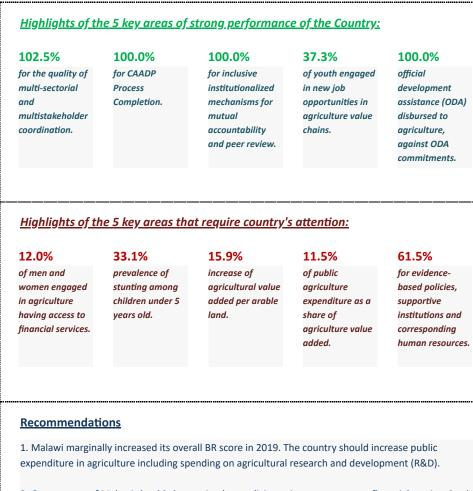
			ountry Na			Madagascar			
	Malabo	Commitmen	its Areas (T)			Commitments Catego	ries (C)		
Vo.	Item	T-score out of 10	Minimum for 2019	T-Progress	No.	Item	C-score out of 10	Minimum for 2019	C-Progress
					PC 1.1	Country CAADP Process	7.14	<u>10.00</u>	Not on track
1	Commitment to CAADP Process	8.57	<u>10.00</u>	Not on track	PC 1.2	CAADP based Cooperation, Partnership & Alliance	9.91	<u>10.00</u>	Not on track
	CAADP FIOLESS				PC 1.3	CAADP based Policy & Institutional Review/ Setting/ Support	8.67	<u>10.00</u>	Not on track
					PC 2.1	Public Expenditures to Agriculture	4.69	<u>10.00</u>	Not on track
2	Investment Finance	2.35	<u>10.00</u>	Not on track	PC 2.2	Domestic Private Sector Investment in Agriculture	4	4	0.0
-	in Agriculture	2.35	10.00	Not on track	PC 2.3	Foreign Private Sector Investment in Agriculture	-	1	0.0
					PC 2.4	Access to finance	0.00	<u>10.00</u>	Not on track
					PC 3.1	Access to Agriculture inputs and technologies	4.58	<u>8.25</u>	Not on track
					PC 3.2	Agricultural Productivity	0.00	<u>3.00</u>	Not on track
3	Ending Hunger	1.72	<u>5.04</u>	Not on track	PC 3.3	Post-Harvest Loss	2.83	<u>3.00</u>	Not on track
					PC 3.4	Social Protection	0.00	<u>10.00</u>	Not on track
					PC 3.5	Food security and Nutrition	0.90	<u>3.00</u>	Not on track
					PC 3.6	Food Safety	2.04	<u>3.00</u>	Not on track
					PC 4.1	Agricultural GDP and Poverty Reduction	0.00	<u>4.75</u>	Not on track
4	Eradicating Poverty	1.13	<u>3.94</u>	Not on track	PC 4.2	Inclusive PPPs for commodity value chains	0.00	<u>3.00</u>	Not on track
	through Agriculture				PC 4.3	Youth job in agriculture	4.53	<u>3.00</u>	On track
					PC 4.4	Women participation in Agri-business	0.00	<u>5.00</u>	Not on track
5	Intra-African Trade in Agriculture Commodities and	8.58	<u>3.00</u>	On track	PC 5.1	Intra-African Trade in agriculture commodities and services	10.00	<u>3.00</u>	On track
	services				PC 5.2	Intra-African Trade Policies and institutional conditions	7.15	<u>3.00</u>	On track
6	Resilience to Climate	4.85	<u>7.00</u>	Not on track	PC 6.1	Resilience to climate related risks	3.04	<u>4.00</u>	Not on track
	Variability				PC 6.2	Investment in resilience building	6.67	<u>10.00</u>	Not on track
	Mutual				PC 7.1	Country capacity for evidence based planning, impl. and M&E	6.78	<u>3.00</u>	On track
7	Accountability for Actions and Results	7.26	<u>7.67</u>	Not on track	PC 7.2	Peer Review and Mutual Accountability	5.56	<u>10.00</u>	Not on track
					PC 7.3	Biennial Agriculture Review Process	9.45	<u>10.00</u>	Not on track
	0	verall Cou	ntry Score	4.9	2	Overall Progress		Not on tro	ack

scores

4.81 /10 and is

Not on track

in implementing the Malabo Declaration on Agriculture transformation in Africa



2. Government of Malawi should also put in place policies to improve access to financial services by the farming population.

3. The country should put in place and effectively implement food and nutrition security policies that would help to reduce the current high prevalence of stunting among children less than 5 years of age.

2019 Country	Scorecard f	f <mark>or imp</mark> l	ementing	Malabo I	Declaration
--------------	-------------	-------------------------	----------	----------	-------------

			Country	Name		Malawi			
	Malabo	Commitmer	nts Areas (T)			Commitments Categor	ies (C)		
lo.	Item	T-score out of 10	Minimum for 2019	T-Progress	No.	ltem	C-score out of 10	Minimum for 2019	C-Progress
					PC 1.1	Country CAADP Process	10.00	<u>10.00</u>	On track
ι	Commitment to CAADP Process	8.72	<u>10.00</u>	Not on track	PC 1.2	CAADP based Cooperation, Partnership & Alliance	10.00	<u>10.00</u>	On track
	CAADP Process				PC 1.3	CAADP based Policy & Institutional Review/ Setting/ Support	6.15	<u>10.00</u>	Not on track
					PC 2.1	Public Expenditures to Agriculture	8.34	<u>10.00</u>	Not on track
,	Investment Finance	4.77	<u>10.00</u>	Not on track	PC 2.2	Domestic Private Sector Investment in Agriculture	-	4	0.0
	in Agriculture	4.77	10.00	Not on track	PC 2.3	Foreign Private Sector Investment in Agriculture	-		0.0
					PC 2.4	Access to finance	1.20	<u>10.00</u>	Not on track
					PC 3.1	Access to Agriculture inputs and technologies	6.31	<u>8.25</u>	Not on track
					PC 3.2	Agricultural Productivity	0.82	<u>3.00</u>	Not on track
3	Ending Hunger	3.31	5.04	Not on track	PC 3.3	Post-Harvest Loss	0.00	<u>3.00</u>	Not on track
					PC 3.4	Social Protection	9.41	<u>10.00</u>	Not on track
					PC 3.5	Food security and Nutrition	1.72	<u>3.00</u>	Not on track
					PC 3.6	Food Safety	1.61	<u>3.00</u>	Not on track
					PC 4.1	Agricultural GDP and Poverty Reduction	1.67	<u>4.75</u>	Not on track
4	Eradicating Poverty	2.92	<u>3.94</u>	Not on track	PC 4.2	Inclusive PPPs for commodity value chains	0.00	<u>3.00</u>	Not on track
	through Agriculture				PC 4.3	Youth job in agriculture	10.00	<u>3.00</u>	On track
					PC 4.4	Women participation in Agri-business	0.00	<u>5.00</u>	Not on track
5	Intra-African Trade in Agriculture Commodities and	1.10	<u>3.00</u>	Not on track	PC 5.1	Intra-African Trade in agriculture commodities and services	0.03	<u>3.00</u>	Not on track
	services				PC 5.2	Intra-African Trade Policies and institutional conditions	2.17	<u>3.00</u>	Not on track
6	Resilience to Climate	5.26	<u>7.00</u>	Not on track	PC 6.1	Resilience to climate related risks	3.84	<u>4.00</u>	Not on track
	Variability				PC 6.2	Investment in resilience building	6.67	<u>10.00</u>	Not on track
	Mutual				PC 7.1	Country capacity for evidence based planning, impl. and M&E	3.10	<u>3.00</u>	On track
7	Accountability for Actions and Results	7.61	<u>7.67</u>	Not on track	PC 7.2	Peer Review and Mutual Accountability	10.00	<u>10.00</u>	On track
					PC 7.3	Biennial Agriculture Review Process	9.73	<u>10.00</u>	Not on track
	0		I ntry Score Benchmark is			Overall Progress which is the minimum overall SCORE for a country t		Not on tro	ack

6.82

scores

/10 and is On track

in implementing the Malabo Declaration on Agriculture transformation in Africa

100.0%	100.0%	100.0%	71.4	38.2%
for evidence- based policies, supportive institutions and corresponding human resources.	for inclusive institutionalized mechanisms for mutual accountability and peer review.	for CAADP Process Completion.	as Index of capacity to generate and use agriculture statistical data and information.	of farm, pastoro and fisher households are resilient to climate and weather related shocks.
<u>Highlights of th</u>	he 5 key areas tha	t require country'	s attention:	
	<u>he 5 key areas tha</u> 7.2%	<u>t require country'</u> 10.9%	s attention: 11.3%	24.1%
8.0% proportion of 6-			11.3% reduction rate of	prevalence of
8.0% proportion of 6- 23 months old	7.2% reduction rate of poverty	10.9% reduction rate of poverty	11.3% reduction rate of the gap between	prevalence of stunting among
8.0% proportion of 6- 23 months old children who	7.2% reduction rate of	10.9% reduction rate of	11.3% reduction rate of the gap between the wholesale	prevalence of stunting among children under 5
Highlights of the second secon	7.2% reduction rate of poverty headcount ratio,	10.9% reduction rate of poverty headcount ratio,	11.3% reduction rate of the gap between	prevalence of stunting among
8.0% proportion of 6- 23 months old children who meet the	7.2% reduction rate of poverty headcount ratio, at national	10.9% reduction rate of poverty headcount ratio, at international	11.3% reduction rate of the gap between the wholesale price and	prevalence of stunting among children under
8.0% proportion of 6- 23 months old children who meet the Minimum	7.2% reduction rate of poverty headcount ratio, at national	10.9% reduction rate of poverty headcount ratio, at international	11.3% reduction rate of the gap between the wholesale price and	prevalence of stunting among children under

1. Mali is on track having improved its overall BR score from 3.00 to 6.82. However, the country should invest more on interventions and policies to reduce the poverty rate Government should put in place infrastructure and policies that would reduce the gap between the wholesale and farm gate price for agricultural commodities to meet the CAADP target of 50% by 2025.

2. The country should put in place strategies and measures to reduce the prevalence of stunting among children less than 5 years of age, and improve on the proportion of children who meet the minimum acceptable diet to achieve the target of 50% by 2025.

			Countr	y Name		Mali					
Malabo Commitments Areas (T)						Commitments Categories (C)					
Vo.	ltem	T-score out of 10	Minimum for 2019	T-Progress	No.	Item	C-score out of 10	Minimum for 2019	C-Progress		
	Commitment to CAADP Process		<u>10.00</u>	Not on track	PC 1.1	Country CAADP Process	10.00	<u>10.00</u>	On track		
1		9.74			PC 1.2	CAADP based Cooperation, Partnership & Alliance	9.23	<u>10.00</u>	Not on track		
	CAADF FIOLESS				PC 1.3	CAADP based Policy & Institutional Review/ Setting/ Support	10.00	<u>10.00</u>	On track		
					PC 2.1	Public Expenditures to Agriculture	7.21	<u>10.00</u>	Not on track		
2	Investment Finance	5.53	10.00	Not on track	PC 2.2	Domestic Private Sector Investment in Agriculture	-	-	0.0		
•	in Agriculture	5.53	<u>10.00</u>	Not on track	PC 2.3	Foreign Private Sector Investment in Agriculture	-	2	0.0		
					PC 2.4	Access to finance	3.85	<u>10.00</u>	Not on track		
	Ending Hunger		<u>5.04</u>	Not on track	PC 3.1	Access to Agriculture inputs and technologies	7.59	<u>8.25</u>	Not on track		
					PC 3.2	Agricultural Productivity	0.00	<u>3.00</u>	Not on track		
3		4.26			PC 3.3	Post-Harvest Loss	0.00	<u>3.00</u>	Not on track		
3					PC 3.4	Social Protection	9.45	<u>10.00</u>	Not on track		
					PC 3.5	Food security and Nutrition	2.37	<u>3.00</u>	Not on track		
					PC 3.6	Food Safety	6.17	<u>3.00</u>	On track		
	Eradicating Poverty through Agriculture	5.62	<u>3.94</u>	On track	PC 4.1	Agricultural GDP and Poverty Reduction	1.47	<u>4.75</u>	Not on track		
4					PC 4.2	Inclusive PPPs for commodity value chains	10.00	<u>3.00</u>	On track		
					PC 4.3	Youth job in agriculture	10.00	<u>3.00</u>	On track		
					PC 4.4	Women participation in Agri-business	1.00	<u>5.00</u>	Not on track		
5	Intra-African Trade in Agriculture Commodities and services	3.32	<u>3.00</u>	On track	PC 5.1	Intra-African Trade in agriculture commodities and services	0.00	<u>3.00</u>	Not on track		
					PC 5.2	Intra-African Trade Policies and institutional conditions	6.64	<u>3.00</u>	On track		
6	Resilience to Climate Variability	9.31	<u>7.00</u>	On track	PC 6.1	Resilience to climate related risks	9.85	<u>4.00</u>	On track		
					PC 6.2	Investment in resilience building	8.77	<u>10.00</u>	Not on track		
	Mutual Accountability for Actions and Results	9.94	<u>7.67</u>	On track	PC 7.1	Country capacity for evidence based planning, impl. and M&E	10.00	<u>3.00</u>	On track		
7					PC 7.2	Peer Review and Mutual Accountability	10.00	<u>10.00</u>	On track		
					PC 7.3	Biennial Agriculture Review Process	9.81	<u>10.00</u>	Not on track		
						Overall Progress On track					
		The 2019 E	Benchmark is	6.6	6	which is the minimum overall SCORE for a country to be on track in 2019.					

scores

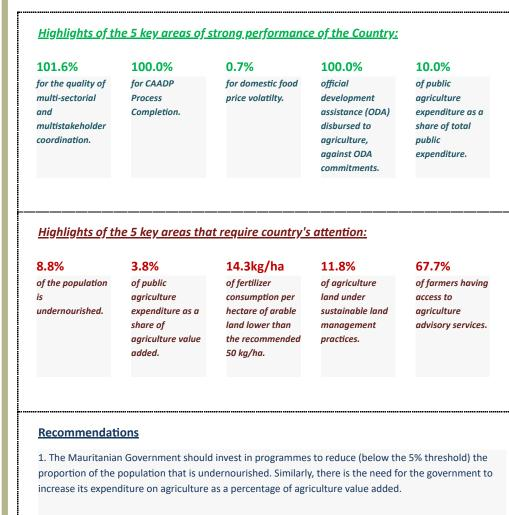
5.37

/10 and is

Not on track

in implementing the Malabo Declaration on Agriculture transformation in Africa

2019 Country Scorecard for implementing Malabo Declaration

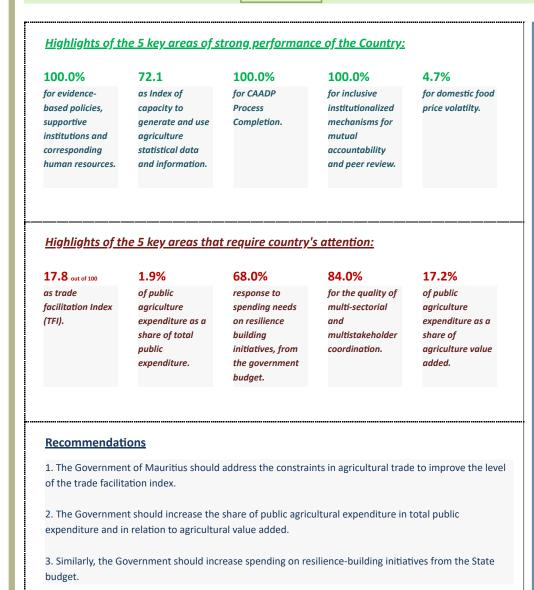


2. The Mauritanian Government should increase fertilizer consumption per hectare of arable land and improve sustainable land management practices.

3. The Mauritanian Government should facilitate access of men and women engaged in agriculture to advisory services in order to enhance investment and agricultural productivity.

Country Name						Mauritania					
Malabo Commitments Areas (T)						Commitments Categories (C)					
No.	ltem	T-score out of 10	Minimum for 2019	T-Progress	No.	Item	C-score out of 10	Minimum for 2019	C-Progress		
			<u>10.00</u>	Not on track	PC 1.1	Country CAADP Process	10.00	<u>10.00</u>	On track		
1	Commitment to CAADP Process	9.41			PC 1.2	CAADP based Cooperation, Partnership & Alliance	10.00	<u>10.00</u>	On track		
					PC 1.3	CAADP based Policy & Institutional Review/ Setting/ Support	8.22	<u>10.00</u>	Not on track		
				Not on track	PC 2.1	Public Expenditures to Agriculture	7.33	<u>10.00</u>	Not on track		
2	Investment Finance	3.89	<u>10.00</u>		PC 2.2	Domestic Private Sector Investment in Agriculture	-	4	0.0		
	in Agriculture	5.05	<u>10.00</u>		PC 2.3	Foreign Private Sector Investment in Agriculture	-	2	0.0		
					PC 2.4	Access to finance	0.45	<u>10.00</u>	Not on track		
		1.86	<u>5.04</u>	Not on track	PC 3.1	Access to Agriculture inputs and technologies	5.05	<u>8.25</u>	Not on track		
					PC 3.2	Agricultural Productivity	0.00	<u>3.00</u>	Not on track		
3	Ending Hunger				PC 3.3	Post-Harvest Loss	0.00	<u>3.00</u>	Not on track		
					PC 3.4	Social Protection	0.16	<u>10.00</u>	Not on track		
					PC 3.5	Food security and Nutrition	2.63	<u>3.00</u>	Not on track		
					PC 3.6	Food Safety	3.33	<u>3.00</u>	On track		
		1.86	<u>3.94</u>	Not on track	PC 4.1	Agricultural GDP and Poverty Reduction	0.00	<u>4.75</u>	Not on track		
4	Eradicating Poverty through Agriculture				PC 4.2	Inclusive PPPs for commodity value chains	4.00	<u>3.00</u>	On track		
					PC 4.3	Youth job in agriculture	3.46	<u>3.00</u>	On track		
					PC 4.4	Women participation in Agri-business	0.00	<u>5.00</u>	Not on track		
5	Intra-African Trade in Agriculture Commodities and	3.84	<u>3.00</u>	On track	PC 5.1	Intra-African Trade in agriculture commodities and services	0.00	<u>3.00</u>	Not on track		
	services				PC 5.2	Intra-African Trade Policies and institutional conditions	7.69	<u>3.00</u>	On track		
6	Resilience to Climate	8.26	<u>7.00</u>	On track	PC 6.1	Resilience to climate related risks	6.97	<u>4.00</u>	On track		
	Variability				PC 6.2	Investment in resilience building	9.54	<u>10.00</u>	Not on track		
	Mutual Accountability for Actions and Results	8.49	<u>7.67</u>	On track	PC 7.1	Country capacity for evidence based planning, impl. and M&E	8.46	<u>3.00</u>	On track		
7					PC 7.2	Peer Review and Mutual Accountability	7.50	<u>10.00</u>	Not on track		
					PC 7.3	Biennial Agriculture Review Process	9.50	<u>10.00</u>	Not on track		
	0		ntry Score			Overall Progress	Γ	Not on tro	ack		
		The 2019 E	enchmark is	6.6		which is the minimum overall SCORE for a country t	o be on track	in 2019.			

/10 and is Not on track



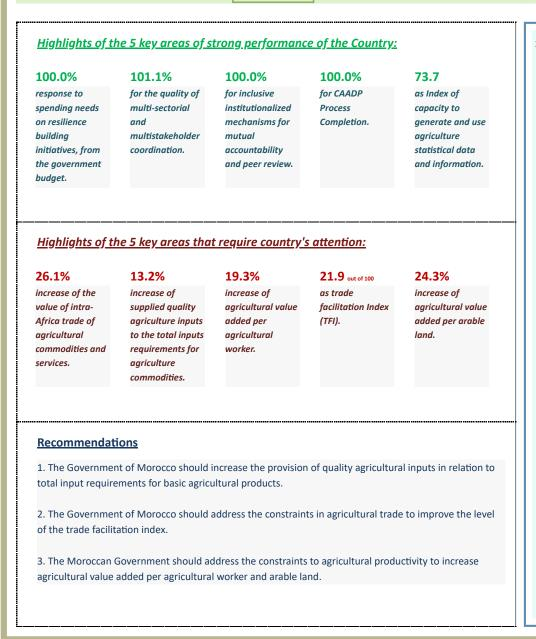
Country Name						Mauritius					
Malabo Commitments Areas (T)						Commitments Categories (C)					
ю.	ltem	T-score out of 10	Minimum for 2019	T-Progress	No.	Item	C-score out of 10	Minimum for 2019	C-Progress		
	Commitment to CAADP Process	9.47	<u>10.00</u>	Not on track	PC 1.1	Country CAADP Process	10.00	<u>10.00</u>	On track		
1					PC 1.2	CAADP based Cooperation, Partnership & Alliance	8.40	<u>10.00</u>	Not on track		
					PC 1.3	CAADP based Policy & Institutional Review/ Setting/ Support	10.00	<u>10.00</u>	On track		
					PC 2.1	Public Expenditures to Agriculture	6.97	<u>10.00</u>	Not on track		
2	Investment Finance	8.49	10.00	Not on track	PC 2.2	Domestic Private Sector Investment in Agriculture	4	4	0.0		
-	in Agriculture	8.49	<u>10.00</u>		PC 2.3	Foreign Private Sector Investment in Agriculture		- 14	0.0		
					PC 2.4	Access to finance	10.00	<u>10.00</u>	On track		
	Ending Hunger	2.03	<u>5.04</u>	Not on track	PC 3.1	Access to Agriculture inputs and technologies	5.01	<u>8.25</u>	Not on track		
					PC 3.2	Agricultural Productivity	0.00	<u>3.00</u>	Not on track		
3					PC 3.3	Post-Harvest Loss	4.55	<u>3.00</u>	On track		
5					PC 3.4	Social Protection	0.00	<u>10.00</u>	Not on track		
					PC 3.5	Food security and Nutrition	0.00	<u>3.00</u>	Not on track		
					PC 3.6	Food Safety	2.64	<u>3.00</u>	Not on track		
	Eradicating Poverty through Agriculture	2.65	<u>3.94</u>	Not on track	PC 4.1	Agricultural GDP and Poverty Reduction	0.00	<u>4.75</u>	Not on track		
4					PC 4.2	Inclusive PPPs for commodity value chains	0.00	<u>3.00</u>	Not on track		
					PC 4.3	Youth job in agriculture	0.59	<u>3.00</u>	Not on track		
					PC 4.4	Women participation in Agri-business	10.00	<u>5.00</u>	On track		
5	Intra-African Trade in Agriculture Commodities and services	3.35	<u>3.00</u>	On track	PC 5.1	Intra-African Trade in agriculture commodities and services	0.81	<u>3.00</u>	Not on track		
					PC 5.2	Intra-African Trade Policies and institutional conditions	5.89	<u>3.00</u>	On track		
6	Resilience to Climate Variability	5.90	<u>7.00</u>	Not on track	PC 6.1	Resilience to climate related risks	5.00	<u>4.00</u>	On track		
					PC 6.2	Investment in resilience building	6.80	<u>10.00</u>	Not on track		
	Mutual Accountability for Actions and Results	9.75	<u>7.67</u>	On track	PC 7.1	Country capacity for evidence based planning, impl. and M&E	10.00	<u>3.00</u>	On track		
7					PC 7.2	Peer Review and Mutual Accountability	10.00	<u>10.00</u>	On track		
					PC 7.3	Biennial Agriculture Review Process	9.25	<u>10.00</u>	Not on track		
	0	verall Cou	ntry Score	5.9		Overall Progress		Not on tro	ack		



6.96 /10 and is

On track

in implementing the Malabo Declaration on Agriculture transformation in Africa



scores

Country Name Malabo Commitments Areas (T)						Morocco			
						Commitments Categories (C)			
No.	ltem	T-score out of 10	Minimum for 2019	T-Progress	No.	Item	C-score out of 10	Minimum for 2019	C-Progress
	Commitment to CAADP Process	9.96	<u>10.00</u>	Not on track	PC 1.1	Country CAADP Process	10.00	<u>10.00</u>	On track
1					PC 1.2	CAADP based Cooperation, Partnership & Alliance	10.00	<u>10.00</u>	On track
					PC 1.3	CAADP based Policy & Institutional Review/ Setting/ Support	9.88	<u>10.00</u>	Not on track
					PC 2.1	Public Expenditures to Agriculture	6.87	<u>10.00</u>	Not on track
2	Investment Finance	5.83	<u>10.00</u>	Not on track	PC 2.2	Domestic Private Sector Investment in Agriculture	-	-	0.0
2	in Agriculture				PC 2.3	Foreign Private Sector Investment in Agriculture	-	1	0.0
					PC 2.4	Access to finance	4.80	<u>10.00</u>	Not on track
	Ending Hunger	3.34	<u>5.04</u>	Not on track	PC 3.1	Access to Agriculture inputs and technologies	6.12	<u>8.25</u>	Not on track
					PC 3.2	Agricultural Productivity	1.63	<u>3.00</u>	Not on track
3					PC 3.3	Post-Harvest Loss	0.00	<u>3.00</u>	Not on track
					PC 3.4	Social Protection	7.30	<u>10.00</u>	Not on track
					PC 3.5	Food security and Nutrition	1.43	<u>3.00</u>	Not on track
					PC 3.6	Food Safety	3.57	<u>3.00</u>	On track
	Eradicating Poverty through Agriculture	6.07	<u>3.94</u>	On track	PC 4.1	Agricultural GDP and Poverty Reduction	1.74	<u>4.75</u>	Not on track
4					PC 4.2	Inclusive PPPs for commodity value chains	8.00	<u>3.00</u>	On track
					PC 4.3	Youth job in agriculture	7.88	<u>3.00</u>	On track
					PC 4.4	Women participation in Agri-business	6.68	<u>5.00</u>	On track
5	Intra-African Trade in Agriculture Commodities and services	3.70	<u>3.00</u>	On track	PC 5.1	Intra-African Trade in agriculture commodities and services	1.31	<u>3.00</u>	Not on track
					PC 5.2	Intra-African Trade Policies and institutional conditions	6.09	<u>3.00</u>	On track
6	Resilience to Climate Variability	10.00	<u>7.00</u>	On track	PC 6.1	Resilience to climate related risks	10.00	<u>4.00</u>	On track
					PC 6.2	Investment in resilience building	10.00	<u>10.00</u>	On track
7	Mutual Accountability for Actions and Results	9.83	<u>7.67</u>	On track	PC 7.1	Country capacity for evidence based planning, impl. and M&E	10.00	<u>3.00</u>	On track
					PC 7.2	Peer Review and Mutual Accountability	10.00	<u>10.00</u>	On track
					PC 7.3	Biennial Agriculture Review Process	9.48	<u>10.00</u>	Not on track
Overall Country Score 6.9						Overall Progress On track			



scores 4.06

/10 and is Not on track

in implementing the Malabo Declaration on Agriculture transformation in Africa



3. The Government of Mozambique should address the constraints in agricultural trade to improve the level of the trade facilitation index, and the value on intra-African agricultural trade.

		Co	ountry Nar	ne		Mozambique					
	Malabo (Commitmen	ts Areas (T)			Commitments Categor	ies (C)				
No.	Item	T-score out of 10	Minimum for 2019	T-Progress	No.	Item	C-score out of 10	Minimum for 2019	C-Progress		
					PC 1.1	Country CAADP Process	10.00	<u>10.00</u>	On track		
1	Commitment to CAADP Process	9.13	<u>10.00</u>	Not on track	PC 1.2	CAADP based Cooperation, Partnership & Alliance	10.00	<u>10.00</u>	On track		
	CADI FIOLESS				PC 1.3	CAADP based Policy & Institutional Review/ Setting/ Support	7.40	<u>10.00</u>	Not on track		
					PC 2.1	Public Expenditures to Agriculture	4.59	<u>10.00</u>	Not on track		
2	Investment Finance	2.34	<u>10.00</u>	Not on track	PC 2.2	Domestic Private Sector Investment in Agriculture	-	-	0.0		
2	in Agriculture	2.34	10.00	. HOL ON HOLK	PC 2.3	Foreign Private Sector Investment in Agriculture	-	2	0.0		
					PC 2.4	Access to finance	0.10	<u>10.00</u>	Not on track		
					PC 3.1	Access to Agriculture inputs and technologies	2.54	<u>8.25</u>	Not on track		
					PC 3.2	Agricultural Productivity	1.19	<u>3.00</u>	Not on track		
3	Ending Hunger	2.54	<u>5.04</u>	Not on track	PC 3.3	Post-Harvest Loss	0.00	<u>3.00</u>	Not on track		
J	Lineing riunger	2.34			PC 3.4	Social Protection	4.79	<u>10.00</u>	Not on track		
					PC 3.5	Food security and Nutrition	1.43	<u>3.00</u>	Not on track		
					PC 3.6	Food Safety	5.30	<u>3.00</u>	On track		
	Eradicating Poverty through Agriculture		<u>3.94</u>	Not on track	PC 4.1	Agricultural GDP and Poverty Reduction	0.00	<u>4.75</u>	Not on track		
4		0.50			PC 4.2	Inclusive PPPs for commodity value chains	2.00	<u>3.00</u>	Not on track		
					PC 4.3	Youth job in agriculture	0.00	<u>3.00</u>	Not on track		
					PC 4.4	Women participation in Agri-business	0.00	<u>5.00</u>	Not on track		
5	Intra-African Trade in Agriculture Commodities and	4.30	<u>3.00</u>	On track	PC 5.1	Intra-African Trade in agriculture commodities and services	2.16	<u>3.00</u>	Not on track		
	services				PC 5.2	Intra-African Trade Policies and institutional conditions	6.45	<u>3.00</u>	On track		
6	Resilience to Climate	3.33	<u>7.00</u>	Not on track	PC 6.1	Resilience to climate related risks	0.00	<u>4.00</u>	Not on track		
	Variability				PC 6.2	Investment in resilience building	6.67	<u>10.00</u>	Not on track		
	Mutual				PC 7.1	Country capacity for evidence based planning, impl. and M&E	0.00	<u>3.00</u>	Not on track		
7	Accountability for Actions and Results	6.24	<u>7.67</u>	Not on track	PC 7.2	Peer Review and Mutual Accountability	9.17	<u>10.00</u>	Not on track		
					PC 7.3	Biennial Agriculture Review Process	9.57	<u>10.00</u>	Not on track		
	0	verall Cou	ntry Score	4.0	6	Overall Progress		Not on tro	ick		
		The 2019 B	The 2019 Benchmark is 6.66 which is the minimum overall SCORE for a country to be on track in 2019.								

Namibia

3.38

scores

/10 and is Not on track

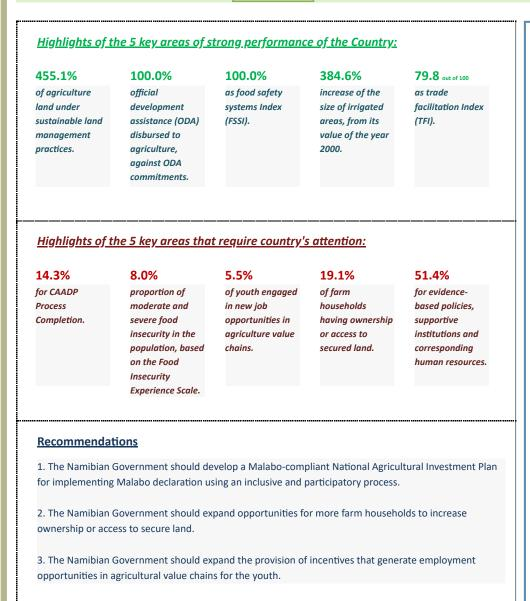


Image: consistent finance in Agriculture4.2610.0010.0010.0010.0010.0010.0010.0010.0010.0010.0010.0010.0010.0010.0010.0010.0010.0010.0010.0010.0010.0010.0010.0010.0010.0010.0010.0010.0010.0010.0010.0010.0010.0010.0010.0010.0010.0010.0010.0010.0010.0010.0010.0010.0010.0010.0010.0010.0010.0010.0010.0010.0010.0010.0010.0010.0010.0010.0010.0010.0010.0010.0010.0010.0010.0010.0010.0010.0010.0010.0010.0010.0010.0010.0010.0010.0010.0010.0010.0010.0010.0010.0010.0010.0010.0010.0010.0010.0010.0010.0010.0010.0010.0010.0010.0010.0010.0010.0010.0010.0010.0010.0010.0010.0010.0010.0010.0010.0010.0010.0010.0010.0010.0010.0010.0010.0010.0010.0010.0010.0010.0010.0010.0010.0010.0010.0010.0010.0010.0010.0010.0010.0010.0010.0010.0010.0010.0010.0010.0010.0010.				Country I	Name		Namibia					
i tem of d0 for 200 i.regression i.regression out of 10 i.or 200 i.clossion a commitment to ADP Process 4.26 10.00 Avet on track F1.1 County CAAP Process 1.43 1.000 Net on track a commitment to ADP Process 4.26 10.00 Net on track F1.1 County CAAP Process 1.43 1.000 Net on track a commitment finance in Agriculture 4.28 10.00 Net on track F2.13 CADP based Cooperation, Patternihg & Allance 6.22 10.00 Net on track a inestment finance in Agriculture 4.48 10.00 Net on track F2.13 charact to Agriculture 6.22 10.00 Net on track F2.23 onesite Private Sector investment in Agriculture 5.10 1.00 Net on track F2.24 onesite Private Sector investment in Agriculture 1.20 Net on track F2.24 onesite Private Sector investment in Agriculture 1.20 Net on track F2.24 onesite Private Sector investment in Agriculture		Malabo	Commitmer	its Areas (T)			Commitments Categories (C)					
a Commitment for CADP Process 4.26 10.00 Net on track FC12 AADP based Cooperation, Partnership & Allance 6.22 10.00 Net on track a mestment Finance and region for any f	Vo.	ltem			T-Progress	No.	Item			C-Progress		
1 CAOP Process 4.26 1000 Net on track						PC 1.1	Country CAADP Process	1.43	<u>10.00</u>	Not on track		
Image: Image: <thimage:< th=""> <thimage:< th=""> <thimage:< t<="" td=""><td>1</td><td></td><td>4.26</td><td><u>10.00</u></td><td>Not on track</td><td>PC 1.2</td><td>CAADP based Cooperation, Partnership & Alliance</td><td>6.22</td><td><u>10.00</u></td><td>Not on track</td></thimage:<></thimage:<></thimage:<>	1		4.26	<u>10.00</u>	Not on track	PC 1.2	CAADP based Cooperation, Partnership & Alliance	6.22	<u>10.00</u>	Not on track		
2 Investment Finance n Agriculture 4.48 10.00 PC22 Immediate Private Sector Investment in Agriculture 1 0.0 3 Agriculture - 1 0.0 10.00 10.00 10.00 10.00 10.00 10.00 10.00 10.00 10.00 10.00 10.00 10.00 10.00 10.00 10.00 10.00 10.00 10.00 10.00 10.00 10.00 10.00 10.00 10.00 10.00 10.00 10.00 10.00 10.00 10.00 10.00 10.00 10.00 10.00 10.00 10.00 10.00 10.00 10.00 10.00 10.00 10.00 10.00 10.00 10.00 10.00 10.00 10.00 10.00 10.00 10.00 10.00 10.00 10.00 10.00 10.00 10.00 10.00 10.00 10.00 10.00 10.00 10.00 10.00 10.00 10.00 10.00 10.00 10.00 10.00 10.00 10.00 <		CAADF FICLESS				PC 1.3		5.14	<u>10.00</u>	Not on track		
2 Investment Finance In Agriculture 4.48 10.00 Not on track - - - 0.0 3 Indign Private Sector Investment In Agriculture - 1.00 0.00 10.00 Not on track 3 Indign Private Sector Investment In Agriculture 0.06 10.00 Not on track 4 Indign Hunger 1.47 S.04 Not on track PC 11 Access to Agriculture Inputs and technologies 3.54 E.22 Not on track 7 Anote on track PC 11 Access to Agriculture Inputs and technologies 3.54 E.22 Not on track 7 Access to Agriculture Inputs and technologies 3.54 E.22 Not on track 7 Access to Agriculture Inputs and technologies 3.54 E.22 Not on track 7 Access to Agricultura Productivity 1.72 2.00 Not on track 7 Access to Agricultura Productivity 1.72 3.00 Not on track 7 Access to Agricultura Productivity 1.72 Access to Agricultura Productivity 1.72						PC 2.1	Public Expenditures to Agriculture	8.91	<u>10.00</u>	Not on track		
in Agriculture in Agriculture · · · · · · · · · · · · · · · · · · · · · · · · · · · · · · · · · · · · · · · · · · · · · · · · · · · · · · · · · · · · · · · ·< ·< ·< ·< ·< ·< ·< ·< ·< ·< ·< ·< ·< ·< ·< ·< ·< ·< ·< ·< ·< ·< ·< ·< ·< ·< ·< ·< ·< ·< ·< ·< ·< ·< ·< ·< ·< ·< ·	2	Investment Finance	4 49	10.00	Not on track	PC 2.2	Domestic Private Sector Investment in Agriculture	-	4	0.0		
index index index index index index index a Ending Hunger 1.47 5.04 F.3.1 Access to Agricultura inputs and technologies 3.54 6.2.2 Not on track P.3.2 Agricultural Productivity 1.72 3.60 Not on track P.3.3 Post-Harvest Loss 0.00 3.60 Not on track P.3.3 Food social Protection 0.00 1.020 Not on track P.3.4 Food Safety 3.33 3.60 On track P.3.4 Food Safety 3.33 3.60 Not on track P.3.4 Agricultural GDP and Poverty Reduction 0.00 4.2.2 Not on track P.3.4 Agriculture 0.00 4.2.2 Not on track P.4.4 Agricultural GDP and Poverty Reduction 0.00 4.2.2 Not on track P.4.4 Intra-African Trade In Agriculture 0.38 5.00 Not on track P.4.4 Notin participation in Agri-busines 0.38 5.00 Not on track	2	in Agriculture	4.40	10.00	Not on truck	PC 2.3	Foreign Private Sector Investment in Agriculture	-	-	0.0		
a Ending Hunger 1.47 5.04 Not on track PC32 Agricultural Productivity 1.72 3.00 Not on track 4 Ending Hunger 1.47 5.04 Not on track PC33 Post-Harvest Loss 0.00 3.00 Not on track PC33 Post-Harvest Loss 0.00 3.00 Not on track PC34 Social Protection 0.00 3.00 Not on track PC35 Food security and Nutrition 0.23 3.00 Not on track PC35 Food security and Nutrition 0.23 3.00 Not on track PC35 Food security and Nutrition 0.00 4.27 Not on track PC34 Agricultural GOP and Poverty Reduction 0.00 4.27 Not on track PC35 Food Safety 3.33 5.00 Not on track PC41 Indusive PPPs for commodity value chains 0.00 3.00 Not on track PC43 Indusive PPPs for commodities and spriculture 1.82 3.00 Not on track PC44 Noten participation in Agri-busines 0.38						PC 2.4	Access to finance	0.06	<u>10.00</u>	Not on track		
3 Ending Hunger 1.47 5.04 Not on track PC 3.4 Post-Harvest Loss 0.00 3.00 Not on track PC 3.4 Social Protection 0.00 4.00 Not on track PC 3.4 Social Protection 0.00 4.00 Not on track PC 3.4 Social Protection 0.00 4.00 Not on track PC 3.4 Social Protection 0.00 4.00 Not on track PC 3.4 Food Safety 3.33 3.00 On track PC 3.4 Agricultural GDP and Poverty Reduction 0.00 4.225 Not on track PC 4.4 Not on track PC 4.4 Agricultural GDP and Poverty Reduction 0.00 3.00 Not on track PC 4.4 Not on track PC 4.4 Not on track PC 4.4 Women participation in Agri-business 0.38 5.00 Not on track PC 4.4 Women participation in Agri-business 0.38 5.00 Not on track PC 5.2 Intra-African Trade in agriculture commodities and institutional conditions 3.99 3.00 On track PC 5.2						PC 3.1	Access to Agriculture inputs and technologies	3.54	<u>8.25</u>	Not on track		
3 Ending Hunger 1.47 5.04 Not on track PCAC For warder coros 0.00 0.00 0.00 0.00 0.00 0.00 0.00 0.00 0.00 0.00 0.00 0.00 0.00 0.00 0.00 0.00 0.00 0.00 0.00 0.00 0.00 0.00 0.00 0.00 0.00 0.00 0.00 0.00 0.00 0.00 0.00 0.00 0.00 0.00 0.00 0.00 0.00 0.00 0.00 0.00 0.00 0.00 0.00 0.00 0.00 0.00 0.00 0.00 0.00 0.00 0.00 0.00 0.00 0.00 0.00 0.00 0.00 0.00 0.00 0.00 0.00 0.00 0.00 0.00 0.00 0.00 0.00 0.00 0.00 0.00 0.00 0.00 0.00 0.00 0.00 0.00 0.00 0.00 0.00 0.00 0.00 0.00 0.00 0.00 0.00 0.00 0.00 0.00 0.00 0.00 0.00 0.00 0.00						PC 3.2	Agricultural Productivity	1.72	<u>3.00</u>	Not on track		
Initial Indicating Powerty through Agriculture 0.00 10.00 10.00 Not on track 4 Fradicating Powerty through Agriculture 0.55 2.94 Not on track PC 3.6 food Safety 3.33 3.00 Not on track 5 Intra-African Trade in Agriculture commodities and services 0.055 3.00 Not on track PC 4.1 Agricultural GDP and Powerty Reduction 0.00 4.25 Not on track 6 Intra-African Trade in Agriculture 1.82 3.00 Not on track PC 4.1 Vortely bein agriculture 1.82 3.00 Not on track 6 Intra-African Trade in Agriculture 0.00 3.00 Not on track PC 5.1 Intra-African Trade in agriculture commodities and services 0.00 3.00 Not on track 6 Resilience to Climate Commodities and services 5.83 2.00 Not on track PC 5.1 Resilience to climate related risks 5.00 4.00 Not on track 7 Mutual Accountability for Actions and Results 5.10 2.62 Not on track PC 7.1 Country capaci	3	Ending Hunger	1 47	<u>5.04</u>	Not on track	PC 3.3	Post-Harvest Loss	0.00	<u>3.00</u>	Not on track		
Image: constraint of the state of	5	Linung nunger	1.47			PC 3.4	Social Protection	0.00	<u>10.00</u>	Not on track		
$\frac{1}{4} \frac{1}{4} \frac{1}$						PC 3.5	Food security and Nutrition	0.23	<u>3.00</u>	Not on track		
$ \frac{1}{4} 1$						PC 3.6	Food Safety	3.33	<u>3.00</u>	On track		
a Example for each proversy through Agriculture 0.55 3.94 Not on track PC 4.3 Youth job in agriculture 1.82 3.00 Not on track p PC 4.3 Youth job in agriculture 1.82 3.00 Not on track p PC 4.4 Youth job in agriculture 0.00 3.00 Not on track p p PC 4.4 Youth job in agriculture commodities and services 0.00 3.00 Not on track p f Intra-African Trade commodities and services p 0.00 3.00 Not on track p f Resilience to Climate services p PC 5.1 intra-African Trade related risks 5.00 4.00 On track p Variability f S.83 Z.00 Not on track PC 6.1 Resilience to climate related risks 5.00 4.00 On track p f Not on track PC 6.1 Resilience building 6.67 10.00 Not on track p f Not on track PC 7.1 Country capacity for evidence based planning, impl. and 0.00 3.00 Not on track p				<u>3.94</u>	Not on track	PC 4.1	Agricultural GDP and Poverty Reduction	0.00	<u>4.75</u>	Not on track		
Introduction Intra-African Trade in Agriculture commodities and services 1.99 3.00 Not on track 6 Resilience to Climate variability for Actions and Results 5.83 7.00 Not on track 7 Mutual Accountability for Actions and Results 5.10 7.62 Not on track 9 0.00 2.00 Not on track 9 9 2.00 Not on track 9 8 2.00 Not on track 9 9 2.00 On track 9 9 0.00 3.00 0.00 9 0.00 3.00 0.00 0.00 9 0.00 3.00 Not on track 9 9 0.00 3.00 Not on track 9 7 Not on track PC 1.1 Resilience to climate related risks 5.00 4.00 Not on track 9 7 10.00 <td< td=""><td>4</td><td></td><td>0.55</td><td>PC 4.2</td><td>Inclusive PPPs for commodity value chains</td><td>0.00</td><td><u>3.00</u></td><td>Not on track</td></td<>	4		0.55			PC 4.2	Inclusive PPPs for commodity value chains	0.00	<u>3.00</u>	Not on track		
Intra-African Trade in Agriculture Commodities and services 1.99 3.00 Not on track PC 5.1 Intra-African Trade in agriculture commodities and services 0.00 3.00 3.00 Not on track 6 Resilience to Climate Variability 5.83 7.00 Not on track PC 5.1 Resilience to climate related risks 5.00 4.00 On track 7 Mutual Accountability for Actions and Results 5.10 7.02 Not on track PC 7.1 Country capacity for evidence based planning, impl. and M&E 0.00 3.00 Not on track 7 Mutual Accountability for Actions and Results 5.10 7.62 Not on track PC 7.2 Per Review and Mutual Accountability 5.83 10.00 Not on track PC 7.3 Biennial Agriculture Review Process 9.47 10.00 Not on track PC 7.3 Biennial Agriculture Review Process 9.47 10.00 Not on track	-	through Agriculture				PC 4.3	Youth job in agriculture	1.82	<u>3.00</u>	Not on track		
5 in Agriculture commodities and services 1.99 3.00 Not on track PC 5.1 services 0.00 3.00 Not on track 6 Resilience to Climate Variability 5.83 2.00 Not on track PC 6.1 Resilience to climate related risks 5.00 4.00 On track 7 Mutual Accountability for Actions and Results 5.10 Z.6Z Not on track PC 7.1 Country capacity for evidence based planning, impl. and M&E 0.00 3.00 Not on track PC 7.2 Per Review and Mutual Accountability 5.83 10.00 Not on track PC 7.3 Biennial Agriculture Review Process 9.47 10.00 Not on track PC 7.3 Biennial Agriculture Review Process 9.47 10.00 Not on track						PC 4.4	Women participation in Agri-business	0.38	<u>5.00</u>	Not on track		
services Image: constraint of the services Image: constraint of the services Services <th< td=""><td>5</td><td>in Agriculture</td><td>1.99</td><td><u>3.00</u></td><td>Not on track</td><td>PC 5.1</td><td></td><td>0.00</td><td><u>3.00</u></td><td>Not on track</td></th<>	5	in Agriculture	1.99	<u>3.00</u>	Not on track	PC 5.1		0.00	<u>3.00</u>	Not on track		
g Resultance to Climate Variability 5.83 Z.00 Not on track PC 6.2 Investment in resilience building 6.67 10.02 Not on track 7 Mutual Actions and Results 5.10 Z.6Z Not on track PC 7.1 Country capacity for evidence based planning, impl. and M&E 0.00 3.00 Not on track PC 7.2 Peer Review and Mutual Accountability 5.83 10.00 Not on track PC 7.3 Biennial Agriculture Review Process 9.47 10.00 Not on track						PC 5.2	Intra-African Trade Policies and institutional conditions	3.99	<u>3.00</u>	On track		
Variability for Accountability for Actions and Results 5.10 Z.6Z Not on track Variability for Actions and Results 5.10 Z.6Z Not on track Variability for Actions and Results 5.10 Z.6Z Not on track Variability for Actions and Results 5.10 Z.6Z Not on track Variability for Actions and Results 5.10 Z.6Z Not on track Variability for Actions and Results 5.10 Z.6Z Not on track Variability for Actions and Results 5.10 Z.6Z Not on track Variability for Actions and Results 5.10 Z.6Z Not on track Variability for Actions and Results 5.10 Z.6Z Not on track Variability for Actions and Results 5.10 Not on track Variability for Actions and Results 3.38 Overall Progress	6		5,83	7.00	Not on track	PC 6.1	Resilience to climate related risks	5.00	<u>4.00</u>	On track		
Mutual Accountability for Actions and Results 5.10 Z.6Z Not on track PC 7.2 Peer Review and Mutual Accountability 5.83 10.00 Not on track PC 7.3 Biennial Agriculture Review Process 9.47 10.00 Not on track Overall Country Score 3.38 Overall Progress Not on track		Variability	5.05			PC 6.2	Investment in resilience building	6.67	<u>10.00</u>	Not on track		
Actions and Results PC.7.2 Peer Review and Mutual Accountability 5.83 10.00 Not on track PC 7.3 Biennial Agriculture Review Process 9.47 10.00 Not on track Overall Country Score 3.38 Overall Progress Not on track						PC 7.1		0.00	<u>3.00</u>	Not on track		
Overall Country Score 3.38 Overall Progress Not on track	7		5.10	<u>7.67</u>	Not on track	PC 7.2	Peer Review and Mutual Accountability	5.83	<u>10.00</u>	Not on track		
						PC 7.3	Biennial Agriculture Review Process	9.47	<u>10.00</u>	Not on track		
		0	verall Cou	ntry Score			Overall Progress	Γ	Not on tro	ack		

Niger

scores

4.11

/10 and is Not on track



			Country	y Name		Niger			
	Malabo	Commitmer	its Areas (T)			Commitments Categor	ries (C)		
Vo.	Item	T-score out of 10	Minimum for 2019	T-Progress	No.	Item	C-score out of 10	Minimum for 2019	C-Progress
					PC 1.1	Country CAADP Process	10.00	<u>10.00</u>	On track
1	Commitment to CAADP Process	9.22	<u>10.00</u>	Not on track	PC 1.2	CAADP based Cooperation, Partnership & Alliance	10.00	<u>10.00</u>	On track
					PC 1.3	CAADP based Policy & Institutional Review/ Setting/ Support	7.67	<u>10.00</u>	Not on track
					PC 2.1	Public Expenditures to Agriculture	6.81	<u>10.00</u>	Not on track
2	Investment Finance in Agriculture	2.40	<u>10.00</u>	Not on track	PC 2.2	Domestic Private Sector Investment in Agriculture	-	-	0.0
2		3.40	10.00	NOT ON TRUCK	PC 2.3	Foreign Private Sector Investment in Agriculture	-	1	0.0
					PC 2.4	Access to finance	0.00	<u>10.00</u>	Not on track
					PC 3.1	Access to Agriculture inputs and technologies	1.03	<u>8.25</u>	Not on track
					PC 3.2	Agricultural Productivity	3.96	<u>3.00</u>	On track
3	Ending Hunger	2.47	<u>5.04</u>	Not on track	PC 3.3	Post-Harvest Loss	0.24	<u>3.00</u>	Not on track
5	Linanig Hangel	2.47			PC 3.4	Social Protection	6.37	<u>10.00</u>	Not on track
					PC 3.5	Food security and Nutrition	0.09	<u>3.00</u>	Not on track
					PC 3.6	Food Safety	3.12	<u>3.00</u>	On track
				Not on track	PC 4.1	Agricultural GDP and Poverty Reduction	0.00	<u>4.75</u>	Not on track
4	Eradicating Poverty	0.00	<u>3.94</u>		PC 4.2	Inclusive PPPs for commodity value chains	0.00	<u>3.00</u>	Not on track
	through Agriculture	0.00			PC 4.3	Youth job in agriculture	0.00	<u>3.00</u>	Not on track
					PC 4.4	Women participation in Agri-business	0.00	<u>5.00</u>	Not on track
5	Intra-African Trade in Agriculture Commodities and	3.62	<u>3.00</u>	On track	PC 5.1	Intra-African Trade in agriculture commodities and services	0.00	<u>3.00</u>	Not on track
	services				PC 5.2	Intra-African Trade Policies and institutional conditions	7.25	<u>3.00</u>	On track
6	Resilience to Climate	3.39	<u>7.00</u>	Not on track	PC 6.1	Resilience to climate related risks	0.12	<u>4.00</u>	Not on track
	Variability				PC 6.2	Investment in resilience building	6.67	<u>10.00</u>	Not on track
	Mutual				PC 7.1	Country capacity for evidence based planning, impl. and M&E	0.65	<u>3.00</u>	Not on track
7	Accountability for Actions and Results	6.65	<u>7.67</u>	Not on track	PC 7.2	Peer Review and Mutual Accountability	10.00	<u>10.00</u>	On track
					PC 7.3	Biennial Agriculture Review Process	9.30	<u>10.00</u>	Not on track
	0	verall Cou	ntry Score	4.1		Overall Progress Not on track			

10%.

scores

5.18 /10 and is

Not on track

102.8%	100.0%	3.0%	19.0%	1.0%
for the quality of multi-sectorial and multistakeholder coordination.	for CAADP Process Completion.	for domestic food price volatilty.	of public agriculture expenditure as a share of agriculture value added.	of total agricultural research spendin as a share of agriculture GDP.
<u>Highlights of th</u>	ne 5 key areas tha 2.3%	<u>t require country's</u> 53.7%	attention:	71.0%
increase of the	of public	official	response to	of men and
value of intra- Africa trade of	agriculture expenditure as a	development assistance (ODA)	spending needs on resilience	women engaged in agriculture
	share of total	disbursed to	building	having access to
agricultural	public	agriculture, against ODA	initiatives, from the government	financial services
agricultural commodities and services.	expenditure.	commitments.	budget.	
commodities and	•	-	budget.	
commodities and	expenditure.	-	budget.	
commodities and services. <u>Recommendat</u>	expenditure.	-		e the shock

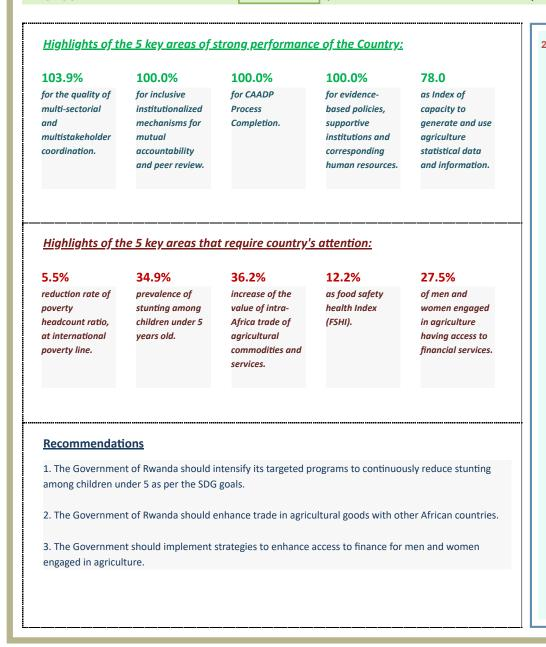
			Country	Name		Nigeria				
	Malabo	Commitmer	its Areas (T)			Commitments Categories (C)				
No.	Item	T-score out of 10	Minimum for 2019	T-Progress	No.	Item	C-score out of 10	Minimum for 2019	C-Progress	
					PC 1.1	Country CAADP Process	10.00	<u>10.00</u>	On track	
1	Commitment to CAADP Process	9.90	10.00	Not on track	PC 1.2	CAADP based Cooperation, Partnership & Alliance	10.00	<u>10.00</u>	On track	
	CAADF FIOLESS				PC 1.3	CAADP based Policy & Institutional Review/ Setting/ Support	9.70	<u>10.00</u>	Not on track	
	Investment Finance in Agriculture				PC 2.1	Public Expenditures to Agriculture	5.89	<u>10.00</u>	Not on track	
2		6.49	<u>10.00</u>	Not on track	PC 2.2	Domestic Private Sector Investment in Agriculture		-	0.0	
-		0.49	10.00	Not on track	PC 2.3	Foreign Private Sector Investment in Agriculture		1	0.0	
					PC 2.4	Access to finance	7.10	<u>10.00</u>	Not on track	
					PC 3.1	Access to Agriculture inputs and technologies	5.54	<u>8.25</u>	Not on track	
				PC 3.2	Agricultural Productivity	0.29	<u>3.00</u>	Not on track		
3	Ending Hunger	2.61	<u>5.04</u>	Not on track	PC 3.3	Post-Harvest Loss	5.29	<u>3.00</u>	On track	
					PC 3.4	Social Protection	0.00	<u>10.00</u>	Not on track	
					PC 3.5	Food security and Nutrition	1.56	<u>3.00</u>	Not on track	
					PC 3.6	Food Safety	3.00	<u>3.00</u>	Not on track	
	Eradicating Poverty through Agriculture			Not on track	PC 4.1	Agricultural GDP and Poverty Reduction	0.00	<u>4.75</u>	Not on track	
4		0.00	<u>3.94</u>		PC 4.2	Inclusive PPPs for commodity value chains	0.00	<u>3.00</u>	Not on track	
	through Agriculture				PC 4.3	Youth job in agriculture	0.01	<u>3.00</u>	Not on track	
					PC 4.4	Women participation in Agri-business	0.00	<u>5.00</u>	Not on track	
5	Intra-African Trade in Agriculture Commodities and	4.60	<u>3.00</u>	On track	PC 5.1	Intra-African Trade in agriculture commodities and services	1.91	<u>3.00</u>	Not on track	
	services				PC 5.2	Intra-African Trade Policies and institutional conditions	7.29	<u>3.00</u>	On track	
6	Resilience to Climate Variability	3.33	<u>7.00</u>	Not on track	PC 6.1	Resilience to climate related risks	0.00	<u>4.00</u>	Not on track	
	vanability				PC 6.2	Investment in resilience building	6.67	<u>10.00</u>	Not on track	
_	Mutual	0.24			PC 7.1	Country capacity for evidence based planning, impl. and M&E	9.81	<u>3.00</u>	On track	
7	Accountability for Actions and Results	9.31	<u>7.67</u>	On track	PC 7.2	Peer Review and Mutual Accountability	8.61	<u>10.00</u>	Not on track	
					PC 7.3	Biennial Agriculture Review Process	9.52	<u>10.00</u>	Not on track	
	0	verall Cou	ntry Score	5.1		Overall Progress		Not on tro	ack	

Rep. A. Saharawi	scores	n.a	/10 and is	Not on track	in implementing the Malabo Declaration on Agriculture transformation in Africa
			/10 and is /10 and is		in implementing the Malabo Declaration on Agriculture transformation in Africa Contry Scorecard for implementing Malabo Declaration Contry Name Rep. A. Saharawi Malabo Commitments Areas (1) Commitment Areas (1) Commitment Areas (1) Commitment Finance a Endige Hunger a Endige Hunger b Procession Data Endige Hunger Data Endige Hunger

/10 and is

On track

7.24



			Country I	Name		Rwanda					
	Malabo	Commitmen	ts Areas (T)			Commitments Categories (C)					
No.	Item	T-score out of 10	Minimum for 2019	T-Progress	No.	Item	C-score out of 10	Minimum for 2019	C-Progress		
	Commitment to CAADP Process				PC 1.1	Country CAADP Process	10.00	<u>10.00</u>	On track		
1		10.00	<u>10.00</u>	On track	PC 1.2	CAADP based Cooperation, Partnership & Alliance	10.00	<u>10.00</u>	On track		
					PC 1.3	CAADP based Policy & Institutional Review/ Setting/ Support	10.00	<u>10.00</u>	On track		
					PC 2.1	Public Expenditures to Agriculture	7.26	<u>10.00</u>	Not on track		
2	Investment Finance	E 00	<u>10.00</u>	Not on track	PC 2.2	Domestic Private Sector Investment in Agriculture	-	-	0.0		
2	in Agriculture	5.00	10.00	NOLON HULK	PC 2.3	Foreign Private Sector Investment in Agriculture	-	1	0.0		
					PC 2.4	Access to finance	2.75	<u>10.00</u>	Not on track		
	Ending Hunger			Not on track	PC 3.1	Access to Agriculture inputs and technologies	6.14	<u>8.25</u>	Not on track		
3 Er			<u>5.04</u>		PC 3.2	Agricultural Productivity	5.43	<u>3.00</u>	On track		
		4.87			PC 3.3	Post-Harvest Loss	3.93	<u>3.00</u>	On track		
		4.07	<u></u>		PC 3.4	Social Protection	7.70	<u>10.00</u>	Not on track		
					PC 3.5	Food security and Nutrition	1.90	<u>3.00</u>	Not on track		
					PC 3.6	Food Safety	4.15	<u>3.00</u>	On track		
			<u>3.94</u>	On track	PC 4.1	Agricultural GDP and Poverty Reduction	2.46	<u>4.75</u>	Not on track		
4	Eradicating Poverty	6.79			PC 4.2	Inclusive PPPs for commodity value chains	10.00	<u>3.00</u>	On track		
•	through Agriculture	0.10			PC 4.3	Youth job in agriculture	4.70	<u>3.00</u>	On track		
					PC 4.4	Women participation in Agri-business	10.00	<u>5.00</u>	On track		
5	Intra-African Trade in Agriculture Commodities and	4.70	<u>3.00</u>	On track	PC 5.1	Intra-African Trade in agriculture commodities and services	1.81	<u>3.00</u>	Not on track		
	services				PC 5.2	Intra-African Trade Policies and institutional conditions	7.58	<u>3.00</u>	On track		
6	Resilience to Climate	9.33	<u>7.00</u>	On track	PC 6.1	Resilience to climate related risks	10.00	<u>4.00</u>	On track		
	Variability	0.00			PC 6.2	Investment in resilience building	8.67	<u>10.00</u>	Not on track		
	Mutual				PC 7.1	Country capacity for evidence based planning, impl. and M&E	10.00	<u>3.00</u>	On track		
7	Accountability for Actions and Results	9.95	<u>7.67</u>	On track	PC 7.2	Peer Review and Mutual Accountability	10.00	<u>10.00</u>	On track		
					PC 7.3	Biennial Agriculture Review Process	9.84	<u>10.00</u>	Not on track		
	0	verall Cou	ntry Score	7.2		Overall Progress	[On trac	k		

5.18

/10 and is

Not on track

in implementing the Malabo Declaration on Agriculture transformation in Africa

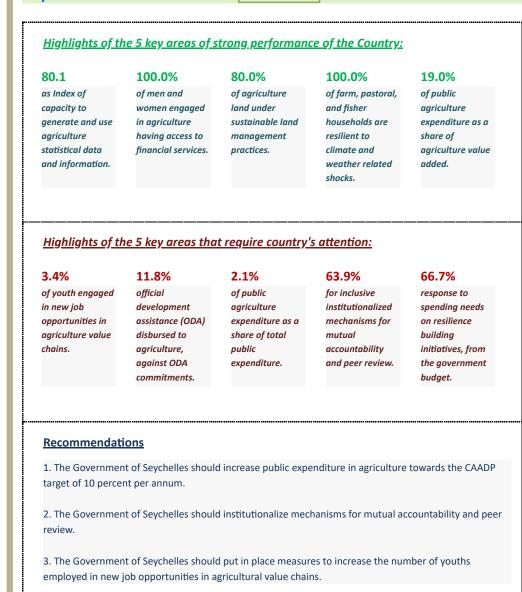
Highlights of the 5 key areas of strong performance of the Country: 2.3% 173.9% 101.5% 71.6 5.0 out of 5 for the quality of as Index of for domestic food agricultural increase of the multi-sectorial capacity to price volatilty. commodity value size of irrigated chains for which a areas, from its and generate and use PPP is established multistakeholder agriculture value of the year coordination. statistical data with strong 2000. and information. linkage to smallholder agriculture. *Highlights of the 5 key areas that require country's attention:* 20.1% 19.0% 13.5% 22.1% 25.2% increase of the prevalence of prevalence of of farmers having increase of value of intrastunting among underweight access to agricultural value Africa trade of children under 5 among children agriculture added per under 5 years old. advisory services. agricultural agricultural years old. commodities and worker. services. **Recommendations** 1. The Government of Senegal should implement targeted programs to reduce underweight and stunting among children under 5 as per the SDG goals. 2. The Government of Senegal should enhance trade in agricultural goods with other African countries. 3. The Government of Senegal should develop and implement strategies to improve and enhance access to finance for men and women engaged in agriculture.

2019 Country	Scorecard fo	r implementing	Malabo	Declaration
--------------	--------------	----------------	--------	-------------

			Country	Name		Senegal			
	Malabo	Commitmen	its Areas (T)			Commitments Categor	ies (C)		
lo.	ltem	T-score out of 10	Minimum for 2019	T-Progress	No.	Item	C-score out of 10	Minimum for 2019	C-Progress
					PC 1.1	Country CAADP Process	7.14	<u>10.00</u>	Not on track
ι	Commitment to CAADP Process	8.61	<u>10.00</u>	Not on track	PC 1.2	CAADP based Cooperation, Partnership & Alliance	10.00	<u>10.00</u>	On track
	CAADP Process				PC 1.3	CAADP based Policy & Institutional Review/ Setting/ Support	8.70	<u>10.00</u>	Not on track
					PC 2.1	Public Expenditures to Agriculture	7.87	<u>10.00</u>	Not on track
	Investment Finance	3.93	<u>10.00</u>	Not on track	PC 2.2	Domestic Private Sector Investment in Agriculture	-	2	0.0
Ì	in Agriculture	3.35	10.00	NOT ON TRUCK	PC 2.3	Foreign Private Sector Investment in Agriculture	-	1	0.0
					PC 2.4	Access to finance	0.00	<u>10.00</u>	Not on track
					PC 3.1	Access to Agriculture inputs and technologies	5.25	<u>8.25</u>	Not on track
				PC 3.2	Agricultural Productivity	1.23	<u>3.00</u>	Not on track	
	Ending Hunger	2.14	5.04	Not on track	PC 3.3	Post-Harvest Loss	0.00	<u>3.00</u>	Not on track
					PC 3.4	Social Protection	2.73	<u>10.00</u>	Not on track
					PC 3.5	Food security and Nutrition	0.99	<u>3.00</u>	Not on track
					PC 3.6	Food Safety	2.64	<u>3.00</u>	Not on track
	Eradicating Poverty through Agriculture			Not on track	PC 4.1	Agricultural GDP and Poverty Reduction	2.42	<u>4.75</u>	Not on track
1		3.10	<u>3.94</u>		PC 4.2	Inclusive PPPs for commodity value chains	10.00	<u>3.00</u>	On track
					PC 4.3	Youth job in agriculture	0.00	<u>3.00</u>	Not on track
					PC 4.4	Women participation in Agri-business	0.00	<u>5.00</u>	Not on track
5	Intra-African Trade in Agriculture Commodities and	4.02	<u>3.00</u>	On track	PC 5.1	Intra-African Trade in agriculture commodities and services	1.00	<u>3.00</u>	Not on track
	services				PC 5.2	Intra-African Trade Policies and institutional conditions	7.04	<u>3.00</u>	On track
5	Resilience to Climate Variability	4.80	<u>7.00</u>	Not on track	PC 6.1	Resilience to climate related risks	2.00	<u>4.00</u>	Not on track
	variability				PC 6.2	Investment in resilience building	7.61	<u>10.00</u>	Not on track
	Mutual				PC 7.1	Country capacity for evidence based planning, impl. and M&E	10.00	<u>3.00</u>	On track
7	Accountability for Actions and Results	9.64	<u>7.67</u>	On track	PC 7.2	Peer Review and Mutual Accountability	9.17	<u>10.00</u>	Not on track
					PC 7.3	Biennial Agriculture Review Process	9.75	<u>10.00</u>	Not on track
	0		ntry Score			Overall Progress which is the minimum overall SCORE for a country t		Not on tro	ack

/10 and is Not on track

in implementing the Malabo Declaration on Agriculture transformation in Africa



2019 Country Scorecard for implementing Malabo Declaration

			Country N	ame		Seychelles			
	Malabo	Commitmer	its Areas (T)			Commitments Categor	ies (C)		
No.	Item	T-score out of 10	Minimum for 2019	T-Progress	No.	Item	C-score out of 10	Minimum for 2019	C-Progress
					PC 1.1	Country CAADP Process	0.00	<u>10.00</u>	Not on track
1	Commitment to	2.22	<u>10.00</u>	Not on track	PC 1.2	CAADP based Cooperation, Partnership & Alliance	0.00	<u>10.00</u>	Not on track
	CAADP Process				PC 1.3	CAADP based Policy & Institutional Review/ Setting/ Support	6.67	<u>10.00</u>	Not on track
					PC 2.1	Public Expenditures to Agriculture	4.43	<u>10.00</u>	Not on track
2	Investment Finance	7.22	<u>10.00</u>	Not on track	PC 2.2	Domestic Private Sector Investment in Agriculture	-	4	0.0
in Agriculture	in Agriculture	7.22	10.00	Not on track	PC 2.3	Foreign Private Sector Investment in Agriculture	-		0.0
					PC 2.4	Access to finance	10.00	<u>10.00</u>	On track
				Not on track	PC 3.1	Access to Agriculture inputs and technologies	7.78	<u>8.25</u>	Not on track
3 En			<u>5.04</u>		PC 3.2	Agricultural Productivity	3.33	<u>3.00</u>	On track
	Ending Hunger	2.81			PC 3.3	Post-Harvest Loss	0.00	<u>3.00</u>	Not on track
					PC 3.4	Social Protection	0.00	<u>10.00</u>	Not on track
					PC 3.5	Food security and Nutrition	1.43	<u>3.00</u>	Not on track
					PC 3.6	Food Safety	4.35	<u>3.00</u>	On track
	Eradicating Poverty			Not on track	PC 4.1	Agricultural GDP and Poverty Reduction	0.00	<u>4.75</u>	Not on track
4		1.20	<u>3.94</u>		PC 4.2	Inclusive PPPs for commodity value chains	0.00	<u>3.00</u>	Not on track
	through Agriculture				PC 4.3	Youth job in agriculture	1.14	<u>3.00</u>	Not on track
					PC 4.4	Women participation in Agri-business	3.66	<u>5.00</u>	Not on track
5	Intra-African Trade in Agriculture Commodities and	1.82	<u>3.00</u>	Not on track	PC 5.1	Intra-African Trade in agriculture commodities and services	0.15	<u>3.00</u>	Not on track
	services				PC 5.2	Intra-African Trade Policies and institutional conditions	3.49	<u>3.00</u>	On track
6	Resilience to Climate	8.33	<u>7.00</u>	On track	PC 6.1	Resilience to climate related risks	10.00	<u>4.00</u>	On track
-	Variability	0.00			PC 6.2	Investment in resilience building	6.67	<u>10.00</u>	Not on track
	Mutual				PC 7.1	Country capacity for evidence based planning, impl. and M&E	10.00	<u>3.00</u>	On track
7	Accountability for Actions and Results	8.14	<u>7.67</u>	On track	PC 7.2	Peer Review and Mutual Accountability	6.39	<u>10.00</u>	Not on track
					PC 7.3	Biennial Agriculture Review Process	8.03	<u>10.00</u>	Not on track
	0		i ntry Score Benchmark is			Overall Progress which is the minimum overall SCORE for a country i		Not on tro	ack

5.34

scores

/10 and is

Not on track



2019 Country Scorecard	for implementing Malabo Declaration
------------------------	-------------------------------------

	Malabo	Commitmen	its Areas (T)			Commitments Categor	ries (C)		
Io.	Item	T-score out of 10	Minimum for 2019	T-Progress	No.	ltem	C-score out of 10	Minimum for 2019	C-Progress
					PC 1.1	Country CAADP Process	10.00	<u>10.00</u>	On track
1	Commitment to	8.92	<u>10.00</u>	Not on track	PC 1.2	CAADP based Cooperation, Partnership & Alliance	10.00	<u>10.00</u>	On track
	CAADP Process				PC 1.3	CAADP based Policy & Institutional Review/ Setting/ Support	6.76	<u>10.00</u>	Not on track
					PC 2.1	Public Expenditures to Agriculture	6.34	<u>10.00</u>	Not on track
2	Investment Finance	3.42	<u>10.00</u>	Not on track	PC 2.2	Domestic Private Sector Investment in Agriculture	-	-	0.0
2	in Agriculture	5.42	10.00	NOT ON TRUCK	PC 2.3	Foreign Private Sector Investment in Agriculture	-	1	0.0
					PC 2.4	Access to finance	0.50	<u>10.00</u>	Not on track
	Ending Hunger				PC 3.1	Access to Agriculture inputs and technologies	3.93	<u>8.25</u>	Not on track
					PC 3.2	Agricultural Productivity	1.28	<u>3.00</u>	Not on track
3		3.26	5.04	Not on track	PC 3.3	Post-Harvest Loss	9.21	<u>3.00</u>	On track
-		5.20			PC 3.4	Social Protection	0.00	<u>10.00</u>	Not on track
					PC 3.5	Food security and Nutrition	0.35	<u>3.00</u>	Not on track
					PC 3.6	Food Safety	4.79	<u>3.00</u>	On track
			<u>3.94</u>		PC 4.1	Agricultural GDP and Poverty Reduction	0.61	<u>4.75</u>	Not on track
4	Eradicating Poverty	5.46		On track	PC 4.2	Inclusive PPPs for commodity value chains	10.00	<u>3.00</u>	On track
	through Agriculture				PC 4.3	Youth job in agriculture	10.00	<u>3.00</u>	On track
					PC 4.4	Women participation in Agri-business	1.25	<u>5.00</u>	Not on track
5	Intra-African Trade in Agriculture Commodities and	5.86	<u>3.00</u>	On track	PC 5.1	Intra-African Trade in agriculture commodities and services	10.00	<u>3.00</u>	On track
	services				PC 5.2	Intra-African Trade Policies and institutional conditions	1.71	<u>3.00</u>	Not on track
6	Resilience to Climate	4.61	<u>7.00</u>	Not on track	PC 6.1	Resilience to climate related risks	0.84	<u>4.00</u>	Not on track
	Variability				PC 6.2	Investment in resilience building	8.39	<u>10.00</u>	Not on track
	Mutual				PC 7.1	Country capacity for evidence based planning, impl. and M&E	3.09	<u>3.00</u>	On track
7	Accountability for Actions and Results	5.86	<u>7.67</u>	Not on track	PC 7.2	Peer Review and Mutual Accountability	5.83	<u>10.00</u>	Not on track
					PC 7.3	Biennial Agriculture Review Process	8.65	<u>10.00</u>	Not on track
	0	verall Cou	ntry Score	5.3		Overall Progress		Not on tre	ack

-	om		
	\mathbf{n}	ы	
-			

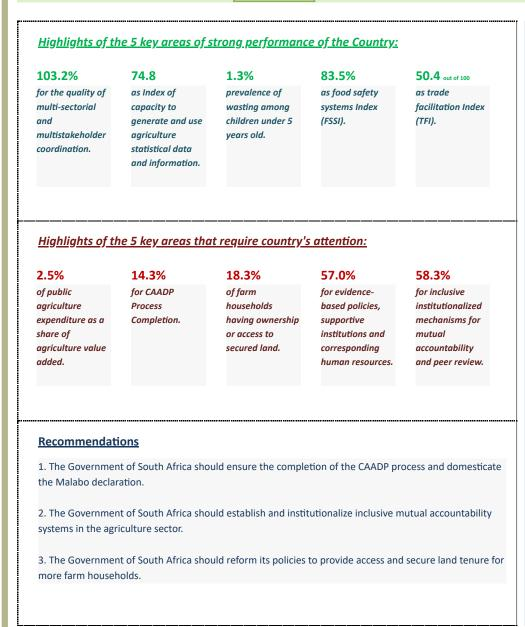
Not on track

								Country	Name		Somalia				
						Malabo	Commitmer	nts Areas (T)			Commitments Categor	ies (C)			
					No	. Item	T-score out of 10	Minimum for 2019	T-Progress	No.	Item	C-score out of 10	Minimum for 2019	C-Progres	
										PC 1.1	Country CAADP Process	2.86	<u>10.00</u>	Not on tra	
					1	Commitment to CAADP Process	3.37	<u>10.00</u>	Not on track	PC 1.2	CAADP based Cooperation, Partnership & Alliance	6.42	<u>10.00</u>	Not on tre	
						CAADP Process				PC 1.3	CAADP based Policy & Institutional Review/ Setting/ Support	0.83	<u>10.00</u>	Not on tr	
										PC 2.1	Public Expenditures to Agriculture	0.03	<u>10.00</u>	Not on tr	
						Investment Finance	0.01	10.00	Not on track	PC 2.2	Domestic Private Sector Investment in Agriculture	-	-	0.0	
					2	in Agriculture	0.01	<u>10.00</u>	NOT ON TRACK	PC 2.3	Foreign Private Sector Investment in Agriculture	-	1	0.0	
<u>lighlights of ti</u>	<u>he 5 key areas tha</u>	<u>it require country</u>	<u>'s attention:</u>							PC 2.4	Access to finance	0.00	<u>10.00</u>	Not on tr	
0.0%	10 70/	14 50/	38.6%	64.2%						PC 3.1	Access to Agriculture inputs and technologies	0.00	<u>8.25</u>	Not on tr	
0.6% or Country	19.7% <pre>prevalence of</pre>	14.5% <i>as food safety</i>	28.6% for CAADP	for the quality of						PC 3.2	Agricultural Productivity	0.00	<u>3.00</u>	Not on tr	
iennial Report	stunting among	systems Index	Process	multi-sectorial	3	Ending Hunger	0.11	<u>5.04</u>	Not on track	PC 3.3	Post-Harvest Loss	0.00	<u>3.00</u>	Not on tr	
mission.	children under 5	(FSSI).	Completion.	and						PC 3.4	Social Protection	0.00	<u>10.00</u>	Not on tr	
	years old.			multistakeholder						PC 3.5	Food security and Nutrition	0.20	<u>3.00</u>	Not on tr	
					coordination.						PC 3.6	Food Safety	0.48	<u>3.00</u>	Not on tr
										PC 4.1	Agricultural GDP and Poverty Reduction	0.00	<u>4.75</u>	Not on tr	
					4	Eradicating Poverty through Agriculture	0.00	<u>3.94</u>	Not on track	PC 4.2	Inclusive PPPs for commodity value chains	0.00	<u>3.00</u>	Not on tr	
						through Agriculture				PC 4.3	Youth job in agriculture	0.00	<u>3.00</u>	Not on tr	
										PC 4.4	Women participation in Agri-business	0.00	<u>5.00</u>	Not on tr	
<u>Recommendat</u>	<u>ions</u>				5	Intra-African Trade in Agriculture Commodities and	0.00	<u>3.00</u>	Not on track	PC 5.1	Intra-African Trade in agriculture commodities and services	0.00	<u>3.00</u>	Not on tr	
. The Governmer	nt of Somalia should e	ensure the completio	n of the CAADP prod	cess and domesticate the		services				PC 5.2	Intra-African Trade Policies and institutional conditions	0.00	<u>3.00</u>	Not on tr	
				anagement systems to	6	Resilience to Climate	0.00	<u>7.00</u>	Not on track	PC 6.1	Resilience to climate related risks	0.00	<u>4.00</u>	Not on tr	
ensure that all dat	ta required for BR pro	cess are reported.				Variability				PC 6.2	Investment in resilience building	0.00	<u>10.00</u>	Not on tr	
The Covernme	at of Complia should i	malement torgeted r	vograme to reduce a	tunting among children		Mutual				PC 7.1	Country capacity for evidence based planning, impl. and M&E	0.00	<u>3.00</u>	Not on tr	
inder 5 as per the		inplement targeted p	nograms to reduce s	stunting among children	7	Accountability for Actions and Results	0.35	<u>7.67</u>	Not on track	PC 7.2	Peer Review and Mutual Accountability	0.00	<u>10.00</u>	Not on tr	
inder 5 as per tile	. 500 goals.									PC 7.3	Biennial Agriculture Review Process	1.06	<u>10.00</u>	Not on tr	
. The Governmer	nt of Somalia should e	establish and strength	nen food safety syste	ems in the country.		0	verall Cou	intry Score	0.5	5	Overall Progress	Γ	Not on tr	ack	
							The 2019 E	Benchmark is	6.6	5	which is the minimum overall SCORE for a country i	o be on track	c in 2019.		

South Africa

scores 2.88

/10 and is Not on track



		с	ountry Na	me		South Africa			
	Malabo	Commitmer	nts Areas (T)			Commitments Categor	ies (C)		
No	Item	T-score out of 10	Minimum for 2019	T-Progress	No.	Item	C-score out of 10	Minimum for 2019	C-Progress
					PC 1.1	Country CAADP Process	1.43	<u>10.00</u>	Not on track
1	Commitment to CAADP Process	5.71	<u>10.00</u>	Not on track	PC 1.2	CAADP based Cooperation, Partnership & Alliance	10.00	<u>10.00</u>	On track
	CAADF FICESS				PC 1.3	CAADP based Policy & Institutional Review/ Setting/ Support	5.70	<u>10.00</u>	Not on track
					PC 2.1	Public Expenditures to Agriculture	0.78	<u>10.00</u>	Not on track
2	Investment Finance	0.43	<u>10.00</u>	10.00 Not on track PC 2.2 Domestic Private Sector Investment in Agriculture	-	-	0.0		
2	in Agriculture	0.45	10.00	NOT ON TRUCK	PC 2.3	Foreign Private Sector Investment in Agriculture	-	1	0.0
					PC 2.4	Access to finance	0.07	<u>10.00</u>	Not on track
					PC 3.1 Access to Agriculture inputs and technologies	Access to Agriculture inputs and technologies	0.31	<u>8.25</u>	Not on track
					PC 3.2	Agricultural Productivity	0.45	<u>3.00</u>	Not on track
3	Ending Hunger	0.83	<u>5.04</u>	Not on track	PC 3.3	Post-Harvest Loss	0.00	<u>3.00</u>	Not on track
				PC 3.4 Social Protection 0.00 PC 3.5 Food security and Nutrition 1.43	0.00	<u>10.00</u>	Not on track		
					PC 3.5	Food security and Nutrition	1.43	<u>3.00</u>	Not on track
					PC 3.6	Food Safety	2.78	<u>3.00</u>	Not on track
					PC 4.1	Agricultural GDP and Poverty Reduction	0.00	<u>4.75</u>	Not on track
4	Eradicating Poverty through Agriculture	0.00	<u>3.94</u>	Not on track	PC 4.2	Inclusive PPPs for commodity value chains	0.00	<u>3.00</u>	Not on track
	unough Agriculture				PC 4.3	Youth job in agriculture	0.00	<u>3.00</u>	Not on track
					PC 4.4	Women participation in Agri-business	0.00	<u>5.00</u>	Not on track
5	Intra-African Trade in Agriculture Commodities and	1.31	<u>3.00</u>	Not on track	PC 5.1	Intra-African Trade in agriculture commodities and services	0.11	<u>3.00</u>	Not on track
	services				PC 5.2	Intra-African Trade Policies and institutional conditions	2.52	<u>3.00</u>	Not on track
6	Resilience to Climate Variability	3.36	<u>7.00</u>	Not on track	PC 6.1	Resilience to climate related risks	0.06	<u>4.00</u>	Not on track
	sandonity				PC 6.2	Investment in resilience building	6.67	<u>10.00</u>	Not on track
	Mutual				PC 7.1	Country capacity for evidence based planning, impl. and M&E	10.00	<u>3.00</u>	On track
7	Accountability for Actions and Results	8.50	<u>7.67</u>	On track	PC 7.2	Peer Review and Mutual Accountability	5.83	<u>10.00</u>	Not on track
					PC 7.3	Biennial Agriculture Review Process	9.67	<u>10.00</u>	Not on track
	0	verall Cou	intry Score		-	Overall Progress		Not on tro	ack
		The 2019 E	Benchmark is	6.6		which is the minimum overall SCORE for a country t	o be on track	in 2019.	

Not on track



		C	ountry Na	me		South Sudan			
	Malabo	Commitmer	nts Areas (T)			Commitments Categor	ies (C)		
Vo.	ltem	T-score out of 10	Minimum for 2019	T-Progress	No.	Item	C-score out of 10	Minimum for 2019	C-Progress
					PC 1.1	Country CAADP Process	5.71	<u>10.00</u>	Not on track
1	Commitment to CAADP Process	6.23	<u>10.00</u>	Not on track	PC 1.2	CAADP based Cooperation, Partnership & Alliance	8.36	<u>10.00</u>	Not on track
					PC 1.3	CAADP based Policy & Institutional Review/ Setting/ Support	4.61	<u>10.00</u>	Not on track
					PC 2.1	Public Expenditures to Agriculture	5.98	<u>10.00</u>	Not on track
2	Investment Finance	6.34	10.00	PC 2.2 Domestic Private Sector Investment in Agriculture - PC 2.3 Foreign Private Sector Investment in Agriculture -	-	-	0.0		
2	in Agriculture	0.54	10.00			1	0.0		
					PC 2.4	Access to finance	6.70	<u>10.00</u>	Not on track
	Ending Hunger				PC 3.1	Access to Agriculture inputs and technologies	0.00	<u>8.25</u>	Not on track
					PC 3.2	Agricultural Productivity	0.48	<u>3.00</u>	Not on track
3		0.40	<u>5.04</u>	Not on track	PC 3.3	Post-Harvest Loss	0.00	<u>3.00</u>	Not on track
					PC 3.4	Social Protection	0.00	<u>10.00</u>	Not on track
					PC 3.5	Food security and Nutrition	1.91	<u>3.00</u>	Not on track
					PC 3.6	Food Safety	0.00	<u>3.00</u>	Not on track
					PC 4.1	Agricultural GDP and Poverty Reduction	0.00	<u>4.75</u>	Not on track
4	Eradicating Poverty	0.00	<u>3.94</u>	Not on track	PC 4.2	Inclusive PPPs for commodity value chains	0.00	<u>3.00</u>	Not on track
	through Agriculture				PC 4.3	Youth job in agriculture	0.00	<u>3.00</u>	Not on track
					PC 4.4	Women participation in Agri-business	0.00	<u>5.00</u>	Not on track
5	Intra-African Trade in Agriculture Commodities and	0.57	<u>3.00</u>	Not on track	PC 5.1	Intra-African Trade in agriculture commodities and services	0.00	<u>3.00</u>	Not on track
	services				PC 5.2	Intra-African Trade Policies and institutional conditions	1.15	<u>3.00</u>	Not on track
6	Resilience to Climate	0.00	<u>7.00</u>	Not on track	PC 6.1	Resilience to climate related risks	0.00	<u>4.00</u>	Not on track
	Variability				PC 6.2	Investment in resilience building	0.00	<u>10.00</u>	Not on track
	Mutual				PC 7.1	Country capacity for evidence based planning, impl. and M&E	3.52	<u>3.00</u>	On track
7	Accountability for Actions and Results	6.66	<u>7.67</u>	Not on track	PC 7.2	Peer Review and Mutual Accountability	8.89	<u>10.00</u>	Not on track
					PC 7.3	Biennial Agriculture Review Process	7.57	<u>10.00</u>	Not on track
	0	verall Cou	intry Score			Overall Progress	C	Not on tro	ack
		The 2019 E	Benchmark is	6.6		which is the minimum overall SCORE for a country t	o be on track	in 2019.	

Sudan

3.33 /10 and is

scores

s Not on track



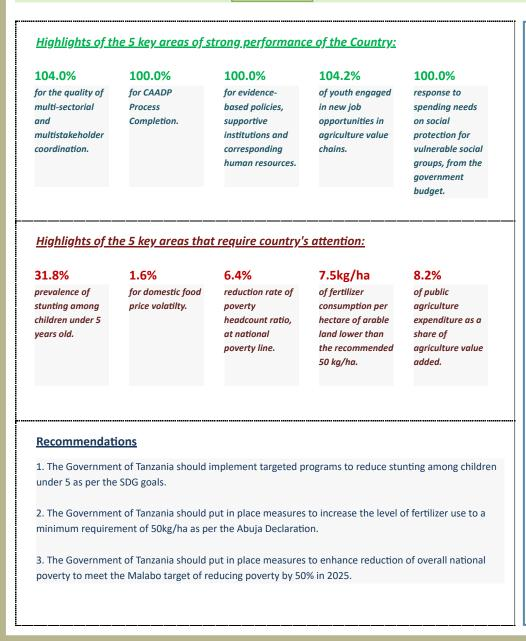
			Country	Name		Sudan			
	Malabo (Commitmer	its Areas (T)			Commitments Categor	ies (C)		
0.	Item	T-score out of 10	Minimum for 2019	T-Progress	No.	ltem	C-score out of 10	Minimum for 2019	C-Progress
					PC 1.1	Country CAADP Process	10.00	<u>10.00</u>	On track
L	Commitment to CAADP Process	7.92	10.00	Not on track	PC 1.2	CAADP based Cooperation, Partnership & Alliance	8.14	<u>10.00</u>	Not on track
	CAADP Process				PC 1.3	CAADP based Policy & Institutional Review/ Setting/ Support	5.62	<u>10.00</u>	Not on track
					PC 2.1	Public Expenditures to Agriculture	0.57	<u>10.00</u>	Not on track
2	Investment Finance	0.61	10.00	10.00 Not on track PC2.2 Domestic Private Sector Investment in Agriculture	-	4	0.0		
-	in Agriculture	0.01	10.00	Not on track	PC 2.3	Foreign Private Sector Investment in Agriculture	-	1	0.0
					PC 2.4	Access to finance	0.66	<u>10.00</u>	Not on track
					PC 3.1	Access to Agriculture inputs and technologies	1.22	<u>8.25</u>	Not on track
3 1					PC 3.2	Agricultural Productivity	3.33	<u>3.00</u>	On track
	Ending Hunger	2.59	<u>5.04</u>	Not on track	PC 3.3	Post-Harvest Loss	0.00	<u>3.00</u>	Not on track
	0.00				PC 3.4	Social Protection	9.00	<u>10.00</u>	Not on track
					PC 3.5	Food security and Nutrition	0.20	<u>3.00</u>	Not on track
					PC 3.6	Food Safety	1.76	<u>3.00</u>	Not on track
				Not on track	PC 4.1	Agricultural GDP and Poverty Reduction	0.00	<u>4.75</u>	Not on track
4	Eradicating Poverty	1.22	<u>3.94</u>		PC 4.2	Inclusive PPPs for commodity value chains	0.00	<u>3.00</u>	Not on track
	through Agriculture				PC 4.3	Youth job in agriculture	4.38	<u>3.00</u>	On track
					PC 4.4	Women participation in Agri-business	0.50	<u>5.00</u>	Not on track
5	Intra-African Trade in Agriculture Commodities and	1.12	<u>3.00</u>	Not on track	PC 5.1	Intra-African Trade in agriculture commodities and services	0.50	<u>3.00</u>	Not on track
	services				PC 5.2	Intra-African Trade Policies and institutional conditions	1.74	<u>3.00</u>	Not on track
6	Resilience to Climate	5.75	<u>7.00</u>	Not on track	PC 6.1	Resilience to climate related risks	4.83	<u>4.00</u>	On track
	Variability				PC 6.2	Investment in resilience building	6.67	<u>10.00</u>	Not on track
	Mutual				PC 7.1	Country capacity for evidence based planning, impl. and M&E	1.98	<u>3.00</u>	Not on track
7	Accountability for Actions and Results	4.11	<u>7.67</u>	Not on track	PC 7.2	Peer Review and Mutual Accountability	1.11	<u>10.00</u>	Not on track
					PC 7.3	Biennial Agriculture Review Process	9.25	<u>10.00</u>	Not on track
	0	verall Cou	ntry Score	3.3		Overall Progress		Not on tro	ack

5.08 /10 and is

scores

Not on track

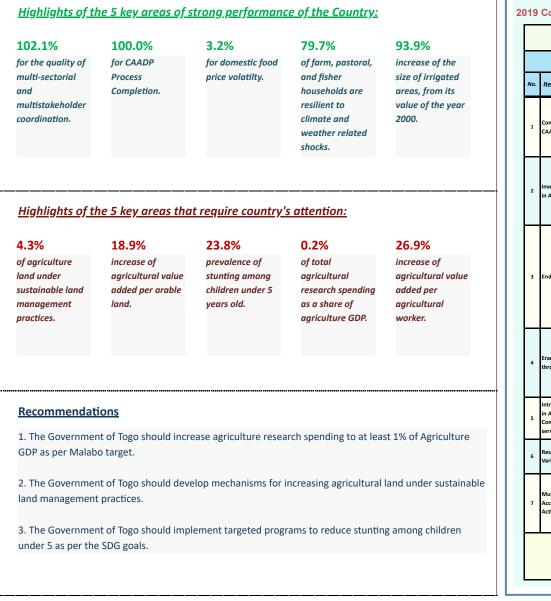
2



			Country N	lame		Tanzania			
	Malabo	Commitmen	ts Areas (T)			Commitments Categor	ies (C)		
No.	Item	T-score out of 10	Minimum for 2019	T-Progress	No.	Item	C-score out of 10	Minimum for 2019	C-Progress
					PC 1.1	Country CAADP Process	10.00	<u>10.00</u>	On track
1	Commitment to CAADP Process	10.00	<u>10.00</u>	On track	PC 1.2	CAADP based Cooperation, Partnership & Alliance	10.00	<u>10.00</u>	On track
	CARDI FIOLESS				PC 1.3	CAADP based Policy & Institutional Review/ Setting/ Support	10.00	<u>10.00</u>	On track
				PC 2.1 Public Expenditures to Agriculture	6.46	<u>10.00</u>	Not on track		
2	Investment Finance	3.26	<u>10.00</u>	Not on track	PC 2.2	Domestic Private Sector Investment in Agriculture	-	-	0.0
-	in Agriculture	3.20	10.00	Not on truck	PC 2.3	Foreign Private Sector Investment in Agriculture		1	0.0
					PC 2.4	Access to finance	0.06	<u>10.00</u>	Not on track
	Ending Hunger				PC 3.1	Access to Agriculture inputs and technologies	4.06	<u>8.25</u>	Not on track
					PC 3.2	Agricultural Productivity	0.00	<u>3.00</u>	Not on track
3		4.92	<u>5.04</u>		8.49	<u>3.00</u>	On track		
					PC 3.4	Social Protection	10.00	<u>10.00</u>	On track
					PC 3.5	Food security and Nutrition	3.72	<u>3.00</u>	On track
					PC 3.6	Food Safety	3.23	<u>3.00</u>	On track
			<u>3.94</u>	Not on track	PC 4.1	Agricultural GDP and Poverty Reduction	2.54	<u>4.75</u>	Not on track
4	Eradicating Poverty through Agriculture	3.13			PC 4.2	Inclusive PPPs for commodity value chains	0.00	<u>3.00</u>	Not on track
					PC 4.3	Youth job in agriculture	10.00	<u>3.00</u>	On track
_					PC 4.4	Women participation in Agri-business	0.00	<u>5.00</u>	Not on track
5	Intra-African Trade in Agriculture Commodities and	1.58	<u>3.00</u>	Not on track	PC 5.1	Intra-African Trade in agriculture commodities and services	0.00	<u>3.00</u>	Not on track
	services				PC 5.2	Intra-African Trade Policies and institutional conditions	3.16	<u>3.00</u>	On track
6	Resilience to Climate	4.68	<u>7.00</u>	Not on track	PC 6.1	Resilience to climate related risks	0.18	<u>4.00</u>	Not on track
	Variability				PC 6.2	Investment in resilience building	9.18	<u>10.00</u>	Not on track
	Mutual				PC 7.1	Country capacity for evidence based planning, impl. and M&E	5.92	<u>3.00</u>	On track
7	Accountability for Actions and Results	7.96	<u>7.67</u>	On track	PC 7.2	Peer Review and Mutual Accountability	8.33	<u>10.00</u>	Not on track
					PC 7.3	Biennial Agriculture Review Process	9.63	<u>10.00</u>	Not on track
	0	verall Cou	ntry Score			Overall Progress		Not on tra	ack
		The 2019 B	enchmark is	6.6		which is the minimum overall SCORE for a country t	o be on track	in 2019.	

scores 5.14

/10 and is Not on track



			Countr	y Name		Тодо			
	Malabo	Commitmen	ts Areas (T)			Commitments Categor	ies (C)		
No.	Item	T-score out of 10	Minimum for 2019	T-Progress	No.	Item	C-score out of 10	Minimum for 2019	C-Progress
					PC 1.1	Country CAADP Process	10.00	<u>10.00</u>	On track
1	Commitment to CAADP Process	9.24	<u>10.00</u>	Not on track	PC 1.2	CAADP based Cooperation, Partnership & Alliance	10.00	<u>10.00</u>	On track
	CAADF FIOLESS				PC 1.3	CAADP based Policy & Institutional Review/ Setting/ Support	7.71	<u>10.00</u>	Not on track
					PC 2.1	Public Expenditures to Agriculture	5.77	<u>10.00</u>	Not on track
2	Investment Finance	4.90	<u>10.00</u>	Not on track	PC 2.2	Domestic Private Sector Investment in Agriculture	-	-	0.0
•	in Agriculture	4.50	10.00	PC 2.3 Foreign Private Sector Investment in Agriculture	-	2	0.0		
					PC 2.4	Access to finance	4.02	<u>10.00</u>	Not on track
	Ending Hunger				PC 3.1	Access to Agriculture inputs and technologies	3.54	<u>8.25</u>	Not on track
					PC 3.2	Agricultural Productivity	4.61	<u>3.00</u>	On track
3		2.73	<u>5.04</u>	Not on track	PC 3.3	Post-Harvest Loss	4.28	<u>3.00</u>	On track
3		2.75		PC 3.4 Social Protection 0.21	0.21	<u>10.00</u>	Not on track		
					PC 3.5	Food security and Nutrition	1.23	<u>3.00</u>	Not on track
					PC 3.6	Food Safety	2.50	<u>3.00</u>	Not on track
	Eradicating Poverty	2.81	<u>3.94</u>		PC 4.1	Agricultural GDP and Poverty Reduction	2.59	<u>4.75</u>	Not on track
4				Not on track		8.00	<u>3.00</u>	On track	
	through Agriculture				PC 4.3	Youth job in agriculture	0.60	<u>3.00</u>	Not on track
					PC 4.4	Women participation in Agri-business	0.03	<u>5.00</u>	Not on track
5	Intra-African Trade in Agriculture Commodities and	4.14	<u>3.00</u>	On track	PC 5.1	Intra-African Trade in agriculture commodities and services	0.00	<u>3.00</u>	Not on track
	services				PC 5.2	Intra-African Trade Policies and institutional conditions	8.28	<u>3.00</u>	On track
6	Resilience to Climate	6.21	<u>7.00</u>	Not on track	PC 6.1	Resilience to climate related risks	5.71	<u>4.00</u>	On track
	Variability				PC 6.2	Investment in resilience building	6.71	<u>10.00</u>	Not on track
	Mutual				PC 7.1	Country capacity for evidence based planning, impl. and M&E	0.00	<u>3.00</u>	Not on track
7	Accountability for Actions and Results	5.96	<u>7.67</u>	Not on track	PC 7.2	Peer Review and Mutual Accountability	8.06	<u>10.00</u>	Not on track
					PC 7.3	Biennial Agriculture Review Process	9.82	<u>10.00</u>	Not on track
	0	verall Cou	ntry Score	5.14		Overall Progress		Not on tro	ack
		The 2019 B	enchmark is		5	which is the minimum overall SCORE for a country t	o be on track	in 2019.	

6.20

/10 and is Not on track



	Malabo	Commitmen	ts Areas (T)			Commitments Categor	ies (C)		
Vo.	ltem	T-score out of 10	Minimum for 2019	T-Progress	No.	Item	C-score out of 10	Minimum for 2019	C-Progress
					PC 1.1	Country CAADP Process	10.00	<u>10.00</u>	On track
1	Commitment to CAADP Process	9.31	<u>10.00</u>	Not on track	PC 1.2	CAADP based Cooperation, Partnership & Alliance	10.00	<u>10.00</u>	On track
	CAADF FIOLESS				PC 1.3	CAADP based Policy & Institutional Review/ Setting/ Support	7.94	<u>10.00</u>	Not on track
					PC 2.1	Public Expenditures to Agriculture	5.19	<u>10.00</u>	Not on track
2	Investment Finance	3.60	10.00 Not on track	-	4	0.0			
-	in Agriculture	3.00	10.00	Not on track	PC 2.3	Foreign Private Sector Investment in Agriculture	-	1	0.0
					PC 2.4	Access to finance	2.00	<u>10.00</u>	Not on track
					PC 3.1	Access to Agriculture inputs and technologies	7.99	<u>8.25</u>	Not on track
					PC 3.2	Agricultural Productivity	1.71	<u>3.00</u>	Not on track
3	Ending Hunger	4.78	<u>5.04</u>	Not on track	PC 3.3	Post-Harvest Loss	0.00	<u>3.00</u>	Not on track
					PC 3.4	Social Protection	10.00	<u>10.00</u>	On track
					PC 3.5	Food security and Nutrition	5.71	<u>3.00</u>	On track
					PC 3.6	Food Safety	3.29	<u>3.00</u>	On track
		5.62	<u>3.94</u>		PC 4.1	Agricultural GDP and Poverty Reduction	1.41	<u>4.75</u>	Not on track
4	Eradicating Poverty			On track	PC 4.2	Inclusive PPPs for commodity value chains	10.00	<u>3.00</u>	On track
	through Agriculture				PC 4.3	Youth job in agriculture	1.08	<u>3.00</u>	Not on track
					PC 4.4	Women participation in Agri-business	10.00	<u>5.00</u>	On track
5	Intra-African Trade in Agriculture Commodities and	3.73	<u>3.00</u>	On track	PC 5.1	Intra-African Trade in agriculture commodities and services	0.91	<u>3.00</u>	Not on track
	services				PC 5.2	Intra-African Trade Policies and institutional conditions	6.54	<u>3.00</u>	On track
6	Resilience to Climate Variability	7.05	<u>7.00</u>	On track	PC 6.1	Resilience to climate related risks	7.43	<u>4.00</u>	On track
	vanabiirty				PC 6.2	Investment in resilience building	6.67	<u>10.00</u>	Not on track
	Mutual				PC 7.1	Country capacity for evidence based planning, impl. and M&E	10.00	<u>3.00</u>	On track
7	Accountability for Actions and Results	9.34	<u>7.67</u>	On track	PC 7.2	Peer Review and Mutual Accountability	8.33	<u>10.00</u>	Not on track
					PC 7.3	Biennial Agriculture Review Process	9.68	<u>10.00</u>	Not on track
	0	verall Cou	ntry Score	6.2	0	Overall Progress		Not on tro	ack

Uganda

5.68 /10 and is

Not on track

in implementing the Malabo Declaration on Agriculture transformation in Africa

ior the quality of multi-sectorial and multistakeholder coordination.	for CAADP Process Completion.	for inclusive institutionalized mechanisms for	for domestic food price volatilty.	of agriculture land under
		mutual accountability and peer review.		sustainable land management practices.
Highlights of the 26.8% Increase of the value of intra- Africa trade of agricultural commodities and vervices.	5 key areas that 27.1% prevalence of stunting among children under 5 years old.	t require country's	5 attention: 10.2% prevalence of underweight among children under 5 years old.	3.4% of public agriculture expenditure as a share of agriculture value added.
Recommendation 1. The Government c among children unde	of Uganda should im er 5 as per the SDG ;	goals.	ograms to reduce stun gricultural expenditure	nting and underweig

scores

			Country	Name		Uganda			
	Malabo	Commitmer	its Areas (T)			Commitments Categor	ies (C)		
lo.	Item	T-score out of 10	Minimum for 2019	T-Progress	No.	ltem	C-score out of 10	Minimum for 2019	C-Progress
					PC 1.1	Country CAADP Process	10.00	<u>10.00</u>	On track
ı	Commitment to CAADP Process	9.04	10.00	Not on track	PC 1.2	CAADP based Cooperation, Partnership & Alliance	10.00	<u>10.00</u>	On track
	CAADF FIOLESS				PC 1.3	CAADP based Policy & Institutional Review/ Setting/ Support	7.11	<u>10.00</u>	Not on track
					PC 2.1	Public Expenditures to Agriculture	3.91	<u>10.00</u>	Not on track
2	Investment Finance	4.86	10.00 Not on track PC 2.2 Domestic Private Sector Investment in Agriculture PC 2.3 Foreign Private Sector Investment in Agriculture	-	4	0.0			
-	in Agriculture	4.00		not on theek		Foreign Private Sector Investment in Agriculture	4		0.0
					PC 2.4	Access to finance	5.81	<u>10.00</u>	Not on track
	Ending Hunger				PC 3.1	Access to Agriculture inputs and technologies	5.03	<u>8.25</u>	Not on track
					PC 3.2	Agricultural Productivity	2.70	<u>3.00</u>	Not on track
3		5.10	5.04	On track	PC 3.3	Post-Harvest Loss	8.92	<u>3.00</u>	On track
					PC 3.4	Social Protection	9.06	<u>10.00</u>	Not on track
					PC 3.5	Food security and Nutrition	2.35	<u>3.00</u>	Not on track
					PC 3.6	Food Safety	2.54	<u>3.00</u>	Not on track
				Not on track	PC 4.1	Agricultural GDP and Poverty Reduction	0.35	<u>4.75</u>	Not on track
4	Eradicating Poverty through Agriculture	2.10	<u>3.94</u>		PC 4.2	Inclusive PPPs for commodity value chains	6.00	<u>3.00</u>	On track
	through Agriculture				PC 4.3	Youth job in agriculture	2.05	<u>3.00</u>	Not on track
					PC 4.4	Women participation in Agri-business	0.00	<u>5.00</u>	Not on track
5	Intra-African Trade in Agriculture Commodities and	4.63	<u>3.00</u>	On track	PC 5.1	Intra-African Trade in agriculture commodities and services	1.34	<u>3.00</u>	Not on track
	services				PC 5.2	Intra-African Trade Policies and institutional conditions	7.93	<u>3.00</u>	On track
6	Resilience to Climate	7.39	<u>7.00</u>	On track	PC 6.1	Resilience to climate related risks	8.05	<u>4.00</u>	On track
	Variability				PC 6.2	Investment in resilience building	6.73	<u>10.00</u>	Not on track
	Mutual				PC 7.1	Country capacity for evidence based planning, impl. and M&E	0.00	<u>3.00</u>	Not on track
7	Accountability for Actions and Results	6.61	<u>7.67</u>	Not on track	PC 7.2	Peer Review and Mutual Accountability	10.00	<u>10.00</u>	On track
					PC 7.3	Biennial Agriculture Review Process	9.83	<u>10.00</u>	Not on track
	0	verall Cou	ntry Score	5.6		Overall Progress		Not on tro	ack

/10 and is

5.11

Not on track

in implementing the Malabo Declaration on Agriculture transformation in Africa



			Country	Name		Zambia					
	Malabo	Commitmer	its Areas (T)		Commitments Categories (C)						
No.	Item	T-score out of 10	Minimum for 2019	T-Progress	No.	Item	C-score out of 10	Minimum for 2019	C-Progress		
					PC 1.1	Country CAADP Process	10.00	<u>10.00</u>	On track		
1	Commitment to CAADP Process	9.23	<u>10.00</u>	Not on track	PC 1.2	CAADP based Cooperation, Partnership & Alliance	8.35	<u>10.00</u>	Not on track		
	CAADP Process				PC 1.3	CAADP based Policy & Institutional Review/ Setting/ Support	9.35	<u>10.00</u>	Not on track		
					PC 2.1	Public Expenditures to Agriculture	9.49	<u>10.00</u>	Not on track		
2	Investment Finance	6.33	10.00	Not on track	PC 2.2	Domestic Private Sector Investment in Agriculture	-	-	0.0		
2	in Agriculture	0.55	<u>10.00</u>	Not on track	PC 2.3	Foreign Private Sector Investment in Agriculture	-	1	0.0		
					PC 2.4	Access to finance	3.16	<u>10.00</u>	Not on track		
					PC 3.1	Access to Agriculture inputs and technologies	4.76	<u>8.25</u>	Not on track		
3	Ending Hunger			Not on track	PC 3.2	Agricultural Productivity	5.69	<u>3.00</u>	On track		
		4.34	<u>5.04</u>		PC 3.3	Post-Harvest Loss	0.00	<u>3.00</u>	Not on track		
					PC 3.4	Social Protection	10.00	<u>10.00</u>	On track		
					PC 3.5	Food security and Nutrition	2.12	<u>3.00</u>	Not on track		
					PC 3.6	Food Safety	3.48	<u>3.00</u>	On track		
		0.90			PC 4.1	Agricultural GDP and Poverty Reduction	0.00	<u>4.75</u>	Not on track		
4	Eradicating Poverty		<u>3.94</u>	Not on track	PC 4.2	Inclusive PPPs for commodity value chains	0.00	<u>3.00</u>	Not on track		
	through Agriculture			NOT ON TRACK	PC 4.3	Youth job in agriculture	3.62	<u>3.00</u>	On track		
					PC 4.4	Women participation in Agri-business	0.00	<u>5.00</u>	Not on track		
5	Intra-African Trade in Agriculture Commodities and	4.03	<u>3.00</u>	On track	PC 5.1	Intra-African Trade in agriculture commodities and services	1.40	<u>3.00</u>	Not on track		
	services				PC 5.2	Intra-African Trade Policies and institutional conditions	6.67	<u>3.00</u>	On track		
6	Resilience to Climate	3.60	<u>7.00</u>	Not on track	PC 6.1	Resilience to climate related risks	0.00	<u>4.00</u>	Not on track		
	Variability				PC 6.2	Investment in resilience building	7.20	<u>10.00</u>	Not on track		
	Mutual				PC 7.1	Country capacity for evidence based planning, impl. and M&E	2.40	<u>3.00</u>	Not on track		
7	Accountability for Actions and Results	7.34	<u>7.67</u>	Not on track	PC 7.2	Peer Review and Mutual Accountability	10.00	<u>10.00</u>	On track		
					PC 7.3	Biennial Agriculture Review Process	9.62	10.00	Not on track		

which is the minimum overall SCORE for a country to be on track in 2019.

The 2019 Benchmark is

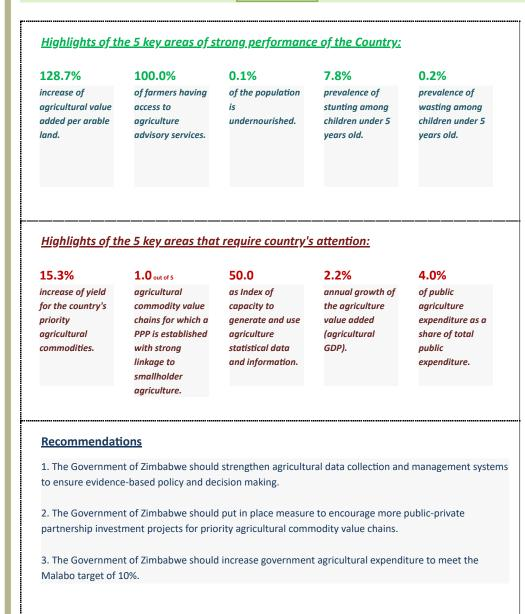
6.66

Zimbabwe

4.58 /10 and is

scores

Not on track



			Country Na	ame		Zimbabwe					
	Malabo	Commitmer	ts Areas (T)			Commitments Categories (C)					
No.	ltem	T-score out of 10	Minimum for 2019	T-Progress	No.	Item	C-score out of 10	Minimum for 2019	C-Progress		
					PC 1.1	Country CAADP Process	4.29	<u>10.00</u>	Not on track		
1	Commitment to CAADP Process	7.39	<u>10.00</u>	Not on track	PC 1.2	CAADP based Cooperation, Partnership & Alliance	8.31	<u>10.00</u>	Not on track		
	CAADF FIOLESS				PC 1.3	CAADP based Policy & Institutional Review/ Setting/ Support	9.58	<u>10.00</u>	Not on track		
					PC 2.1	Public Expenditures to Agriculture	5.54	<u>10.00</u>	Not on track		
2	Investment Finance	6.77	<u>10.00</u>	Not on track	PC 2.2	Domestic Private Sector Investment in Agriculture	-	-	0.0		
-	in Agriculture	0.77	10.00	Not on truck	PC 2.3	Foreign Private Sector Investment in Agriculture	-	4	0.0		
					PC 2.4	Access to finance	8.00	<u>10.00</u>	Not on track		
					PC 3.1	Access to Agriculture inputs and technologies	4.02	<u>8.25</u>	Not on track		
	Ending Hunger		<u>5.04</u>	Not on track	PC 3.2	Agricultural Productivity	5.05	<u>3.00</u>	On track		
3		2.78			PC 3.3	Post-Harvest Loss	0.00	<u>3.00</u>	Not on track		
					PC 3.4	Social Protection	0.00	<u>10.00</u>	Not on track		
					PC 3.5	Food security and Nutrition	5.29	<u>3.00</u>	On track		
					PC 3.6	Food Safety	2.34	<u>3.00</u>	Not on track		
			<u>3.94</u>	Not on track	PC 4.1	Agricultural GDP and Poverty Reduction	0.93	<u>4.75</u>	Not on track		
4	Eradicating Poverty through Agriculture	1.36			PC 4.2	Inclusive PPPs for commodity value chains	2.00	<u>3.00</u>	Not on track		
					PC 4.3	Youth job in agriculture	0.00	<u>3.00</u>	Not on track		
	Intra-African Trade				PC 4.4	Women participation in Agri-business Intra-African Trade in agriculture commodities and	2.50	<u>5.00</u> <u>3.00</u>	Not on track		
5	in Agriculture Commodities and	2.21	<u>3.00</u>	Not on track		services		3.00			
	services				PC 5.2	Intra-African Trade Policies and institutional conditions	4.19	<u>3.00</u>	On track		
6	Resilience to Climate Variability	5.46	<u>7.00</u>	Not on track	PC 6.1	Resilience to climate related risks	4.25	<u>4.00</u>	On track		
					PC 6.2	Investment in resilience building	6.67	<u>10.00</u>	Not on track		
	Mutual				PC 7.1	Country capacity for evidence based planning, impl. and M&E	2.91	<u>3.00</u>	Not on track		
7	Accountability for Actions and Results	6.06	<u>7.67</u>	Not on track	PC 7.2	Peer Review and Mutual Accountability	5.83	<u>10.00</u>	Not on track		
					PC 7.3	Biennial Agriculture Review Process	9.44	<u>10.00</u>	Not on track		
	0	verall Cou	ntry Score			Overall Progress		Not on tro	ack		
		The 2019 E	enchmark is	The 2019 Benchmark is 6.66 which is the minimum overall SCORE for a count							

Cent	-ral	rico	Do	a	ion
Celli	l ai	IICa	ne	H	

3.22 /10 and is

Not on track

in implementing the Malabo Declaration on Agriculture transformation in Africa

Regional analysis

This region is made up of nine (9) countries namely: Angola, Cameroon, Central African Republic, Chad, Congo, Democratic Republic of Congo, Equatorial Guinea, Gabon, Sao Tome and Principe. Under the joint coordination of ECCAS and SADC, most of these countries, except Sao Tome and Principe, submitted their reports representing 90% submission rate. The average score for the region is 3.22 which indicates that region is not on-track in meeting the CAADP/ Malabo commitments when assessed against the 6.6 benchmark for 2018.

scores

Out of the 8 countries of the region that reported, five are on track in establishing CAADP based cooperation, partnership and alliances while only 2 are on track in the completion of the CAADP Malabo Process and 1 only in establishing CAADP based policy and institutional support.

Central Africa has not fully established inclusive institutionalized mechanisms and platforms for CAADP Mutual Accountability and peer review with only 2 countries on track.

Public expenditure in agriculture and access to finance are still very low with scores of 3.71 and 1.12 respectively. Access to agricultural inputs and technology and agriculture productivity are still very low with scores of 1.84 and 0.58 respectively in the region. Apart from the indicator on youth in agriculture for which the region is on track, the region's performance on eradicating poverty through agriculture is still marginal.

While the region is on track for intra-African trade policies and institutional conditions, its performance on intra African trade of agriculture commodities and services is still a challenge with a score of 1.21.

The region therefore needs to pay attention to all the seven commitment areas. In addition, the region needs to consider and implement the following recommendations:

i) increase investment finance in agriculture to meet the 10 percent CAADP trarget
ii) improve access of men and women engaged in agriculture to financial and advisory services
iii) improve its data collection systems because most of the indicators were not reported on.

					Ce	ntral Africa Region				
	Malabo	Commitmer	nts Areas (T)		Commitments Categories (C)					
lo.	ltem	T-score out of 10	Minimum for 2019	T-Progress	No.	Item	C-score out of 10	Minimum for 2019	C-Progress	
					PC 1.1	Country CAADP Process	7.32	<u>10.00</u>	Not on track	
1	Commitment to CAADP Process	7.29	<u>10.00</u>	Not on track	PC 1.2	CAADP based Cooperation, Partnership & Alliance	8.08	<u>10.00</u>	Not on track	
	CAADF FIOLESS				PC 1.3	CAADP based Policy & Institutional Review/ Setting/ Support	6.46	<u>10.00</u>	Not on track	
					PC 2.1	Public Expenditures to Agriculture	3.71	<u>10.00</u>	Not on track	
2	Investment Finance in Agriculture	2.41	<u>10.00</u>	Not on track	PC 2.2	Domestic Private Sector Investment in Agriculture	-	4	0.0	
2		2.41	10.00	Not on track	PC 2.3	Foreign Private Sector Investment in Agriculture		1	0.0	
					PC 2.4	Access to finance	1.12	<u>10.00</u>	Not on track	
			<u>5.04</u>	Not on track	PC 3.1	Access to Agriculture inputs and technologies	1.84	<u>8.25</u>	Not on track	
3					PC 3.2	Agricultural Productivity	0.58	<u>3.00</u>	Not on track	
	Ending Hunger	1.02			PC 3.3	Post-Harvest Loss	0.00	<u>3.00</u>	Not on track	
					PC 3.4	Social Protection	0.51	<u>10.00</u>	Not on track	
					PC 3.5	Food security and Nutrition	1.13	<u>3.00</u>	Not on track	
					PC 3.6	Food Safety	2.08	<u>3.00</u>	Not on track	
		1.34	<u>3.94</u>	Not on track	PC 4.1	Agricultural GDP and Poverty Reduction	0.44	<u>4.75</u>	Not on track	
4	Eradicating Poverty				PC 4.2	Inclusive PPPs for commodity value chains	0.50	<u>3.00</u>	Not on track	
	through Agriculture				PC 4.3	Youth job in agriculture	3.05	<u>3.00</u>	On track	
					PC 4.4	Women participation in Agri-business	1.37	<u>5.00</u>	Not on track	
5	Intra-African Trade in Agriculture Commodities and	2.19	<u>3.00</u>	Not on track	PC 5.1	Intra-African Trade in agriculture commodities and services	1.21	<u>3.00</u>	Not on track	
	services				PC 5.2	Intra-African Trade Policies and institutional conditions	3.18	<u>3.00</u>	On track	
6	Resilience to Climate	3.39	<u>7.00</u>	Not on track	PC 6.1	Resilience to climate related risks	0.86	<u>4.00</u>	Not on track	
	Variability				PC 6.2	Investment in resilience building	5.92	<u>10.00</u>	Not on track	
	Mutual				PC 7.1	Country capacity for evidence based planning, impl. and M&E	0.72	<u>3.00</u>	Not on track	
7	Accountability for Actions and Results	4.89	<u>7.67</u>	Not on track	PC 7.2	Peer Review and Mutual Accountability	6.11	<u>10.00</u>	Not on track	
					PC 7.3	Biennial Agriculture Review Process	7.85	<u>10.00</u>	Not on track	
		Overall Re	gion Score	3.2	2	Overall Progress	Г	Not on tra	ick	
			Benchmark is	6.60		which is the minimum overall SCORE for a region to	_			

Eastern Africa Region			10.10	A		-	0.10	
	га	STP	rn A	A 11 C	R (U I		
	ᄂᅀ	JUL				5		

4.00 /10 and is

Not on track

in implementing the Malabo Declaration on Agriculture transformation in Africa

Regional analysis

The Eastern Africa region performed well in improving policies and institutional conditions to boost intra-African trade. Seven out of 12 countries are on track on this performance category. This good performance should be maintained so as to be on track in achieving the target of tripling intra-African trade where the region did not do well.

scores

The region did well in promoting initiatives on building resilience of production systems to reduce climate related risks. The region is on track to ensure that farm, pastoral, and fisher households have improved their resilience capacity to climate and weather-related risks. Seven out of 12 countries are on track on this performance category.

The Eastern Africa region is not spending enough in for agriculture in national budgets. None of the countries in the region is on track on this indicator. Neither has the region put in place or strengthened mechanisms to attract domestic private investment in agriculture. Only one country is on track on the indicator of access to finance.

The region has not been successful in promoting utilization of cost-effective and quality agricultural inputs, irrigation, mechanization, and agrochemicals for crops, fisheries, livestock and forestry to boost agricultural productivity. None of the countries in the region is on track on this indicator.

The region is not on track to sustainably raise agriculture sector growth and use it as a vehicle for poverty reduction. None of the countries in the region is on track on this indicator.

The region should consider the following recommendations:

i) Efforts to promote initiatives for building resilience of production systems to reduce climate related risks need to be maintained for the region to stay on track.

ii) Countries in the region should spend at least 10 percent of national expenditure in line with the CAADP commitment.

iii) The region needs to implement innovative mechanizations to facilitate access by agriculture value chain actors to agricultural inputs and technologies. These must be delivered in appropriate packages to boost agricultural productivity.

iv) The region needs to promote initiatives that facilitate preferential entry and participation of women in gainful and attractive agri-business. Women are important players in African agriculture and their empowerment will enable them to realize their full potential.

2019 Region	Scorecard 1	for imp	lementing	Malabo	Declarat	ion
-------------	-------------	---------	-----------	--------	----------	-----

					La	stern Africa Region			
	Malabo	Commitmer	its Areas (T)		Commitments Categories (C)				
ю.	ltem	T-score out of 10	Minimum for 2019	T-Progress	No.	Item	C-score out of 10	Minimum for 2019	C-Progress
					PC 1.1	Country CAADP Process	6.92	<u>10.00</u>	Not on track
1	Commitment to	7.01	<u>10.00</u>	Not on track	PC 1.2	CAADP based Cooperation, Partnership & Alliance	7.59	<u>10.00</u>	Not on track
	CAADP Process				PC 1.3	CAADP based Policy & Institutional Review/ Setting/ Support	6.51	<u>10.00</u>	Not on track
					PC 2.1	Public Expenditures to Agriculture	4.16	<u>10.00</u>	Not on track
2	Investment Finance	2.74	<u>10.00</u>	Not on track	PC 2.2	Domestic Private Sector Investment in Agriculture	-	-	0.0
2	in Agriculture	3.74	10.00	NOT ON TRACK	PC 2.3	Foreign Private Sector Investment in Agriculture	-	2	0.0
					PC 2.4	Access to finance	3.31	<u>10.00</u>	Not on track
					PC 3.1	Access to Agriculture inputs and technologies	3.49	<u>8.25</u>	Not on track
					PC 3.2	Agricultural Productivity	1.82	<u>3.00</u>	Not on track
3	Ending Hunger	2.62	<u>5.04</u>	Not on track	PC 3.3	Post-Harvest Loss	1.64	<u>3.00</u>	Not on track
		2.02			PC 3.4	Social Protection	4.93	<u>10.00</u>	Not on track
					PC 3.5	Food security and Nutrition	1.32	<u>3.00</u>	Not on track
					PC 3.6	Food Safety	2.51	<u>3.00</u>	Not on track
					PC 4.1	Agricultural GDP and Poverty Reduction	0.80	<u>4.75</u>	Not on track
4	Eradicating Poverty	1.76	<u>3.94</u>	Not on track	PC 4.2	Inclusive PPPs for commodity value chains	2.00	<u>3.00</u>	Not on track
	through Agriculture	1.76	<u></u>		PC 4.3	Youth job in agriculture	2.31	<u>3.00</u>	Not on track
					PC 4.4	Women participation in Agri-business	1.92	<u>5.00</u>	Not on track
5	Intra-African Trade in Agriculture Commodities and	2.51	<u>3.00</u>	Not on track	PC 5.1	Intra-African Trade in agriculture commodities and services	1.26	<u>3.00</u>	Not on track
	services				PC 5.2	Intra-African Trade Policies and institutional conditions	3.76	<u>3.00</u>	On track
6	Resilience to Climate	4.80	7.00	Not on track	PC 6.1	Resilience to climate related risks	4.47	<u>4.00</u>	On track
	Variability				PC 6.2	Investment in resilience building	5.12	<u>10.00</u>	Not on track
	Mutual				PC 7.1	Country capacity for evidence based planning, impl. and M&E	2.99	<u>3.00</u>	Not on track
7	Accountability for Actions and Results	5.58	<u>7.67</u>	Not on track	PC 7.2	Peer Review and Mutual Accountability	5.98	<u>10.00</u>	Not on track
					PC 7.3	Biennial Agriculture Review Process	7.75	<u>10.00</u>	Not on track
	C	Overall Re	gion Score	4.0		Overall Progress		Not on tro	ack

Northern Africa Region

2.65 /10 and is

Not on track

in implementing the Malabo Declaration on Agriculture transformation in Africa

Regional analysis

This region is made up of seven (7) countries namely: Algeria, Egypt, Libya, Mauritania, Morocco, Sahrawi Republic and Tunisia. Out of the seven (7) Member States from the region, only three (3) reported data on progress. These countries and their respective scores for this reporting period are: Mauritania (5.37), Morocco (6.96) and Tunisia (6.20) and only Morocco is on track.

scores

Of the twenty four performance categories in the BR, the Northern Africa region is on track in only two (2): Inclusive PPPs for commodity value chains (PC4.4), and Country capacity for evidence-based planning, implementation and M&E. (Overall, the region is not on track on any of the seven (7) Malabo Commitment Areas. The overall regional score is 2.65, compared with a benchmark of 6.66. Therefore, the region as a whole is not on track.

The region needs to improve increase on the number of countries reporting on CAADP implementation and also to intensify efforts on all commitments.

	Malabo	Commitmer	nts Areas (T)			Commitments Categories (C)				
lo.	ltem	T-score out of 10	Minimum for 2019	T-Progress	No.	Item	C-score out of 10	Minimum for 2019	C-Progress	
					PC 1.1	Country CAADP Process	4.29	<u>10.00</u>	Not on track	
1	Commitment to CAADP Process	4.10	10.00	Not on track	PC 1.2	CAADP based Cooperation, Partnership & Alliance	4.29	<u>10.00</u>	Not on track	
	CAADF FIOLESS				PC 1.3	CAADP based Policy & Institutional Review/ Setting/ Support	3.72	<u>10.00</u>	Not on track	
					PC 2.1	Public Expenditures to Agriculture	2.77	<u>10.00</u>	Not on track	
2	Investment Finance	1.90	<u>10.00</u>	Not on track	PC 2.2	Domestic Private Sector Investment in Agriculture	-	-	0.0	
-	in Agriculture	1.50	10.00	Not on track	PC 2.3	Foreign Private Sector Investment in Agriculture	-	4	0.0	
					PC 2.4	Access to finance	1.03	<u>10.00</u>	Not on track	
					PC 3.1	Access to Agriculture inputs and technologies	2.74	<u>8.25</u>	Not on track	
					PC 3.2	Agricultural Productivity	0.48	<u>3.00</u>	Not on track	
3	Ending Hunger	1.43	<u>5.04</u>	Not on track	PC 3.3	Post-Harvest Loss	0.00	<u>3.00</u>	Not on track	
					PC 3.4	Social Protection	2.49	<u>10.00</u>	Not on track	
					PC 3.5	Food security and Nutrition	1.40	<u>3.00</u>	Not on track	
					PC 3.6	Food Safety	1.46	<u>3.00</u>	Not on track	
			<u>3.94</u>		PC 4.1	Agricultural GDP and Poverty Reduction	0.45	<u>4.75</u>	Not on track	
4	Eradicating Poverty through Agriculture	1.94		Not on track	PC 4.2	Inclusive PPPs for commodity value chains	3.14	<u>3.00</u>	On track	
	tinougii Agriculture				PC 4.3	Youth job in agriculture	1.77	<u>3.00</u>	Not on track	
					PC 4.4	Women participation in Agri-business	2.38	<u>5.00</u>	Not on track	
5	Intra-African Trade in Agriculture Commodities and	1.61	<u>3.00</u>	Not on track	PC 5.1	Intra-African Trade in agriculture commodities and services	0.32	<u>3.00</u>	Not on track	
	services				PC 5.2	Intra-African Trade Policies and institutional conditions	2.90	<u>3.00</u>	Not on track	
6	Resilience to Climate Variability	3.62	<u>7.00</u>	Not on track	PC 6.1	Resilience to climate related risks	3.49	<u>4.00</u>	Not on track	
	variability				PC 6.2	Investment in resilience building	3.74	<u>10.00</u>	Not on track	
	Mutual				PC 7.1	Country capacity for evidence based planning, impl. and M&E	4.07	<u>3.00</u>	On track	
7	Accountability for Actions and Results	3.95	<u>7.67</u>	Not on track	PC 7.2	Peer Review and Mutual Accountability	3.69	<u>10.00</u>	Not on track	
					PC 7.3	Biennial Agriculture Review Process	4.10	<u>10.00</u>	Not on track	
	(Overall Re	gion Score	2.6		Overall Progress		Not on tre	ack	

Southern Africa Region

4.27 /10 and is

Not on track

in implementing the Malabo Declaration on Agriculture transformation in Africa

Regional analysis

This region is made up of twelve (12) countries namely: Angola, Botswana, Lesotho, Madagascar, Malawi, Mauritius, Mozambique, Namibia, South Africa, Eswatini, Zambia and Zimbabwe. Under the joint coordination of SADC and COMESA, all 12 countries submitted their reports representing 100% submission rate. The overall average score for the region is 4.27, which indicates that region is not on-track in meeting the CAADP Malabo commitments when assessed against the 6.66 benchmark for 2019. This, however, represents a 9.8% improvement on performance when compared to the inaugural BR report. Among the 12 countries, none is on-track.

scores

Southern Africa is not on-track in any of the seven Malabo commitments in the 2020 BR whilst it was on track on four commitments in the inaugural BR. The details at country level, however, show that countries with relatively good agricultural data management systems seem to be performing better in the Biennial Review process. Secondly, aligning and implementing policies and programmes based on CAADP principles contribute to better performance of the countries (meeting the targets set in the Malabo/CAADP process and agriculture sector performance). This is depicted by the fact that five (5) countries (Eswatini, Madagascar, Malawi, Mauritius and, South Africa) are on track when it comes to implementing the CAADP Process. Thirdly, openness to trade has contributed to good performance on intra-regional trade in the region (six countries are on track; Madagascar, Mauritius, Mozambique, Namibia, Zambia and Zimbabwe).

The region needs to pay attention to all the commitments and consider implementing the following recommendations: There should be a further drive towards public expenditure in agriculture; Member States need to be increase access to agriculture inputs and technologies; there is need for Member States to enhance investment in resilience building; Member states should strengthen agricultural data collection and management systems to ensure that all Malabo Declaration goals and targets are reported on in future; Member states should increase the quantity and quality of investments that improve and sustain the performance of the agriculture sector to end hunger and poverty reduction; Member states should domesticate the Malabo Declaration and targets into their NAIPs; Member states should increase investments in resilience building in order to make households resilient to climate and weather related shocks.

					Sou	thern Africa Region			
	Malabo	Commitmer	nts Areas (T)		Commitments Categories (C)				
No.	ltem	T-score out of 10	Minimum for 2019	T-Progress	No.	Item	C-score out of 10	Minimum for 2019	C-Progress
					PC 1.1	Country CAADP Process	6.19	<u>10.00</u>	Not on track
1	Commitment to CAADP Process	7.50	<u>10.00</u>	Not on track	PC 1.2	CAADP based Cooperation, Partnership & Alliance	9.08	<u>10.00</u>	Not on track
	CRADI FIOLESS				PC 1.3	CAADP based Policy & Institutional Review/ Setting/ Support	7.25	<u>10.00</u>	Not on track
					PC 2.1	Public Expenditures to Agriculture	6.37	<u>10.00</u>	Not on track
2	Investment Finance	4.15	10.00	Not on track	PC 2.2	Domestic Private Sector Investment in Agriculture	-	-	0.0
2	in Agriculture	4.15	10.00	Not on track	PC 2.3	Foreign Private Sector Investment in Agriculture	-	4	0.0
					PC 2.4	Access to finance	1.93	<u>10.00</u>	Not on track
					PC 3.1	Access to Agriculture inputs and technologies	3.75	<u>8.25</u>	Not on track
					PC 3.2	Agricultural Productivity	1.56	<u>3.00</u>	Not on track
3	Ending Hunger	2.47	5.04	Not on track	PC 3.3	Post-Harvest Loss	1.22	<u>3.00</u>	Not on track
		2.47	5104		PC 3.4	Social Protection	3.68	<u>10.00</u>	Not on track
					PC 3.5	Food security and Nutrition	1.68	<u>3.00</u>	Not on track
					PC 3.6	Food Safety	2.96	<u>3.00</u>	Not on track
					PC 4.1	Agricultural GDP and Poverty Reduction	0.73	<u>4.75</u>	Not on track
4	Eradicating Poverty	1.25	<u>3.94</u>	Not on track	PC 4.2	Inclusive PPPs for commodity value chains	1.17	<u>3.00</u>	Not on track
	through Agriculture				PC 4.3	Youth job in agriculture	2.00	<u>3.00</u>	Not on track
					PC 4.4	Women participation in Agri-business	1.12	<u>5.00</u>	Not on track
5	Intra-African Trade in Agriculture Commodities and	2.91	<u>3.00</u>	Not on track	PC 5.1	Intra-African Trade in agriculture commodities and services	1.52	<u>3.00</u>	Not on track
	services				PC 5.2	Intra-African Trade Policies and institutional conditions	4.31	<u>3.00</u>	On track
6	Resilience to Climate	4.65	<u>7.00</u>	Not on track	PC 6.1	Resilience to climate related risks	2.83	<u>4.00</u>	Not on track
	Variability				PC 6.2	Investment in resilience building	6.47	<u>10.00</u>	Not on track
	Mutual				PC 7.1	Country capacity for evidence based planning, impl. and M&E	3.91	<u>3.00</u>	On track
7	Accountability for Actions and Results	6.95	<u>7.67</u>	Not on track	PC 7.2	Peer Review and Mutual Accountability	7.48	<u>10.00</u>	Not on track
					PC 7.3	Biennial Agriculture Review Process	9.48	<u>10.00</u>	Not on track
	(Overall Re	gion Score	4.2		Overall Progress		Not on tra	ack

4.94 /10 and is

Not on track

in implementing the Malabo Declaration on Agriculture transformation in Africa

Regional analysis

The region is under the coordination of the Economic Community of West African States (ECOWAS). The fifteen (15) countries that make up the region are: Benin, Burkina Faso, Cabo Verde, Côte d'Ivoire, The Gambia, Ghana, Guinea, Guinea-Bissau, Liberia, Mali, Niger, Nigeria, Senegal, Sierra Leone, and Togo. The submission rate increased from 93% (in the last report) to 100% in the current report. The average score for the region is 4.96, which indicates that the region is not on-track in meeting the CAADP/Malabo commitments when assessed against the 6.66 benchmark for 2019. Although the region is not on-track, its performance improved by 36.6% compared to the last report. Among the fifteen (15) countries, only two (2) are on-track namely: Ghana and Mali. All the twelve countries that submitted during the first BR and are not on-track this time improved on their previous performance with average increase of 65.7%.

scores

West Africa is on-track in only one (1) out of the seven (7) commitments of Malabo, which is Intra-African Trade in Agricultural Commodities and Services. For this commitment, 14 out of the 15 ECOWAS Member States are on track.

Out of the 7 countries that are in track in tripling intra African trade in agricultural goods and services, 3 are from the region: Benin, Guinea and Sierra Leone. The region's good performance in Intra-African Trade in Agricultural goods and services can be attributed to various trade facilitation mechanisms, including free movement of persons and goods within the ECOWAS region.

Furthermore, the region has put in place regional policies and regulations that promote trade as well as facilitate the implementation of such policies and regulations. This explains that the region as a whole as well as 12 Member States are on track on "Intra-African Trade Policies and Institutional Conditions".

In order to improve its performance, the region needs to pay special attention to the following performance categories: (i) public expenditures in agriculture; (ii) access to finance and (iii) access to Agriculture Inputs and technologies. Therefore, the following recommendations are made: i)- Advocacy for more agriculture funding by MS; ii)- Advocacy to promote access of smallholders including women and youth to financial services; and iii)- Strengthening the regional programmes dealing with agricultural inputs and technologies and strengthen collaboration with research organizations (international, regional and national).

2019 Region Scorecard for implementing Malabo Declaration

					v	Vest Africa Region			
	Malabo	Commitmer	its Areas (T)		Commitments Categories (C)				
lo.	Item	T-score out of 10	Minimum for 2019	T-Progress	No.	Item	C-score out of 10	Minimum for 2019	C-Progress
					PC 1.1	Country CAADP Process	9.33	<u>10.00</u>	Not on track
1	Commitment to CAADP Process	8.85	10.00	Not on track	PC 1.2	CAADP based Cooperation, Partnership & Alliance	9.05	<u>10.00</u>	Not on track
	CAADF FIOLESS				PC 1.3	CAADP based Policy & Institutional Review/ Setting/ Support	8.18	<u>10.00</u>	Not on track
					PC 2.1	Public Expenditures to Agriculture	5.87	<u>10.00</u>	Not on track
2	Investment Finance	3.97	<u>10.00</u>	Not on track	PC 2.2	Domestic Private Sector Investment in Agriculture	-	-	0.0
-	in Agriculture	3.57	10.00	Not on track	PC 2.3	Foreign Private Sector Investment in Agriculture	-	4	0.0
					PC 2.4	Access to finance	2.08	<u>10.00</u>	Not on track
					PC 3.1	Access to Agriculture inputs and technologies	3.93	<u>8.25</u>	Not on track
					PC 3.2	Agricultural Productivity	1.82	<u>3.00</u>	Not on track
3	Ending Hunger	2.62	<u>5.04</u>	Not on track	PC 3.3	Post-Harvest Loss	2.06	<u>3.00</u>	Not on track
					PC 3.4	Social Protection	2.92	<u>10.00</u>	Not on track
					PC 3.5	Food security and Nutrition	1.68	<u>3.00</u>	Not on track
					PC 3.6	Food Safety	3.31	<u>3.00</u>	On track
		adicating Poverty rough Agriculture 2.47	<u>3.94</u>		PC 4.1	Agricultural GDP and Poverty Reduction	1.56	<u>4.75</u>	Not on track
4	Eradicating Poverty			Not on track	PC 4.2	Inclusive PPPs for commodity value chains	4.00	<u>3.00</u>	On track
	tinougii Agriculture				PC 4.3	Youth job in agriculture	3.15	<u>3.00</u>	On track
					PC 4.4	Women participation in Agri-business	1.19	<u>5.00</u>	Not on track
5	Intra-African Trade in Agriculture Commodities and	4.09	<u>3.00</u>	On track	PC 5.1	Intra-African Trade in agriculture commodities and services	2.00	<u>3.00</u>	Not on track
	services				PC 5.2	Intra-African Trade Policies and institutional conditions	6.18	<u>3.00</u>	On track
6	Resilience to Climate Variability	5.46	<u>7.00</u>	Not on track	PC 6.1	Resilience to climate related risks	3.91	<u>4.00</u>	Not on track
	variability				PC 6.2	Investment in resilience building	7.02	<u>10.00</u>	Not on track
	Mutual				PC 7.1	Country capacity for evidence based planning, impl. and M&E	3.73	<u>3.00</u>	On track
7	Accountability for Actions and Results	7.08	<u>7.67</u>	Not on track	PC 7.2	Peer Review and Mutual Accountability	8.06	<u>10.00</u>	Not on track
					PC 7.3	Biennial Agriculture Review Process	9.45	<u>10.00</u>	Not on track
	(Overall Re	gion Score	4.9		Overall Progress		Not on tro	ack
		The 2019 E	Benchmark is			which is the minimum overall SCORE for a region to	be on track in	2019.	

4.03

scores

Not on track

/10 and is

in implementing the Malabo Declaration on Agriculture transformation in Africa

Continental analysis

The continent remains off-track in achieving the overall CAADP Malabo Declaration commitments, obtaining an overall score of 4.52 compared to the benchmark of 6.66 to be on-track. With the relatively higher benchmark of 6.66 in this reporting period compared to the 3.94 in the previous reporting period, the rate of progress in the continent appears to have been slower than expected, somewhat dampening the momentum gained in 2017 when its overall score of 3.60 then was much closer to the 3.94 benchmark.

Furthermore, the continent is only on-track in one commitment on "Boosting Intra-African Trade in Agriculture Commodities" (Commitment 5) in this reporting period, compared to being on-track in four of the seven commitments in the 2017 reporting period. The continent lost its traction in Re-committing to CAADP Process (Commitment 1), Halving Poverty through Agriculture (Commitment 4), and Mutual Accountability for Actions and Results (Commitment 7).

This low performance is reflected in only 4 countries (Ghana, Mali, Morocco, and Rwanda) being on track, as opposed to 20 in the 2017 period, with 17 of the initial 20 countries dropping off and Ghana, which was off-track then, joining the remaining three.

Regarding Commitment 5 on Boosting Intra-African Trade in Agriculture Commodities, the only commitment for which the continent was on track, 28 of the 49 reporting countries were assessed to be on-track. Only four countries met the target of spending at least 10 percent of the total national expenditure on agriculture and these are Burkina Faso, Burundi, Mali and Mauritania.

	2019 Continent Scorecard for implementing Malabo Declaration
--	--------------------------------------------------------------

						Africa			
Malabo Commitments Areas (T)					Commitments Categories (C)				
No.	ltem	T-score out of 10	Minimum for 2019	T-Progress	No.	Item	C-score out of 10	Minimum for 2019	C-Progress
	Commitment to CAADP Process	7.29	<u>10.00</u>	Not on track	PC 1.1	Country CAADP Process	7.14	<u>10.00</u>	Not on track
1					PC 1.2	CAADP based Cooperation, Partnership & Alliance	7.96	<u>10.00</u>	Not on track
					PC 1.3	CAADP based Policy & Institutional Review/ Setting/ Support	6.76	<u>10.00</u>	Not on track
	Investment Finance in Agriculture	3.46	<u>10.00</u>	Not on track	PC 2.1	Public Expenditures to Agriculture	4.87	<u>10.00</u>	Not on track
2					PC 2.2	Domestic Private Sector Investment in Agriculture	-	4	0.0
-					PC 2.3	Foreign Private Sector Investment in Agriculture		- 44	0.0
					PC 2.4	Access to finance	2.06	<u>10.00</u>	Not on track
	Ending Hunger	2.20	<u>5.04</u>	Not on track	PC 3.1	Access to Agriculture inputs and technologies	3.33	<u>8.25</u>	Not on track
					PC 3.2	Agricultural Productivity	1.41	<u>3.00</u>	Not on track
3					PC 3.3	Post-Harvest Loss	1.22	<u>3.00</u>	Not on track
					PC 3.4	Social Protection	3.16	<u>10.00</u>	Not on track
					PC 3.5	Food security and Nutrition	1.48	<u>3.00</u>	Not on track
					PC 3.6	Food Safety	2.63	<u>3.00</u>	Not on track
	Eradicating Poverty through Agriculture	1.81	<u>3.94</u>	Not on track	PC 4.1	Agricultural GDP and Poverty Reduction	0.90	<u>4.75</u>	Not on track
4					PC 4.2	Inclusive PPPs for commodity value chains	2.29	<u>3.00</u>	Not on track
					PC 4.3	Youth job in agriculture	2.51	<u>3.00</u>	Not on track
					PC 4.4	Women participation in Agri-business	1.53	<u>5.00</u>	Not on track
5	Intra-African Trade in Agriculture Commodities and services	2.87	<u>3.00</u>	Not on track	PC 5.1	Intra-African Trade in agriculture commodities and services	1.39	<u>3.00</u>	Not on track
					PC 5.2	Intra-African Trade Policies and institutional conditions	4.35	<u>3.00</u>	On track
6	Resilience to Climate Variability	4.59	<u>7.00</u>	Not on track	PC 6.1	Resilience to climate related risks	3.31	<u>4.00</u>	Not on track
					PC 6.2	Investment in resilience building	5.87	<u>10.00</u>	Not on track
	Mutual Accountability for Actions and Results	5.98	<u>7.67</u>	Not on track	PC 7.1	Country capacity for evidence based planning, impl. and M&E	3.20	<u>3.00</u>	On track
7					PC 7.2	Peer Review and Mutual Accountability	6.60	<u>10.00</u>	Not on track
					PC 7.3	Biennial Agriculture Review Process	8.14	<u>10.00</u>	Not on track
Overall Continent Score 4.(3	Overall Progress Not on track			
		The 2019 E	Benchmark is	6.6		which is the minimum overall SCORE for the contine	ent to be on tra	ack in 2019.	